

Commercial Hardware

CANADA PRICE LIST 68CH

EFFECTIVE: JANUARY 1, 2021

dormakaba 🚧

i

Table of Contents

General Information	
Terms & Conditions	4-5
Warranty	6
STANLEY Masterkey Code and	
Master Key Service Policy	7-8
Return Authorizations	107-108
Quoting & Ordering	106
Cylinders Keys & Keying	
	0
Keying Options	9
Key Blanks	10
Cut Keys	11
Uncombinated SFIC Cores & Key Blank	
Cylinder Options	13
Cylinder Parts	14-15
Cylindrical Locksets - Grade 1	
OCL100 Series	
QCLIVU JEIIES	16-21
	16-21
Cylindrical Locksets - Grade 2	
	16-21 22-26
Cylindrical Locksets - Grade 2	
Cylindrical Locksets - Grade 2 QCL200 Series	
Cylindrical Locksets - Grade 2 QCL200 Series Interconnected Levers QCI200 Series	22-26
Cylindrical Locksets - Grade 2 QCL200 Series Interconnected Levers QCI200 Series Tubular Locksets	22-26
Cylindrical Locksets - Grade 2 QCL200 Series Interconnected Levers QCI200 Series	22-26
Cylindrical Locksets - Grade 2 QCL200 Series Interconnected Levers QCI200 Series Tubular Locksets	22-26
Cylindrical Locksets - Grade 2 QCL200 Series Interconnected Levers QCI200 Series Tubular Locksets QTL200 Series	22-26
Cylindrical Locksets - Grade 2 QCL200 Series Interconnected Levers QCI200 Series Tubular Locksets QTL200 Series Auxiliary Deadbolts - Grade 1	22-26 27-32 33-37

Auxiliary Deadbolts - Grade 2 QDB200 Series	43-49
Exit Devices & Trims - Heavy Duty QED100 Series QRM100 Series QET100 Series	50-52, 55-58 59-60 61-62, 65
Exit Devices & Trims - Narrow Stile QED200 Series QET200 Series	53-58 63-65
Exit Devices & Trims - Standard Du QED300 Series QRM300 Series QET300 Series QRT300 Series	ty 66-71 72-73 74-76 77-79
Door Closers - Extra Heavy Duty QDC100 Series	80-83
Door Closers - Heavy Duty QDC200 Series	84-86
Door Closers - Standard Duty QDC300 Series	87-89
Index Weights & Measurements	90-93

i

Terms and Conditions of Sale

The terms and conditions contained herein shall govern the sale of all products located in the price catalog and/or offered for sale by dormakaba Canada Inc. ("dormakaba Canada"), except for those products as set forth under separate Value Added Reseller Agreements. The acceptance of any order is expressly made conditional upon your assent to these Terms and Conditions of Sale.

PRICES: dormakaba Canada reserves the right, in its sole discretion, to change or amend its price list (including, but not limited to, adding or removing Products from the price list), and standard terms and conditions of sale as contained in its catalogs, price list or published sales policies, without incurring any liability whatsoever to its Customer or others. All orders will be filled at the List Price in effect at the time of order placement. All prices are subject to change without notice and are not guaranteed.

TAXES: List prices do not include federal, provincial or local taxes.

ORDERS: No order for Products shall be deemed to have been accepted by dormakaba Canada until written notice of its acceptance is received by the Customer from dormakaba Canada via an order acknowledgement. dormakaba Canada reserves the right, in its sole discretion, to decline to accept any order. Purchase Orders will bind dormakaba Canada only to the extent accepted by dormakaba Canada's written confirmation or delivery. dormakaba Canada will attempt to fill orders in the order in which they are received, subject to prior orders. However, dormakaba Canada reserves the right to allocate orders or fill an order or orders ahead of prior orders, if, in its judgment, the facts warrant such a change.

Any additional provisions in a Purchase Order, including any pre-printed terms, shall be void and not binding on dormakaba Canada, unless expressly accepted by dormakaba Canada. For greater certainty, the acceptance by dormakaba Canada of a Purchase Order shall not be deemed acceptance of the additional terms of such Purchase Order.

dormakaba Canada will accept orders via, email and fax. dormakaba Canada will send out an order acknowledgement for all orders received via email and fax.

Note: Receipt or possession of this price catalog does not grant approval to quote or purchase products. Please contact your dormakaba Canada Sales Representative for further details.

KEYING SYSTEM ORDERS: All orders of keying systems specifying delayed fulfillment must be fulfilled within twelve (12) months of the order date. Said request for fulfillment must include complete keying instructions for the order to be acknowledged with an estimated delivery date. Failure to properly request fulfillment of the order within twelve (12) months of the order date will make the order void and nonrefundable.

SPECIAL ORDERS: Any modification to a standard product configuration is considered a special order. No credits will be issued for returned special orders unless authorized by dormakaba Canada Customer Service.

INCOMPLETE ORDERS: An incomplete order is one that is not fully specified according to the appropriate nomenclature required for that product. Any incomplete order will not be entered and will be referred to the appropriate dormakaba Canada Sales Representative for resolution.

SAMPLES: Please contact your local dormakaba Canada Sales Representative for sample requests.

MINIMUM CHARGE: The expense of handling an order necessitates a minimum charge of \$50.00 net per invoice.

CREDIT LIMITS: dormakaba Canada's policy is to extend Net 30-day terms/ open account combined with a credit line based on financial capacity. For all accounts dormakaba Canada requires a Credit Application and Sales Tax Exempt Certificate (if applicable). dormakaba Canada evaluates traditional sources of credit information: D&B, trade and bank references, financial information, and business plans. The supply of credit herein shall be at the discretion of dormakaba Canada. dormakaba Canada performs periotic reviews of credit lines and terms of payment and may request updated financial information.

dormakaba Canada reserves the right to withhold delivery of Product if Customer does not meet dormakaba Canada's credit requirements for the amount of Product ordered, or the amount of Product which remains unpaid (whether or not overdue) exceeds the limit established by dormakaba Canada for Customer. Customer shall provide, at dormakaba Canada's request, an acceptable letter of credit or guarantee or security in a form and amount determined by dormakaba Canada.

If Customer shall become overdue on its account or otherwise defaults in any payment to dormakaba Canada or if its financial condition shall at any time appear inadequate to warranty further shipment on an open account basis, dormakaba Canada shall have the right, without liability, to refuse to accept any or all orders, to cancel any and all orders, to delay shipments, or to require advance payment before accepting or shipping any orders. All orders and all shipments are subject to approval by the dormakaba Canada Credit Department.

PAYMENT TERMS: dormakaba Canada standard payment, net 30 days from date of invoice.

dormakaba Canada shall be entitled to charge and Customer shall pay interest on overdue invoices at the rate of two percent (2%) per month calculated from the date of the invoice to the date of payment, including any attorney fees incurred by dormakaba Canada resulting from the collection of such overdue payment. Customer shall pay all sums owing to dormakaba Canada without any deduction or abatement and Customer shall have no right of set-off.

In the event that Customer disputes any portion of the payment due, Customer shall be obligated to pay the balance which is not the subject of dispute

Without limiting any other rights it may have under these terms of sale and applicable law, all of dormakaba Canada's obligations under this Agreement, including obligations of supply, or any Purchase Order, can be suspended or cancelled should Customer be delinquent in making payment for previously shipped Products.

INTERNATIONAL SALES:

International Resellers located outside of the United States of America who place orders are subject to and must pay by (1) Cash in Advance, (2) Confirmed Irrevocable Letter of Credit, (3) Standby Letter of Credit.

All international shipments shall be FCA (Incoterms 2010) from dormakaba Canada's facility in Indianapolis, Indiana USA and/or dormakab's facility in Canada. dormakaba Canada shall be deemed to have delivered all Products and related goods when such are put in the custody of a carrier at dormakaba Canada's plant or warehouse above, at which time all title and risk of loss or damage shall pass to Customer.

SHIPPING/FREIGHT:

All Products shall be shipped FOB Origin domestic or FCA International (INCOTERMS 2010) from dormakaba Canada's facility in Indianapolis, Indiana USA and/or dormakab's facility in Canada. dormakaba Canada shall be deemed to have delivered all Products and related goods when such are put in the custody of a carrier at dormakaba Canada's plant or warehouse above, at which time all title, risk of loss or damage shall pass to Customer. All shipments will be made in accordance with the preferred routing, carrier assignments, and operational guidelines of dormakaba Canada. Customer shall bear all costs of freight, insurance and associated costs and shall make all arrangements for same.

Single or combined shipments including dormakaba Canada lock sets, exit devices, hinges and door closers will be considered for free freight with orders at or above \$2,500 net (product combination must be on same purchase order). Orders less than \$2,500 will be shipped freight prepaid with shipping cost added to the invoice, including a nominal freight charge to be determined by dormakaba Canada at time of shipping.

Terms and Conditions of Sale

These freight terms apply only to a single destination within Canada.

Should a shipment qualify for one of dormakaba Canada's free freight programs, the Products shall be shipped FOB Origin domestic (with exception to prepaid freight) or FCA International (INCOTERMS 2010) (with exception to prepaid freight) from dormakaba Canada's facility in Indianapolis, Indiana USA and/or dormakab's facility in Canada

DELIVERY: Orders shall be acknowledged and given a scheduled delivery date based on estimated manufacturing lead times. Manufacturing lead time will begin once all information is received to process an order. Delivery dates given by dormakaba Canada as part of order acknowledgment for accepted orders for Products or related goods will be honored by dormakaba Canada on a best effort basis. Shipping dates shown on order acknowledgments are based upon dormakaba Canada's estimate and cannot be guaranteed. dormakaba Canada will not be liable for any loss or damage resulting from delay in filling orders, including any direct or consequential loss or damage. dormakaba Canada reserves the right to make partial shipments unless the order specifies otherwise.

CHANGES/CANCELLATIONS: After orders are entered for manufacturing, changes or cancellations cannot be accepted without dormakaba Canada written permission, and may be subject to a change or cancellation charge equivalent to 30% of the purchase price.

Orders for special and/or custom designed goods not immediately saleable to another customer are not changeable, cancelable, or returnable.

RETURNED GOODS: dormakaba Canada Customer Service MUST authorize all returns. All goods must be returned in original packaging and be in resalable condition except for warranty returns. Use fax number 888-267-5141 for returned goods authorization only. Only goods with an invoice date of less than one (1) year will be considered for a Return Goods Authorization (RGA). All material returned to dormakaba Canada, regardless of the reason, must have a correct RGA number applied to the outside of the shipping carton. A restocking charge of 30% of the purchase price will be applied to the Customer's account except for warranty returns. Transportation charges of returned goods must be prepaid by Customer. All goods must be returned within sixty (60) calendar days of RGA issue date. All goods must be returned in original packaging and be in resalable condition except for warranty returns. Product not returned in salable condition or after sixty (60) days of the RGA issue date is subject to disposal by dormakaba Canada with no credit issued.

dormakaba Canada cannot authorize the return of discontinued product. Under no circumstances will special order items be accepted for return, unless covered by warranty.

EXPORT REGULATIONS: Customer agrees to conform to, and abide by, the export laws and regulations of the US, including, but not limited to, the Export Administration Act of 1979 as amended and its implementing regulations. Diversion contrary to US laws and regulations is prohibited.

MASTERKEYING: Best Masterkey Code and Masterkey Service Policy can be found at www.bestaccess.com.

LIMITATION OF LIABILITY: EXCEPT AS OTHERWISE REQUIRED BY APPLICABLE LAW, dormakaba Canada SHALL HAVE NO LIABILITY FOR ANY CONSEQUENTIAL, SPECIAL, INCIDENTAL, INDIRECT, EXEMPLARY, LIQUIDATED OR PUNITIVE DAMAGES, INCLUDING, WITHOUT LIMITATION, LOST PROFITS, COSTS OF DELAY, ANY FAILURE OF DELIVERY, OR BUSINESS INTERRUPTION, REGARDLESS OF WHETHER THE CLAIM GIVING RISE TO SUCH DAMAGES IS BASED UPON BREACH OF WARRANTY, BREACH OF CONTRACT, TORT (INCLUDING NEGLIGENCE OR STRICT LIABILITY), PRODUCT LIABILITY, OR OTHERWISE, EVEN IF dormakaba Canada HAS BEEN ADVISED OF THE POSSIBILITY THEREOF. TO THE MAXIMUM EXTENT PERMITTED BY APPLICABLE LAW, IN NO EVENT WILL dormakaba Canada'S TOTAL AGGREGATE LIABILITY TO CUSTOMER, UNDER ANY LEGAL THEORY, WHETHER IN CONTRACT, TORT (INCLUDING NEGLIGENCE OR STRICT LIABILITY), PRODUCT LIABILITY, INFRINGEMENT OF OR DAMAGE TO ANY PATENT, COPYRIGHT, TRADEMARK, OR OTHER INTELLECTUAL PROPERTY RIGHTS OF ANY PERSON OR ENTITY, OR OTHERWISE IN RELATION TO THE SALE OF dormakaba Canada PRODUCTS TO CUSTOMER, EXCEED THE AGGREGATE OF THE AMOUNT PAID OR PAYABLE TO dormakaba Canada BY CUSTOMER FOR THE ORDER GIVING RISE TO THE ALLEGED LIABILITY.

LIMITED WARRANTY: The terms and conditions outlined above are subject to dormabaka Canada's Limited Warranty, which is included in the Price Catalog and is incorporated herein by reference. Upon return of a defective product, dormakaba Canada shall either repair or replace the product, in its sole discretion, in accordance with our standard warranty

EXCEPT AS SET FORTH HEREIN, dormakaba Canada MAKES NO WARRANTIES, EXPRESSED OR IMPLIED, AND BUYER ACKNOWLEDGES THAT NO REPRESENTATIONS, WARRANTIES, PROMISES OR STATEMENTS HAVE BEEN MADE BY dormakaba Canada, WITH RESPECT TO THIS PRODUCT, OR ANY PART OR PORTION THEREOF. IN ADDITION, dormakaba Canada MAKES NO WARRANTY OF MERCHANTABILITY OR FITNESS FOR A PARTICULAR PURPOSE OF THIS PRODUCT OR ANY PART OR PORTION THEREOF, FOR ANY PURPOSE, NOR ANY WARRANTY WHICH EXTENDS BEYOND THE DESCRIPTION ON THE FACE HEREOF. dormakaba Canada SHALL NOT, IN ANY EVENT, BE LIABLE FOR ANY CONSEQUENTIAL OR INCIDENTAL DAMAGES SUFFERED BY BUYER OR ANYONE CLAIMING BY, THROUGH OR UNDER BUYER, AS A RESULT OF THE CONDITION OF THIS PRODUCT, OR ANY PART OR PORTION THEREOF, AND THERE ARE NO ORAL OR WRITTEN UNDERTAKINGS OR AGREEMENTS OF ANY TYPE PROVIDED BY dormakaba Canada EXCEPT AS EXPRESSLY SET FORTH HEREIN. SOME STATES DO NOT ALLOW LIMITATIONS ON HOW LONG AN IMPLIED WARRANTY LASTS OR PROHIBIT THE EXCLUSION OR LIMITATION OF INCIDENTAL OR CONSEQUENTIAL DAMAGES, SO THE ABOVE LIMITATION AND EXCLUSIONS MAY NOT APPLY IN YOUR STATE.

GOVERNING LAW: These Terms and Conditions of Sale and any subsequent sales agreements between dormakaba Canada and Customer shall be construed in accordance with the laws of the Province in which the customer is located (and the applicable laws of Canada therein) or where the customer is performing a majority of its sales (without regard to its conflicts of law principles that would require the application of any other law) as to all matters. Including but not limited to matters of jurisdiction, validity, construction, effect and performance.

STANLEY Security

Commercial Hardware

WARRANTY

What is Covered: dormakaba Canada Inc. ("dormakaba Canada") warrants that the Products manufactured by dormakaba Canada, identified below, and sold under its trade name "STANLEY COMMERCIAL HARDWARE" are free of defects in materials and workmanship as outlined below. The sole and exclusive liability of dormakaba Canada under this warranty is limited to the repair or replacement of any Product or component part covered by the warranty at the sole discretion of dormakaba Canada.

Who is Covered: This warranty is extended only to dormakaba Canada's distributors of products and the end user who purchases products for purposes other than resale (collectively, "Purchaser").

Hardware Warranty Period:

QCL Cylindrical Lock, QTL Tubular Lock, QCI Inter connected Lock, QDB Auxiliary Deadbolt, QDC Door Closers, QED Exit Devices, QET/QRT Exit Trim, QGI Inter connected Lock, QGT Tubular Lock, QGD Deadbolt and QRM Mullions shall have the following warranty periods:

- Mechanical products warranty term shall be limited lifetime for a period of the useful life of the building in which the products are originally installed.
- Electrical products shall be warranted for one (1) year from the date of sale.

6CS and 7CS products shall have the following warranty period:

• Three (3) years from the date of sale.

Finishes shall be warranted for three (3) years from the date of sale excluding US10B/613 "Oil Rubbed Bronze" finish.

Warranty Claims: Any Products believed to be defective as covered by this warranty may not be returned without prior written Returned Materials Authorization (RMA) from dormakaba Canada Product Support (877) 780-2378 covering specific items and quantities within thirty (30) days from the discovery of the alleged defect(s). dormakaba Canada will inform the purchaser where to ship said Product(s), shipping charges prepaid by you, for examination. In the event such examination reveals a defect covered by this warranty; dormakaba Canada will, at its sole option, repair or replace the Product, and return it or its replacement to the purchaser, with charges only for shipping.

Exclusions: This warranty specifically excludes, and dormakaba Canada shall not be held responsible for the following:

a) COSTS ASSOCIATED WITH INSTALLING, REMOVING OR REINSTALLATION OF THE PRODUCT.

- b) Damage caused by Product malfunction or failure attributable to acts of God.
- c) Improper use or installation.
- d) Poor or no maintenance.
- e) Work performed by someone other than an Authorized dormakaba Canada technician.
- f) Failure to follow dormakaba Canada's operating instructions or environmental specifications.
- g) Incorrect application, modification, vandalism, erosion or corrosion, shipping and/or handling, improper storage, accident, misuse, abuse or any other cause not within the control of dormakaba Canada.
- h) This warranty is void if any modification is made to the warranty product, regardless of whether the modification causes or contributes to the alleged defect. All modifications are made at the risk and expense of the party making the modifications.

i) dormakaba Canada shall not be liable for any repairs, replacements, or adjustments to the product or any costs of labor performed by the Purchaser or others without dormakaba Canada's prior written approval.

j) dormakaba Canada provides no warranty or guarantee that its cores and/or cylinders will function properly or be mechanically compatible with products not manufactured by dormakaba Canada.

k) Scratches, abrasion, deterioration due to the use of paints, solvents and other chemicals.

I) The US10B/613 finish is considered to be a living finish that will change over time with use and age and is expressly excluded from this warranty. The finish changes that occur are indicative of normal wear and tear and reflect the essence of a living finish. The finish changes are not considered manufacturing defects and are not covered by this warranty.

Third Party Warranty: Except as otherwise provided above, dormakaba Canada makes no warranty, express or implied, with regard to third party hardware or software and expressly disclaims the implied warranties or conditions of merchantability or merchantable quality, fitness for a particular purpose, title, infringement and those arising by statute or otherwise in law. Customer's sole recourse for warranty claims is with the manufacturer of the Product. However, dormakaba Canada agrees to pass through any third-party warranty that dormakaba Canada receives from the manufacturer of the Products to Purchaser. The extent of any third-party warranty details, terms and conditions, remedies and procedures may be expressly stated on, or packaged with, or otherwise accompanying the Products.

LIMITATION OF WARRANTIES: THIS WARRANTY IS GIVEN EXPRESSLY AND IN PLACE OF ALL OTHER WARRANTIES, EXPRESS OR IMPLIED, INCLUDING ANY IMPLIED WARRANTIES OF MERCHANTABILITY OR FITNESS FOR PARTICULAR PURPOSE. THERE ARE NO UNDERSTANDINGS, AGREEMENTS, REPRESENTATIONS, OR WARRANTIES NOT SPECIFIED HEREIN.

dormakaba Canada SHALL NOT, IN ANY EVENT, BE LIABLE FOR ANY CONSEQUENTIAL, INCIDENTAL, INDIRECT, SPECIAL OR PUNITIVE DAMAGES SUFFERED BY PURCHASER OR ANYONE CLAIMING BY, THROUGH OR UNDER PURCHASER, AS A RESULT OF THE CONDITION OF THIS PRODUCT, OR ANY PART OR PORTION THEREOF.

SOME STATES DO NOT ALLOW LIMITATIONS ON HOW LONG AN IMPLIED WARRANTY LASTS OR PROHIBIT THE EXCLUSION OR LIMITATION OF INCIDENTAL OR CONSEQUENTIAL DAMAGES, SO THE ABOVE LIMITATION AND EXCLUSIONS MAY NOT APPLY IN YOUR STATE.

THIS WARRANTY IS GOVERNED BY THE LAW OF THE STATE OF INDIANA WITHOUT REGARD TO ITS CONFLICTS OF LAW PRINCIPLES. dormakaba Canada AND PURCHASER AGREE THAT THE UNITED NATIONS CONVENTION ON CONTRACTS FOR THE INTERNATIONAL SALE OF GOODS SHALL NOT APPLY TO SALE OF THE PRODUCTS COVERED BY THIS WARRANTY.

BEST MASTERKEY CODE AND MASTERKEY SERVICE POLICY

I. DISTRIBUTOR MASTERKEY SERVICES

All dormakaba Canada Inc. ("dormakaba Canada") Authorized Distributors, Aftermarket Wholesalers, and Locksmiths ("Authorized Distributors") can create, modify or extend masterkey codes for the benefit of their end user customers ('End Users") for Best non-patented masterkey systems; provided, however, the services must be performed in line with industry standards. With the express written permission of dormakaba Canada, select Authorized Distributors can create, modify or extend masterkey codes for the benefit of End Users for a Best Patented Masterkey System (pursuant to the terms and conditions of Section C below). Authorized Distributor's failure to comply with the terms of this policy could result in dormakaba Canada's termination of its Distributor Agreement as well as dormakaba Canada's pursuit of any remedies available at law.

A. END USER INFORMATION AND CODE RELEASE:

All masterkey codes (both patented and non-patented) previously generated by dormakaba Canada are available for distribution to End Users (and/or their designated Authorized Distributor, if applicable) via the End User Web Portal at http:// masterkeycodeportal.bestaccess.com/Login.aspx. For a hard copy of the End User Information and Code Release Form, please contact your dormakaba Canada End User Consultant. End user codes will be distributed solely to those Authorized Distributors (a) identified by the End User on a fully executed End User Information and Code Release Form received by Best, and (b) for the release of Best Patented Masterkey Codes, the Authorized Distributor is authorized by dormakaba Canada to receive and process Best Patented Masterkey Codes (as more fully described in Section C below.) No exceptions will be made to this policy.

B. BEST NON-PATENTED MASTERKEY SYSTEM

As of September 4, 2012, dormakaba Canada no longer requires a Security Authorization Form to be signed by the End User prior to dormakaba Canada and/or its Authorized Distributor accepting core and key orders for non-patented keying systems. All valid End User communications for orders related to non-patented keying systems will be fulfilled at the End User's liability.

C. BEST PATENTED MASTERKEY SYSTEM

The Best Patented Masterkey System provides a higher level of protection against unauthorized key duplication and crossovers and, in order to maintain the quality of a Best Patented Masterkey System, the following terms and conditions of this policy shall apply to any and all Authorized Distributors with access to Best Patented Masterkey Systems. For the purpose of this policy, "Best Patented Product" shall mean the Best Cormax (including cores and keys), as well as any and all future product dormakaba Canada designates as patented product for the purpose of this policy. "Best Patented Masterkey Systems" and "Best Patented Masterkey Codes" shall mean the respective masterkey system or codes of any Best Patented Masterkey Product.

Sale of Best Patented Product: As further described in this Section C, only those Authorized Distributors meeting certain necessary qualifications and standards shall be selected by dormakaba Canada to sell Best Patented Product. Selection shall be at the sole discretion of dormakaba Canada and shall be evidenced in writing via the Distributor Agreement or its select addendums.

Best Patented Patented Security Authorization Form: It is a responsibility of the Authorized Distributor to ensure that Best Patented Product does not end up in the possession of unauthorized individuals or entities. The Authorized Distributor must ensure that the End User completes a Best Patented Masterkey System Security Authorization Form (the "Security Authorization Form") as outlined in this Section C. The Security Authorization Form designates those individuals within the End User's organization that are authorized to place orders with the Authorized Distributor for Best Patented Product. The Security Authorization Form must be completed and signed by the End User.

It is the Authorized Distributor's full responsibility to validate the End User's signature as identified on the Security Authorization Form prior to accepting any orders for Best Patented Product.

In certain circumstances the Authorized Distributor selling the Best Patented Product will not contract directly with the End User. In these circumstances, the Authorized Distributor is required to work with its reseller to ultimately ensure that the End User submits a signed Security Authorization Form to dormakaba Canada.

Best shall have the right to audit all Security Authorization Forms maintained by the Authorized Distributors for completeness, accuracy and compliance with this Policy.

Sale of Combinated Best Patented Product through Distributor: dormakaba Canada may authorize select Authorized Distributors to purchase and resell to an End User Best Patented Product that has been combinated by dormakaba Canada Personnel. In this instance, a Security Authorization Form must be completed and signed by the End User and provided by the Authorized Distributor to dormakaba Canada with each Best Patented Product order.

Stocking of Best Patented Product: dormakaba Canada may authorize select Authorized Distributors to purchase and stock Best Patented Product and have access to Best Patented Masterkey Codes by entering into a Best Patented Masterkey System Distributor Agreement Addendum (the "Authorized Stocking Distributor") As a condition to the Authorized Stocking Distributor's continued access to Best Patented Masterkey Codes, it must comply at all times with the Best Patented Key Systems Security Procedure. In addition, it is the responsibility of the Authorized Stocking Distributor to ensure that they have a completed Security Authorization Form on file for each End User that places an order with the Authorized Stocking Distributor for Best Patented product and that the Authorized Stocking Distributor authenticates the signature of each Best Patented Product order utilizing the Security Authorization Form.

BEST MASTERKEY CODE AND MASTERKEY SERVICE POLICY (continued)

Best Patented Masterkey Code Generation: To assist in reducing the possibility of duplication within a keying system and ensure security, all Best Patented Masterkey Codes must be created, modified and/or extended by Best's masterkey personnel and/or an Authorized Stocking Distributor. The unauthorized duplication or release of Best Patented Masterkey Codes to nonauthorized people or organizations, including, but not limited to, unauthorized distributors, wholesalers, private locksmiths, other lock manufacturers, architects, or contractors, is a violation of this policy as well as the infringement of patent rights and other intellectual property rights of dormakaba Canada. In addition to any other recourse available under law, the unauthorized release of Best Patented Masterkey Codes by any Authorized Stocking Distributor shall result in immediate termination.

Best Patented Masterkey System Exclusive Keyways: Upon request from an End User to release Best Patented Masterkey Codes previously generated by dormakaba Canada that are on an exclusive keyway, dormakaba Canada will send a notification to the End User reminding them that their patented codes are on an exclusive keyway. dormakaba Canada will provide a copy of this notice to the Authorized Stocking Distributor. To assist in reducing the possibility of duplication within an End User exclusive keying system and ensure security, all exclusive Best Patented Masterkey Codes must be created, modified and/or extended and recorded in dormakaba Canada's BESTCode masterkey code management tool.

To assist in reducing the possibility of duplication within an End User exclusive keying system and ensure security, all exclusive Stanley Patented Masterkey Codes must be created, modified and/ or extended and recorded in Stanley's BESTCode masterkey code management tool.

Should dormakaba Canada approve an Authorized Stocking Distributor to establish a Best Patented Masterkey System on an exclusive keyway, the Authorized Stocking Distributor shall be required to sign a Best Patented Masterkey System Exclusive Keyway Addendum. To assist in reducing the possibility of duplication within a Distributor exclusive keying system and ensure security, all exclusive Best Patented Masterkey Codes must be created, modified and/or extended and recorded in dormakaba Canada's BESTCode masterkey code management tool.

Copies of Best Patented Masterkey Codes: dormakaba Canada shall have a right to a copy of all Best Patented Masterkey Codes that have been originated, modified, extended or otherwise maintained by the Authorized Stocking Distributor in the dormakaba Canada BESTCode system in order for dormakaba Canada to be able to provide continued support either directly, or indirectly, to the End User.

II. BEST MASTERKEY SERVICES

A. BEST MASTERKEY SERVICES PROVIDED TO DISTRIBUTOR:

dormakaba Canada, upon request and at its sole discretion, may provide select masterkey services to an Authorized Distributor for both non-patented masterkey systems and Best Patented Masterkey Systems. In order for an Authorized Distributor to place an order for the extension of, or modification to, a masterkey system previously created or maintained by dormakaba Canada, the End User must have selected that Authorized Distributor as its authorized designee in the End User Information & Code Release Form received by dormakaba Canada. Complete keying instructions must be given before a Best order can be properly acknowledged with an estimated delivery date. dormakaba Canada reserves the right to charge for the service of a customized masterkey security solution with the purchase of a Best product. A masterkey service charge will be assessed for each order for cylinders or cores for use in non-Best manufactured locks for which Best has an equivalent product. Best Patented Masterkey System products shall not be provided without the associated masterkey services being provided by dormakaba Canada. All Masterkey Services provided by dormakaba Canada shall be subject to the terms and conditions of the Best Masterkey Service Order Acknowledgment which shall be provided upon acceptance of the order for Masterkey Services.

B. BEST BESTCODE:

dormakaba Canada may, in its sole discretion, make available its BESTCode masterkey code management tool to select Authorized Distributors that meet certain training and certification requirements. If offered, BESTCode will be made available for an annual subscription fee as outlined in the Best pricing catalog. All codes made available to Authorized Distributors in the BESTCode system shall be subject to the BESTCode User License Agreement and will be provided in accordance with this Policy. The BESTCode masterkey code management tool is not available for use with Stanley Commercial Hardware products.

III. FORMS

For a copy of the following forms please contact the dormakaba Canada End User Consultant.

- End User Information and Code Release Agreement
- Best Patented Masterkey System Distributor Agreement Addendum (Exhibit B)
- Best Patented Masterkey System Security Authorization Form
- Best Patented Key Systems Security Procedure
- Best Patented Masterkey System Exclusive Keyway Addendum
- Best Patented Masterkey System End User Specific Distributor Agreement Addendum (Exhibit D)

dormakaba Canada reserves the right to change, modify or update this Policy at any time, in its sole discretion.

Keying Guide | Keying Options | Key Stamping

KEYING OPTIONS

Order	Description	Qty	List Price
KD	Keyed Different	1	NC
KA	Keyed Alike	1	NC
МК	Master Keyed (One Level Only)	1	8.80
СК	Construction Keyed (AKA as Protecto Keying)	1	8.80
СМК	Construction & Master Keyed	1	14.00
MAIS	Maison Keyed / Cross Keyed	1	17.00
GMK	Grand Master Keyed	1	17.00
GGMK	Great Grand Master Keyed	1	17.00

KEY STAMPING OPTIONS

Order	Description	Qty	List Price
VCK0	No bitting or keyset stamping on keys	1	NC
VCK1	Visual Key Stamping (Keys Only)	1	NC
VCK2	Special Key Stamping (Other than standard symbols)	1	5.50
VCK3	Visual Key Control (Cylinder Face Only - Levers and Deadbolts)	1	5.50
VCK4	Visual Key Control (Keys & Cylinder Face)	1	8.80
DND	Keys stamped with "Do Not Duplicate"	1	NC
CKC2	Concealed Key Control (Cylinders & VKC Keys)	1	8.80
СКСЗ	Concealed Key Control (Cylinders Only)	1	8.80

- Maximum Characters: Keys - 6

Cylinder Face - 4 CKC Cylinders - 6

Keying Guide | Key Blanks

KEY BLANKS (SOLD IN QUANTITIES OF 50)

Description	Each	Service Part #	List Price
6-PIN KEY BLANKS			
Kwikset KW 6-Pin Blank (STANLEY Bow, Embossed One Side)	1	6AQ1KW16	4.40
Weiser WE 6-Pin Blank (STANLEY Bow, Embossed One Side)	1	6AQ1WE16	4.40
Schlage SC 6-Pin Blank (STANLEY Bow, Embossed One Side)	1	6AQ1SC16	4.40
Sargent LA 6-Pin Blank (Ilco Standard Bow)	1	6AQ1LA16	4.40
Yale GA 6-Pin Blank (Ilco Standard Bow)	1	6AQ1GA16	4.40
STANLEY BF 6-Pin Blank (Ilco Bow, Do Not Duplicate)	1	6AQ1BF16DND	4.40
Kwikset KW 6-Pin Blank (STANLEY Bow, Embossed One Side, Do Not Duplicate)	1	6AQ1KW16DND	4.40
Weiser WE 6-Pin Blank (STANLEY Bow, Embossed One Side, Do Not Duplicate)	1	6AQ1WE16DND	4.40
Schlage SC 6-Pin Blank (STANLEY Bow, Embossed One Side, Do Not Duplicate)	1	6AQ1SC16DND	4.40
5-PIN KEY BLANKS			
Kwikset KW 5-Pin Blank (STANLEY Bow, Embossed One Side)	1	6AQ1KW15	4.40
Kwikset KW 5-Pin Blank for QDB288 Control Cylinder	1	6AQ2KW15	4.40
Weiser WE 5-Pin Blank (STANLEY Bow, Embossed One Side)	1	6AQ1WE15	4.40
Schlage SC 5-Pin Blank (STANLEY Bow, Embossed One Side)	1	6AQ1SC15	4.40
Kwikset KW 5-Pin Blank (STANLEY Bow, Embossed One Side, Do Not Duplicate)	1	6AQ1KW15DND	4.40
Weiser WE 5-Pin Blank (STANLEY Bow, Embossed One Side, Do Not Duplicate)	1	6AQ1WE15DND	4.40
Schlage SC 5-Pin Blank (STANLEY Bow, Embossed One Side, Do Not Duplicate)	1	6AQ1SC15DND	4.40

* Key blanks sold in quantities of 50.

Keying Guide | Cut Keys

CUT KEYS

Description	Qty	Part #	List Price
6-PIN CUT KEYS			
STANLEY BF 6-Pin Cut Key (STANLEY Bow, Embossed One Side)	1	6AQ1BF26	5.20
STANLEY BF 6-Pin Cut Key (STANLEY Bow, Embossed One Side, Master Key)	1	6AQ3BF26	5.20
Kwikset KW 6-Pin Cut Key (STANLEY Bow, Embossed One Side)	1	6AQ1KW26	5.20
Kwikset KW 6-Pin Cut Key (STANLEY Bow, Embossed One Side, Master Key)	1	6AQ3KW26	5.20
Weiser WE 6-Pin Cut Key (STANLEY Bow, Embossed One Side)	1	6AQ1WE26	5.20
Weiser WE 6-Pin Cut Key (STANLEY Bow, Embossed One Side, Master Key)	1	6AQ3WE26	5.20
Schlage SC 6-Pin Cut Key (STANLEY Bow, Embossed One Side)	1	6AQ1SC26	5.20
Schlage SC 6-Pin Cut Key (STANLEY Bow, Embossed One Side, Master Key)	1	6AQ3SC26	5.20
Sargent LA 6-Pin Cut Key (Ilco Standard Bow)	1	6AQ1LA26	5.20
Sargent LA 6-Pin Cut Key (Ilco Standard Bow, Master Key)	1	6AQ3LA26	5.20
Yale GA 6-Pin Cut Key (Ilco Standard Bow)	1	6AQ1GA26	5.20
Yale GA 6-Pin Cut Key (Ilco Standard Bow, Master Key)	1	6AQ3GA26	5.20
STANLEY BF 6-Pin Cut Key (STANLEY Bow, Embossed One Side, Do Not Duplicate)	1	6AQ1BF26DND	5.20
Kwikset KW 6-Pin Cut Key (STANLEY Bow, Embossed One Side, Do Not Duplicate)	1	6AQ1KW26DND	5.20
Weiser WE 6-Pin Cut Key (STANLEY Bow, Embossed One Side, Do Not Duplicate)	1	6AQ1WE26DND	5.20
Schlage SC 6-Pin Cut Key (STANLEY Bow, Embossed One Side, Do Not Duplicate)	1	6AQ1SC26DND	5.20
5-PIN CUT KEYS			
Kwikset KW 5-Pin Cut Key (STANLEY Bow, Embossed One Side)	1	6AQ1KW25	5.20
Kwikset KW 5-Pin Cut Key (STANLEY Bow, Embossed One Side, Master Key)	1	6AQ3KW25	5.20
Kwikset KW 5-Pin Cut Key for QDB288 Control Cylinder	1	6AQ2KW25	5.20
Weiser WE 5-Pin Cut Key (STANLEY Bow, Embossed One Side)	1	6AQ1WE25	5.20
Weiser WE 5-Pin Cut Key (STANLEY Bow, Embossed One Side, Master Key)	1	6AQ3WE25	5.20
Schlage SC 5-Pin Cut Key (STANLEY Bow, Embossed One Side)	1	6AQ1SC25	5.20
Schlage SC 5-Pin Cut Key (STANLEY Bow, Embossed One Side, Master Key)	1	6AQ3SC25	5.20

* All cut keys require specification of keyway and key combination.

* When being ordered separate from product Master Keys, Top Level Masters, and Do Not Duplicate Keys require Signature Authority.

* Builder key orders get 10 builder keys at no charge.

* Master key orders get 1 master key at no charge.

SFIC Cores | Key Blanks

UNCOMBINATED CORES (SFIC)

	How To Order								
7CS	7CS 7 A 1 626								
Core Type	Lock Body	Keyway	Combinating Code	Finish	Price				
7CS - SFIC	6 - 6-pin 7 – 7-pin	Designate specific keyway (A, D, E, etc.)	1 - Uncombinated	626 – Satin Chrome 606 – Satin Brass 613 – Oil Rubbed Bronze	\$31.00				

COMBINATED CORES (SFIC)

How To Order - SFIC Cores								
6CS	6CS 7 BF 2 626							
Core Type	Lock Body	Keyway	Combinating Code	Finish	List Price			
6CS - SFIC	6- 6-pin 7 - 7-pin	BF - BEST F	2 - Combinated	605 626 690	\$63.00			

6-7 PIN SFIC Key Blanks

			How To Order		
7AS	1	Α	1		
Series	Key Type	Keyway	Cut Code	Key Stamp	Price
7AS - Standard	1 - Blank	Designate specific keyway (A, D, E, etc.)		KS915 x KS800 – " DUPLICATION PROHIBITED" with stars on Front and a blank back - Standard	\$2.40

NOTES: Consult factory for lead times.

Cylinder Guide

KEY-IN-LEVER AND DEADBOLT CYLINDERS

How To Order								
6EQ	D	6	KW	2	626	QDB180	СС	
Cylinder Type	Cylinder Type	Lock Body	Keyway	Combinating Code	Finish	Tailpiece	Options	
6EQ - Standard Cylinder	L – Key in Lever D – Deadbolt		KW – Kwikset WE – Weiser SC – Schlage C GA – Yale LA – Sargent	2 – Combinated 5 – Zero Bitted	606 626	Must specify Series/ Function	CC - Constuction	

Keyway	Price with Lock	Service Part List Price
KW - Kwikset		
WE - Weiser	NC	\$28.00
SC - Schlage C		
GA - Yale	NC	¢ Е Е О О
LA - Sargent	NC	\$55.00

MORTISE AND RIM CYLINDERS

How To Order										
6EQ	М	6	KW	2	626	E	118	СС		
Cylinder Type	Cylinder Type	Lock Body	Keyway	Combinating Code	Finish	Cam	Length	Options		
6EQ - Standard Cylinder	M – Mortise R – Rim	5 - 5-pin 6 – 6-pin	KW – Kwikset WE – Weiser SC – Schlage C GA – Yale LA – Sargent	2 – Combinated 5 – Zero Bitted	606 613 626	For Mortise Cylinders: M – Cloverleaf Cam E – Straight Cam A – Adams Rite Cam	118 – 1-1/8″ 138 – 1-3/8″	CC - Constuction		

Keyway	Price with Lock	Service Part List Price	NOTES:
KW - Kwikset WE - Weiser SC - Schlage C GA - Yale LA - Sargent	NC	\$61.00	 M – Cloverleaf Cam 1 – 1/8" is standard for mortise locks. 1 – 3/8" is available for thick doors. E – Straight Cam 1 – 1/8" is standard for QED exit devices and QET trims that use mortise cylinders. Refer to BEST Cylinders (1E) when SFIC mortise cylinders
		·	are required.

For all cylinders, consult factory for lead times.

Cylinder Guide | Parts

CYLINDER PARTS

	Description	Series	Service Part #	List Price
	Cylinder Locking Pin	All	8Q00209	1.10
	Cylinder Locking Cap	All	8Q00210	2.00
000000000	Cylinder Locking Spring	All	8Q00211	1.10
	Tailpiece QCL1 50/QCL1 70 - Entry/Storeroom	QCL100	8Q00069	2.50
	Tailpiece QCL160 - Classroom (all keyways except KW)	QCL100	8Q00070	2.50
	Tailpiece QCL160 - Classroom (KW keyway only)	QCL100	8Q00071	2.50
AF	Cylinder Plug Holder QCL100 Series	QCL100	8Q00065	2.00
	Tailpiece QCL250/QCL270/QCl250 - Entry/Storeroom/ Interconnect	QCL200/ QCI200	8Q00072	2.50
	Tailpiece QCL260 - Classroom	QCL200	8Q00074	2.50
	SFIC Tailpiece QCL200 Series	QCL200	8Q00302	2.50
AD	Cylinder Plug Holder QCL200 Series	QCL200	8Q00066	2.00
	Tailpiece QCI200 Series Interconnect Deadbolt	QCI200	8Q00076	2.50

Cylinder Guide | Parts

CYLINDER PARTS (CONTINUED)

	Description	Series	Service Part #	List Price
	Tailpiece QTL200/QRT300 Series	QTL200/QRT300	8Q00073	2.50
	Cylinder Plug Holder for QTL200 Series - Summit Style	QTL200	8Q00067	2.00
	Cylinder Plug Holder for QTL200 Series - Sierra Style	QTL200	8Q00068	2.00
	Tailpiece QDB100/QDB200 Series Single Cylinder	QDB100/QDB200	8Q00083	2.50
	Tailpiece QDB100/QDB200 Series Double Cylinder (QTY 2)	QDB100/QDB200	8Q00085	2.50
(i)	Thick door kit - Tailpiece for QDB100/QDB200 Series Single Cylinder (1-3/4" - 2-1/4")	QDB100/QDB200	8Q00084	2.50
	Cylinder Screw QDB100/QDB200 Series	QDB100/QDB200	8Q00086	2.50
	Standard Cam for Mortise Cylinder	Mortise Cylinders	8Q00119	5.50
	Cam Mounting Screws for Mortise Cylinders (QTY 2)	Mortise Cylinders	8Q00118	2.00
	Rim Cylinder Tailpiece	RimCylinders	8Q00140	2.50
200000	Rim Cylinder Tailpiece For Thick Doors	RimCylinders	8Q00480	2.50
ß	Cloverleaf Mortise Cam	Mortise	8Q01084	6.80
	Adams Rite Cam		8Q00571	2.00

QCL100 Series | Grade 1 | Heavy Duty Cylindrical Locks

20	Single Dumm	У		ADDI	D FUNC	TIONS							
30	Passage			92	Electi	ronically Locked	(fail safe)						
35	Communicat	ng		93	Electi	ronically Locked	SFIC (fail safe)						
40	Privacy			94	Electi	ronically Unlocke	ed (fail secure)						
50	Entry/Office			95	Electi	ronically Unlocke	ed SFIC (fail sec	cure)					
51	Entry/Office S	FIC											
54	Corridor									·····.			
55	Corridor SFIC							BF	BEST "F" SFIC				
60	Classroom					.	······	KW	Kwikset "KW"				
61	Classroom SF	C			605	Bright Brass		WE	Weiser "E"				
68	Classroom Se	curity			613	Oil Rubbed Bro	onze	SC	Schlage "C"				
69	Classroom Se	curity SFIC			619	Satin Nickel		GA	Yale "GA"			<u>-</u>	
70	Storeroom				625	Bright Chrome		LA	Sargent "LA"		24V	24 \	Volt AC/DC
71	Storeroom SF	IC			626	Satin Chrome		LC	Less Cylinder		12V	12	Volt AC/DO
	I		Ba	ase Part Nu	mber					Addition	al Optio	ons	
Series	Function	Design	Finish	Latch	Strik	e Keyway	# Of Pins	Keying	Hurricane	Power	Requ	est	2nd
									Compliant		To Ex		Finish
QCL1	71	E	626	S4	478	S BF	6	KA	Н	—			_
	E S	erra			470		11/" Cavilia			625	Bright C	hrom	-
	: Г :)				478	S ANSI 4 7%" x	174 SURKE				: 5		
					110	E ANICI 11/" v 1	D3/" Ctriko			••••••	••••••		
	M S	ummit			118		2¾" Strike						
	M S				118 NOS		2¾" Strike						
	M S	ummit					2¾" Strike						
	M S	ummit	QCL1 I	ATCH TABLE			2¾" Strike	KD	Keyed Different				
	M S	ummit	QCL1 I FR4	ATCH TABLE Radius 2-3/	NOS	5 No Strike	2 ¼" Strike	KD KA	Keyed Different Keyed Alike				
	M S	ummit			NOS 4 with 3/4	5 No Strike 4 throw	2 ¾" Strike	+					
	M S	ummit	FR4	Radius 2-3/4	NOS 4 with 3/4	5 No Strike 4 throw	2 ¼" Strike	KA	Keyed Alike	ved			
	M S	ummit	FR4 FS4	Radius 2-3/- Square 2-3/	4 with 3/4	5 No Strike 4 throw	2 ¼" Strike	KA	Keyed Alike Special Keying				
	M S	ummit	FR4 FS4 NOL	Radius 2-3/ Square 2-3/ No Latch	NOS 4 with 3/- 4 with 3/- 4	5 No Strike 4 throw	2 ¾" Strike	KA	Keyed Alike Special Keying -Construction Key				
	M S	ummit	FR4 FS4 NOL R4	Radius 2-3/4 Square 2-3/ No Latch Radius 2-3/4	NOS 4 with 3/- 4 with 3/- 4 3	5 No Strike 4 throw	2 ¼" Strike	KA	Keyed Alike Special Keying -Construction Key -Construction Ma				
	M S	ummit	FR4 FS4 NOL R4 R8	Radius 2-3/4 Square 2-3/ No Latch Radius 2-3/4 Radius 2-3/4	NOS 4 with 3/- 4 with 3/- 4 3	5 No Strike 4 throw	2 ¼" Strike	KA	Keyed Alike Special Keying -Construction Key -Construction Ma -Maison Keyed	ster Keyed			
	M S	ummit	FR4 FS4 NOL R4 R8 S4	Radius 2-3/ Square 2-3/ No Latch Radius 2-3/ Radius 2-3/ Square 2-3/	NOS 4 with 3/4 4 with 3/ 4 3 4	5 No Strike 4 throw	2 ¾" Strike	KA	Keyed Alike Special Keying -Construction Key -Construction Ma -Maison Keyed -Master Keyed	ster Keyed yed			

Example

If you ordered: QCL171 E626 S4 478S BF6 KA H

You would get: Grade 1 Hurricane Compliant Cylindrical Storeroom Lock, Sierra Lock, Satin Chrome, 2 ³/₄" Deadlatch Square, ANSI 4⁷/₈" x 1¹/₄" Strike, "F" Keyway, Keyed Alike.

:

QCL100 Series | Grade 1 | Heavy Duty Cylindrical Locks

Slate (A)

Summit (M)

Sierra (E) Available in: 605, 613, 619, 625, 626

Privacy Split Available in: 626x625*



Available in: 605, 613, 619, 625, 626 Privacy Split Available in: 626x625*



Available in: 605, 613, 619, 625, 626 Privacy Split Available in: 626x625*



Model/Series	Functions	Style	Casa Otra	List Price		
Model/Series			Case Qty	626	605, 613, 619, 625	
QCL120	Half Dummy	E/M/A	12	123.00	128.00	
QCL130	Passage	E/M/A	6	248.00	258.00	
QCL135	Communicating	E/M/A	6	280.00	290.00	
QCL140*	Privacy	E/M/A	6	280.00	290.00	
QCL150	Entrance/Office	E/M/A	6	339.00	349.00	
QCL151	Entrance/Office SFIC	E/M/A	6	402.00	412.00	
QCL154	Corridor	E/M/A	6	339.00	349.00	
QCL155	Corridor SFIC	E/M/A	6	402.00	412.00	
QCL160	Classroom	E/M/A	6	339.00	349.00	
QCL161	Classroom SFIC	E/M/A	6	402.00	412.00	
QCL168	Classroom Security	E/M/A	6	363.00	373.00	
QCL169	Classroom Security SFIC	E/M/A	6	426.00	436.00	
QCL170	Storeroom	E/M/A	6	339.00	349.00	
QCL171	Storeroom SFIC	E/M/A	6	402.00	412.00	

Options		Add		
Н	Hurricane Compliant	5.50		

NOTES:

* Privacy split finishes are priced at the highest finish price.

QCL100 Series | Grade 1 | Heavy Duty Cylindrical Locks

ELECTRIFIED OPTIONS (CONSULT FACTORY FOR LEAD TIMES)



Model #	Description	List Price		
Wodel #	Description	626	605/613/625	
QCL192	Electronically locked (fail safe). Outside lever continuously locked electrically. Unlocked by key outside, by switch, or by power failure. Inside always free for	761.00	774.00	
QCL193 (SFIC)	immediate egress.	823.00	837.00	
QCL194	Electronically unlocked (fail secure). Outside lever continuously locked until	761.00	774.00	
QCL195(SFIC)	unlocked by key or electric current. Inside always free for immediate egress.	823.00	837.00	
QCL170X	Request to exit. Switch monitors inside lever rotation. Incorporates into alarm	710.00	745.00	
QCL171X(SFIC)	systems or in conjunction with an electromagnet.	772.00	808.00	
QCL192X	Electronically locked (fail safe) with request to exit. Outside lever continuously locked electrically. Unlocked by key outside, by switch, or by power failure.	1040.00	1054.00	
QCL193 X(SCFIC)	Inside always free for immediate egress. Ability to tie into alarm systems.	1103.00	1116.00	
QCL194X	Electronically unlocked (fail secure) with request to exit. Outside lever	1040.00	1054.00	
QCL195 X(SCFIC)	continuously locked until unlocked by key or electric current. Inside always free for immediate egress. Ability to tie into alarm systems.	1103.00	1116.00	
8Q00314	Fail Safe / Fail Secure 24VDC Power Supply	877.00	877.00	

Electrified Product Specifications	Power Supply Specifications
 Consult Factory for lead times. Electrification prices should be added to list price of lock. Standard door prep. Deadlocking latch. Key override allows key to retract latchbolt momentarily on electronically locked models. Inside lever always free for immediate egress. Continuous duty solenoids. Tie into alarm systems and electromagnetic locks. 12V AC/DC with .250 amp current. 24V AC/DC with .150 amp current. Specify voltage when ordering. Lifetime warranty on lock body; 1 year warranty on electric components. 	 Consult Factory for lead times. Provides power for fail safe or fail secure locking devices. UL listed, US & Canada, Class 2. Filtered and regulated 24DC constant voltage. 2 AMP load capacity. Over voltage/short circuit protection. Surge suppression for locking devices. Interface relay to isolate the locking device current from the control switch. Auxilliary 24VDC constant voltage for powering stand alone devices such as keypads, motion detectors, status indicators, etc. Field terminal block set at 45° for ease of installation. Can power up to 12 24V Cylindrical fail safe/ fail secure levers - refer to installation manual for additional details.

- Uses power supply 8Q00314.
- Warranty: 1 Year Electrical.

÷

QCL100 Series | Grade 1 | Heavy Duty Cylindrical Locks

LATCH OPTIONS (SPECIFY FINISH)

Order # With Lock		Description	Service Part #	Price With Lock	Service Part List Price
1 -1/8″ X 2 -1/4″	FACE PL	ATE, 1" HOUSING DIAMETER, GRADE 1, UL (WID	E FACE)		
	64	2 3/4" dead latch - square corner 8Q0017		NC	9.80
Grade 1 -	S4	2 3/4" dead latch - square corner - corridor function	8Q00574	NC	9.80
Deadlatch	D4	2 3/4" dead latch - radius corner	8Q00171	NC	9.80
	R4	2 3/4" dead latch - radius corner - corridor function	8Q00573	NC	9.80
	60	2 3/8" dead latch - square corner	8Q00174	NC	9.80
AA	S8	2 3/8" dead latch - square corner - corridor function	8Q00576	NC	9.80
<u> </u>	DO	2 3/8" dead latch - radius corner	8Q00173	NC	9.80
	R8	2 3/8"" dead latch - radius corner - corridor function	8Q00575	NC	9.80
	S5	5" dead latch - square corner	8Q00175	Add 24.00	35.00
	64	2 3/4" spring latch privacy - square corner	8Q00177	NC	9.80
	S4	2 3/4" spring latch passage - square corner	8Q00182	NC	9.80
Grade 1 -	R4	2 3/4" spring latch privacy - radius corner	8Q00176	NC	9.80
Springlatch		2 3/4"" spring latch passage - radius corner	8Q00181	NC	9.80
	S8	2 3/8" spring latch privacy - square corner	8Q00179	NC	9.80
		2 3/8" spring latch passage - square corner	8Q00184	NC	9.80
	R8	2 3/8" spring latch privacy - radius corner	8Q00178	NC	9.80
		2 3/8" spring latch passage - radius corner	8Q00183	NC	9.80
	6.5	5" spring latch privacy - square corner	8Q00180	Add 24.00	9.80
	S5	5" spring latch passage - square corner	8Q00185	Add 24.00	35.00
1 -1/8" X 2 -1/4" 3/4" THROW, 3 H		ATE, 1" HOUSING DIAMETER, GRADE 1,			
	FS4	2 3/4" dead latch - square corner, 3/4" throw	8Q00438	Add 100.00	109.00
	FR4	2 3/4" dead latch - radius corner, 3/4" throw	8Q00437	Add 100.00	109.00
NO LATCH					
NOL		No Latch		Deduct 8.82	

QCL100 Series | Grade 1 | Heavy Duty Cylindrical Locks

STRIKE OPTIONS (SPECIFY FINISH)

Order # With Lock		Description	Service Part #	Price With Lock	Service Part List Price
0	118 F	1 1/8" x 2 3/4"T-Strike (Does not include screws. Screwpack 8Q00058)	8Q00165	NC	4.40
0 0	4785	4 7/8" x 1 1/4" ANSI Strike (Does not include screws. Screwpack 8Q00058)	8Q00166	NC	7.60

	Less Cylinder	List Price
	Less Cylinder	Deduct 28.00
LC	Less SFIC Cylinder	Deduct 63.00

QCL100 Series | Grade 1 | Heavy Duty Cylindrical Locks

OTHER PARTS & SCREW PACKS

	Description	Service Part #	Service Part List Price
	Installation Jig for Cylindrical Levers	8Q00075	9.80
	Tailpiece QCL150/QCL170 - Entry/Storeroom	8Q00069	2.50
	Tailpiece QCL160 - Classroom (all keyways except KW)	8Q00070	2.50
	Tailpiece QCL160 - Classroom (KW keyway only)	8Q00071	2.50
AF	Cylinder Plug Holder QCL100 Series	8Q00065	2.00
	Screw Pack for QCL100 Series Dummy (Specify finish)	8Q00056	2.00
6 /// II	Screw Pack for QCL100 Series (Specify finish)	8Q00057	2.00
	Screw Pack for T-Strike (Specify finish)	8Q00058	2.00
Ø	Trim Ring for Cylindrical Locks (Shims Lock off door approximately 1/8") (Available in 605, 613, 619, 626)	8Q00221	20.00

QCL200 Series | Grade 2 | Standard Duty Cylindrical Locks

20	Single Dummy		
30	Passage		
35	Communicating		
40	Privacy		
50	Entry/Office		
51	Entry/Office SFIC		
54	Corridor		
55	Corridor SFIC	605	Bright E
60	Classroom	613	Oil Rub
61	Classroom SFIC	619	Satin Ni
70	Storeroom	625	Bright (
71	Storeroom SFIC	626	Satin Cł

		KW
5	Bright Brass	WE
3	Oil Rubbed Bronze	SC
9	Satin Nickel	GA
5	Bright Chrome	LA
6	Satin Chrome	LC
T		1

BF	BEST "F" SFIC
KW	Kwikset "KW"
WE	Weiser "E"
SC	Schlage "C"
GA	Yale "GA"
LA	Sargent "LA"
LC	Less Cylinder
1	

						I				
	Base Part Number							Additiona	l Options	
Series	Function	Design	Finish	Latch	Strike	Keyway	# of Pins	Keying	Hurricane Compliant	2nd Finish
QCL2	71	E	626	S4	478S	BF	6	KA	Н	625

E	Sierra
М	Summit
Α	Slate

QCL2 LATCH TABLE

No Latch

Radius 2-3/4 with 3/4 throw

Square 2-3/4 with 3/4 throw

Narrow Radius 2-3/4

Narrow Radius 2-3/8

Narrow Square 2-3/4

Narrow Square 2-3/8

Radius 2-3/4 Radius 2-3/8

Square 3-3/4

Square 2-3/4

Square 2-3/8

Square 5

FR4

FS4

NOL

NR4

NR8

NS4

NS8

R4

R8 S3

S4

S5

S8

478S	ANSI 47%" x 11⁄4" Strike	
118F	ANSI 11/8" x 23/4" Strike	
FLS	Full Lip Square Corner Strike	
FLR	Full Lip ¼" Radius Corner Strike	
NOS	No Strike	KD

e	*	
	KD) Keyed Different
	KA	Keyed Alike
	SK	Special Keying
		-Construction Keyed
		-Construction Master Keyed
		-Maison Keyed
		-Master Keyed
		-Grand Master Keyed
		-Great Grand Master Keyed
	ZB	B Zero Bitted

613 625 Oil Rubbed Bronze

Bright Chrome

•		
•		
•		
		_
	Example	ρ

If you ordered: QCL271 E626 S4 478S BF6 KA H 625

You would get: Grade 2 Hurricane Compliant

Cylindrical Storeroom Lock, Sierra Lever, Satin Chrome x Bright Chrome, 2[%] Deadlatch Square, ANSI 4[%] x 1[%] Strike, SFIC "F" Keyway, Keyed Alike.

QCL200 Series | Grade 2 | Standard Duty Cylindrical Locks

Slate (A)

Summit (M)

Available in: 605, 613, 619, 625, 626 Privacy Split Available in: 626x625, 626x613*



Available in: 605, 613, 619, 625, 626 Privacy Split Available in: 626x625, 626x613*



Sierra (E)

Available in: 605, 613, 619, 625, 626 Privacy Split Available in: 626x625, 626x613*



Model / Series	Functions	Style	Casa Otre	List Price		
Model / Series	Functions	Style	Case Qty	626	605, 613, 619, 625	
QCL220	Half Dummy	E / M / A	12	65.00	70.00	
QCL230	Passage	E/M/A	6	139.00	149.00	
QCL235	Communicating	E/M/A	6	144.00	154.00	
QCL240*	Privacy	E/M/A	6	144.00	154.00	
QCL250	Entrance/Office	E/M/A	6	172.00	182.00	
QCL251	Entrance/Office SFIC	E/M/A	6	235.00	245.00	
QCL254	Corridor	E/M/A	6	172.00	182.00	
QCL255	Corridor SFIC	E/M/A	6	235.00	245.00	
QCL260	Classroom	E/M/A	6	172.00	182.00	
QCL261	Classroom SFIC	E/M/A	6	235.00	245.00	
QCL270	Storeroom	E/M/A	6	172.00	182.00	
QCL271	Storeroom SFIC	E/M/A	6	235.00	245.00	

	Less Cylinder	List Price
LC	Less Cylinder	Deduct 28.00
	Less SFIC Cylinder	Deduct 63.00

	Options	Add
Н	Hurricane Compliant	5.20

NOTES:

* Privacy split finishes are priced at the highest finish price.

QCL200 Series | Grade 2 | Standard Duty Cylindrical Locks

_ATCH_OPTIONS (SPECIFY FINISH)

Order # With Lock		Description	Service Part #	Price With Lock	Service Part List Price
1 1/8″ X 2 1/4″ F#	CE PLATE, 7	% HOUSING DIAMETER, GRADE 2, UL (WIDE FACE)	1		
	S4	2 3/4" dead latch - square corner	8Q00187	NC	8.80
Grade 2 - Deadlatch		2 3/4" dead latch - square corner - corridor function	8Q00578	NC	8.80
~6	R4	2 3/4" dead latch - radius corner	8Q00186	NC	8.80
L a		2 3/4" dead latch - radius corner- corridor function	8Q00577	NC	8.80
10	S8	2 3/8" dead latch - square corner	8Q00189	NC	8.80
		2 3/8" dead latch - square corner - corridor function	8Q00580	NC	8.80
	R8	2 3/8" dead latch - radius corner	8Q00188	NC	8.80
	_	2 3/8" dead latch - radius corner - corridor function	8Q00579	NC	8.80
	S3	3 3/4" dead latch - square corner	8Q00190	Add 17.00	23.00
	S5	5" dead latch - square corner	8Q00191	Add 19.00	26.00
	S4	2 3/4" spring latch privacy - square corner	8Q00193	NC	8.80
		2 3/4" spring latch passage - square corner	8Q00199	NC	8.80
	R4	2 3/4" spring latch privacy - radius corner	8Q00192	NC	8.80
		2 3/4" spring latch passage - radius corner	8Q00198	NC	8.80
Grade 2 - Springlatch	S8	2 3/8" spring latch privacy - square corner	8Q00195	NC	8.80
		2 3/8" spring latch passage - square corner	8Q00201	NC	8.80
	R8	2 3/8" spring latch privacy - radius corner	8Q00194	NC	8.80
		2 3/8" spring latch passage - radius corner	8Q00200	NC	8.80
	S3	3 3/4" spring latch privacy - square corner	8Q00196	Add 17.00	23.00
		3 3/4" spring latch passage - square corner	8Q00202	Add 17.00	23.00
	S5	5" spring latch privacy - square corner	8Q00197	Add 19.00	26.00
		5" spring latch passage - square corner	8Q00203	Add 19.00	26.00
1" X 2 1/4" FACE		HOUSING DIAMETER, GRADE 2, UL (NARROW FACE)			
Grade 2 - Deadlatch	NS4	2 3/4" dead latch - square corner	8Q00231	NC	8.80
	NR4	2 3/4" dead latch - radius corner	8Q00230	NC	8.80
	NS8	2 3/8" dead latch - square corner	8Q00233	NC	8.80
	NR8	2 3/8" dead latch - radius corner	8Q00232	NC	8.80
	NS4	2 3/4" spring latch privacy - square corner	8Q00227	NC	8.80
		2 3/4" spring latch passage - square corner	8Q00223	NC	8.80
Grade 2 - Springlatch	NR4	2 3/4" spring latch privacy - radius corner	8Q00226	NC	8.80
~6		2 3/4" spring latch passage - radius corner	8Q00222	NC	8.80
	NS8	2 3/8" spring latch privacy - square corner	8Q00229	NC	8.80
		2 3/8" spring latch passage - square corner	8Q00225	NC	8.80
	NR8	2 3/8" spring latch privacy - radius corner	8Q00228	NC	8.80
		2 3/8" spring latch passage - radius corner	8Q00224	NC	8.80
1 1/8″ X 2 1/4″ FA	ACE PLATE, 1	"HOUSING DIAMETER, GRADE 1,3/4" THROW, 3 HR	UL		
	FS4	2 3/4" dead latch, square corner, 3/4" throw	8Q00438	Add 103.00	109.00
	FR4	2 3/4" dead latch, radius corner, 3/4" throw	8Q00437	Add 103.00	109.00
WIDE FACE LAT		1			
0 0		Wide face latch adaptor plate (converts 1" latch face plate to 1 1/8")	8Q00217	N/A	1.50
NO LATCH		·			
NOL		No Latch		Deduct 8.80	

QCL200 Series | Grade 2 | Standard Duty Cylindrical Locks

STRIKE OPTIONS (SPECIFY FINISH)

Order # With Lock		Description	Service Part #	Price With Lock	Service Part List Price
0	118 F	2 3/4" x 11/8" T-Strike 118 F (Does not include screws. 8Q00165 Screwpack 8Q00058)		NC	4.40
0 0	4785	4 7/8" x 1 1/4" ANSI Strike (Does not include screws. Screwpack 8Q00058)	8Q00166	NC	7.60
	FLR	2 1/4" Full Lip Round Corner Strike UL	8Q00241	NC	4.40
	FLS	2 1/4″ Full Lip Square Corner Strike UL	8Q00240	NC	4.40
NO STRIKE					
NOS		No Strike		Deduct 4.00	

QCL200 Series | Grade 2 | Standard Duty Cylindrical Locks

OTHER PARTS & SCREW PACKS

	Description	Service Part #	Service Part List Price
1. 2000 Q	Installation Jig for Cylindrical Levers	8Q00075	9.80
	Tailpiece QCL250/QCL270 - Entry/Storeroom	8Q00072	2.50
	Tailpiece QCL260 - Classroom	8Q00074	2.50
	SFIC Tailpiece for QCL200 Series	8Q00302	2.50
AD	Cylinder Plug Holder QCL200 Series	8Q00066	2.00
	Screw Pack & Tailpiece SFIC for QCL200 Series (Specify finish)	8Q00064	4.80
() () () () () ()	Screw Pack for QCL200 Series Dummy (Specify finish)	8Q00059	2.50
	Screw Pack for QCL200 Series (Specify finish)	8Q00061	3.40
(Communication)	Screw Pack for T-Strike (Specify finish)	8Q00058	2.00
	Trim Ring for Cylindrical Locks (Shims Lock off door approximately 1/8″) (Available in 605, 613, 619, 626)	8Q00221	20.00

QCI200 Series | Grade 2 | Standard Duty Interconnected Locks

								BF	BEST "F" SFIC			
								SMT				
								KW	····÷	"		
0	Single-Lockir	ng (Pass	age Lev	rer)				WE	Weiser "E"			
1	Single-Lockir	ng SFIC	(Passag	e Lever)	605	Bright Brass		SC	Schlage "C"			
0	Double-Locking (Entry Lever)		r)	613	Oil Rubbed Br	onze	GA	Yale "GA"				
1	Double-Lock	ing SFI	C (Entry	Lever)	619	Satin Nickel		LA	Sargent "LA"			
5	Indicator (Pa	ssage Le	ever)		626	Satin Chrome		LC	Less Cylinde	r		
			I		Ba	ise Part Numl	ber	1				
	Series	Fui	nction	Design	Finish	Latch	Strike	Keyw	ay # Of Pir	IS	Keying	
	QCI2		30	E	626	NR4	118F	BF	6		KD	
			E	Sierra						KD	' Keyed Dif	ferent
			М	Summit						KA	Keyed Ali	ke
			А	Slate						SK	Special Ke	eying
											-Construc	tion Keyed
	Order	w/Lock	(Lever & De	eadbolt Late	ch					-Construc	tion Master Key
		NR4		Narrow I	Radius 2-3/4						-Maison k	Keyed
		NS4		Narrow S	Square 2-3/4						-Master K	eyed
		NS8		Narrow S	Square 2-3/8						-Grand M	aster Keyed
		R4		Radi	us 2-3/4						-Great Gra	and Master Keye
		S4		Squa	are 2-3/4					ZB	Zero Bitte	d
		S8		Squa	are 2-3/8					.		
	Order	w/Lock	< 1	Lever Latch	Deadl	oolt Latch	Order v	w/Lock	Lever Strike	Dea	adbolt Strike	
		NR8	·····	arrow Radius 2-3/8		Radius 2-3/4	11	8F	118F		DBS	
		R8		Radius 2-3/8		us 2-3/4	47	8S	478S		DBS	
	<u>i</u>		<u>i</u>				FL	S	FLS		DBS	
							FL	R	FLR		DBS	
							FL	S2	FLS		FLS	

NOTES:

* Re-key available on QCI230 function only

Example

.....

If you ordered: QCI230 E626 NR4 118F BF6 KD

You would get: Grade 2 Interconnect Single Lock, Sierra Lever, Satin Chrome, 2³/₄ Narrow Radius Latches,

"T" Strike with Standard Deadbolt Strike, Standard "F" Keyway, Keyed Different.

FLR2

NOS

FLR

No Strikes

FLR

QCI200 Series | Grade 2 | Standard Duty Interconnected Locks



Model/Series	Functions	Stule	Case	List Price		
Model/Series	Functions	Style	Qty	626	605, 613, 619	
QCI230	Single Locking (Passage Lever)	E/M/A	6	331.00	347.00	
QCI231	Single Locking SFIC (Passage Lever)	E/M/A	6	394.00	409.00	
QCI250	Double Locking (Entry Lever)	E/M/A	6	358.00	374.00	
QCI251	Double Locking SFIC	E/M/A	6	483.00	499.00	
QCI285	Indicator	E/M/A	6	304.00	320.00	

	Less Cylinder	List Price
	Less Cylinder	Deduct 28.00
LC	Less SFIC Cylinder	Deduct 63.00

Order w/ Lock	Description	w/ Lock
FT	QCI200 Exterior Escutcheon Trim	Add 23.00

NOTES:

Re-Key Available on QCI230 Functions only. Consult factory for lead times on 605 finish.

QCI200 Series | Grade 2 | Standard Duty Interconnected Locks

LATCH COMBINATIONS (SPECIFY FINISH)

Order # With Lock		Lever Latch	Deadbolt Latch	Price With Lock
	S4	2 3/4" spring latch, square corner, 1 1/8" Face	2 3/4" bolt latch, square corner, 1 1/8" Face	NC
	R4	2 3/4" spring latch, radius corner, 1 1/8" Face	2 3/4" bolt latch, radius corner, 1 1/8" Face	NC
	S8	2 3/8" spring latch, square corner, 1 1/8" Face	2 3/8" bolt latch, square corner, 1 1/8" Face	NC
00/220/221	R8	2 3/8" spring latch, radius corner, 1 1/8" Face	2 3/8" bolt latch, radius corner, 1 1/8" Face	NC
QCI230/231	NS4	2 3/4" spring latch, square corner, 1" Face	2 3/4" bolt latch, square corner, 1" Face	NC
	NR4	2 3/4" spring latch, radius corner, 1" Face	2 3/4" bolt latch, radius corner, 1" Face	NC
	NS8	2 3/8" spring latch, square corner, 1 " Face	2 3/8" bolt latch, square corner, 1" Face	NC
	NR8	2 3/8" spring latch, radius corner, 1" Face	2 3/8" bolt latch, radius corner, 1" Face	NC
	S4	2 3/4" dead latch, square corner, 1 1/8" Face	2 3/4" bolt latch, square corner, 1 1/8" Face	NC
	R4	2 3/4" dead latch, radius corner, 1 1/8" Face	2 3/4" bolt latch, radius corner, 1 1/8" Face	NC
	S8	2 3/8" dead latch, square corner, 1 1/8" Face	2 3/8" bolt latch, square corner, 11/8" Face	NC
001250/251	R8	2 3/8" dead latch, radius corner, 1 1/8" Face	2 3/8" bolt latch, radius corner, 1 1/8" Face	NC
QCI250/251	NS4	2 3/4" dead latch, square corner, 1" Face	2 3/4" bolt latch, square corner, 1" Face	NC
	NR4	2 3/4" dead latch, radius corner, 1 " Face	2 3/4" bolt latch, radius corner, 1" Face	NC
	NS8	2 3/8" dead latch, square corner, 1" Face	2 3/8" bolt latch, square corner, 1" Face	NC
	NR8	2 3/8" dead latch, radius corner, 1" Face	2 3/8" bolt latch, radius corner, 1" Face	NC
NO LATCH	·		·	
NOL		No Latch (Lev	Deduct 24.00	

LATCH OPTIONS (SPECIFY FINISH)

Order as parts only		Description	Service Part #	Service Part List Price			
	1 -1⁄8″ X 2 -1⁄4″ I	1 -1/8" X 2 -1/4" FACE PLATE, 7/8" HOUSING DIAMETER, GRADE 2, UL (WIDE FACE)					
Grade 2 - Springlatch	S4	2 3/4" spring latch passage - square corner	8Q00199	8.80			
	R4	2 3/4" spring latch passage - radius corner	8Q00198	8.80			
	S8	2 3/8" spring latch passage - square corner	8Q00201	8.80			
	R8	2 3/8" spring latch passage - radius corner	8Q00200	8.80			
Grade 2 -	S4	2 3/4" dead latch - square corner	8Q00187	8.80			
Deadlatch	R4	2 3/4" dead latch - radius corner	8Q00186	8.80			
	S8	2 3/8" dead latch - square corner	8Q00189	8.80			
	R8	2 3/8" dead latch - radius corner	8Q00188	8.80			
Grade 2 -	1"X 2-1/4" NARF FACE)						
Springlatch	NS4	2 3/4" spring latch passage - square corner	8Q00223	8.80			
	NR4	2 3/4" spring latch passage - radius corner	8Q00222	8.80			
	NS8	2 3/8" spring latch passage - square corner	8Q00225	8.80			
	NR8	2 3/8" spring latch passage - radius corner	8Q00224	8.80			
Grade 2 -	NS4	2 3/4" dead latch - square corner	8Q00231	8.80			
Deadlatch	NR4	2 3/4" dead latch - radius corner	8Q00230	8.80			
	NS8	2 3/8" dead latch - square corner	8Q00233	8.80			
L	NR8	2 3/8" dead latch - radius corner	8Q00232	8.80			

QCI200 Series | Grade 2 | Standard Duty Interconnected Locks

DEADBOLT OPTIONS (SPECIFY FINISH)

Order as parts only		Description	Service Part #	Service Part List Price
	DEADBOLT: 1 -1	/8" X 2 -1/4" FACE PLATE, DEADBOLT, UL (WIDE FACE)		
Grade 2 - Boltlatch	S4	2 3/4" deadbolt - square corner	8Q00321	13.00
	R4	2 3/4" deadbolt - radius corner	8Q00320	13.00
1.8	58	2 3/8" deadbolt - square corner	8Q00319	13.00
	R8	2 3/8" deadbolt - radius corner	8Q00318	13.00
	DEADBOLT: 1")			
Grade 2 - Boltlatch	NS4	2 3/4" deadbolt - square corner	8Q00442	13.00
	NR4	2 3/4" deadbolt - radius corner	8Q00441	13.00
1.0	NS8	2 3/8" deadbolt - square corner	8Q00440	13.00
	NR8	2 3/8" deadbolt - radius corner	8Q00439	13.00
	WIDE FACE LAT			
		Wide face latch adaptor plate (converts 1" latch face plate to 11/8")	8Q00217	1.50

QCI200 Series | Grade 2 | Standard Duty Interconnected Locks

STRIKE COMBINATIONS (SPECIFY FINISH)

Order # With Lock	Lever Latch	Lever Latch Deadbolt Latch	
118F	2 3/4" x 1 1/8"T-Strike Standard Deadbolt Strike		NC
4785	ANSI 4 7/8" x 1 1/4" Strike Standard Deadbolt Strike		Add 3.40
FLS	Full Lip Square Corner Strike	Standard Deadbolt Strike	NC
FLR	Full Lip Radius Corner Strike	Standard Deadbolt Strike	NC
FLS2	Full Lip Square Corner Strike	Full Lip Square Corner Strike	NC
FLR2	Full Lip Radius Corner Strike	Full Lip Radius Corner Strike	NC
NO STRIKE			
NOS	No Strike		Deduct 8.00

Order as parts only		Description	Service Part #	Service Part List Price			
LEVER	LEVER						
	118 F	2 3⁄4″ x 11⁄8″ T-Strike	8Q00165	4.40			
	4785	ANSI 4 7⁄8″ x 11⁄4″ Strike	8Q00166	7.60			
0	FLS	Full Lip Square Corner Strike	8Q00240	4.40			
	FLR	Full Lip Radius Corner Strike	8Q00241	4.40			
DEADBOLT	_		_				
0 0	DBS	2 3/4" x 11/8" Deadbolt Strike - Square	8Q00164	4.40			
	DBR	2 3/4" x 11/8" Deadbolt Strike - Radius	8Q00530	4.40			
	478DS	ANSI 4 7⁄8" x 11⁄4" Deadbolt Strike	8Q00244	7.60			
	FLS	2 1/4" Full Lip Square Corner Deadbolt Strike	8Q00317	4.40			
	FLR	2 1/4" Full Lip Radius Corner Deadbolt Strike	8Q00316	4.40			
Less Cylinder	Less Cylinder						
LC	Less Cylinder Less SFIC Cylinde	r		Deduct 28.00 Deduct 63.00			

QCI200 Series | Grade 2 | Standard Duty Interconnected Locks

OTHER PARTS & SCREW PACKS

	Description	Service Part #	Service Part List Price
	QCI200 Series deadbolt tailpiece	8Q00083	2.50
	Tailpiece QCI200 Series	8Q00072	2.50
	QCI200 Series outside escutcheon trim - 4' center to center (Specify finish)	8Q00303	22.00
NO IMAGE	QCI200 Series Screw Pack	8Q00304	2.50
NOIMAGE	QCI251 Screw Pack	8Q00305	2.50
NOIMAGE	QCI231 Screw Pack	8Q00306	2.50
NOIMAGE	QCI200 Series Door Thickness Adjustment Gauge	8Q00307	2.00
NO IMAGE	QCI200 Series IC Core Tailpiece	8Q00308	2.50
NOIMAGE	Indicator Emergency Key	8Q00531	2.80
	Re-Key Learn Tool	8Q00555	6.20

QTL200 Series | Grade 2 | Standard Duty Tubular Locks

20	Single Dummy
30	Passage
40	Privacy
50	Entry/Office
51	Entry/Office SFIC
60	Classroom
61	Classroom SFIC
70	Storeroom
71	Storeroom SFIC

		BF	BEST "F" SFIC
		KW	Kwikset "KW"
605	Bright Brass	WE	Weiser "E"
613	Oil Rubbed Bronze	SC	Schlage "C"
619	Satin Nickel	GA	Yale"GA"
625	Bright Chrome	LA	Sargent "LA"
626	Satin Chrome	LC	Less Cylinder

			Ва	ase Part Nu	mber				Additional Opti
Series	Function	Design	Finish	Latch	Strik	e Keyway	# of Pins	Keying	Hurricane 2r Compliant Fin
QTL2	70	E	626	SA	FLF	R BF	6	KA	H 62
	E	Sierra			478S	ANSI 47%" x 11/4" St	rike		625 Bright Chrome
	М	Summit			118F	ANSI 11/8" x 23/4" St	rike		
	A	Slate			FLS	Full Lip Square Co	orner Strike		
	•••••••				FLR	Full Lip ¼" Radius	Corner Strike		
					NOS	No Strike			
		QTL2 L	ATCH TABLE (I	New)				KD	Keyed Different
		RA	Adjustable	Radius				KA	Keyed Alike
		SA	Adjustable	Square				SK	Special Keying
		NOL	No Latch						-Construction Keyed
									-Construction Master Keye
									-Maison Keyed
									-Master Keyed
									-Grand Master Keyed
									-Great Grand Master Keyed
								ZB	Zero Bitted

Example

.....

If you ordered: QTL270 E 626 SA FLR BF 6 KA H 625

You would get: Grade 2 Hurricane Compliant Tubular Storeroom Lock, Sierra Lever, Satin Chrome x Bright Chrome, Adjustable Square Latch, Full Lip ¼" Radius Corner Strike, Standard "F" Keyway, Keyed Alike.

QTL200 Series | Grade 2 | Standard Duty Tubular Locks

Sierra (E)

Available in: 605, 613, 619, 625, 626 Privacy Split Available in: 626x625*



.....

Available in: 605, 613, 619, 625, 626 Privacy Split Available in: 626x625*

Summit (M)



Slate (A)

Available in: 605, 613, 619, 625, 626 Privacy Split Available in: 626x625*



Model/Series	Functions	Style	Casa Otra	List Price		
wodel/Series	Functions		Case Qty	626	605, 613, 619, 625	
QTL220	Half Dummy	E/M/A	12	52.00	57.00	
QTL230	Passage	E/M/A	10	101.00	107.00	
QTL240*	Privacy	E/M/A	10	111.00	116.00	
QTL250	Entry/Office	E/M/A	10	125.00	130.00	
QTL251	Entry/Office SFIC	E/M/A	10	188.00	193.00	
QTL260	Classroom	E/M/A	10	125.00	130.00	
QTL261	Classroom SFIC	E/M/A	10	188.00	193.00	
QTL270	Storeroom	E/M/A	10	125.00	130.00	
QTL271	Storeroom SFIC	E/M/A	10	188.00	193.00	

	Less Cylinder	List Price		
LC	Less Cylinder	Deduct 28.00		
	Less SFIC Cylinder	Deduct 63.00		

	Options	Add
H Hurricane Compliant		5.20

NOTES:

* Privacy split finishes are priced at the highest finish price.

QTL200 Series | Grade 2 | Standard Duty Tubular Locks

LATCH OPTIONS (SPECIFY FINISH)

Order # With Lock		Description	Service Part #	Price With Lock	Service Part List Price
1" X 2 -1/4" FACI	E PLATE, GRADE				
SA SA		Adjustable tubular dead latch, 1″ square corner face plate G2 UL	8Q00162	NC	8.80
	RA	Adjustable tubular dead latch, 1″ radius corner face plate G2 UL	8Q00204	NC	8.80
	SA	Adjustable tubular spring latch, 1″ square corner face plate G2 UL	8Q00163	NC	8.80
	RA	Adjustable tubular spring latch, 1″ radius corner face plate G2 UL	8Q00205	NC	8.80
WIDE FACE LAT	CH FILLER				
		Wide face latch adaptor plate (converts 1" latch face plate to 11⁄8")	8Q00217	N/A	1.50
NO LATCH					
NOL		No Latch		Deduct 8.00	

QTL200 Series | Grade 2 | Standard Duty Tubular Locks

STRIKE OPTIONS (SPECIFY FINISH)

Order # With Lock		Description	Service Part #	Price With Lock	Service Part List Price
000	118 F	2 3⁄4″ x 11⁄8″ T-Strike (Does not include screws. Screwpack 8Q00058)	8Q00165	NC	4.40
0 0 0	4785	4 7/8" x 11/4" ANSI Strike (Does not include screws. Screwpack 8Q00058)	8Q00166	NC	7.60
	FLR	2 1/4" Full Lip Round Corner Strike UL	8Q00241	NC	4.40
	FLS	2 1/4" Full Lip Square Corner Strike UL	8Q00240	NC	4.40
NO STRIKE	·				
NOS		No Strike		Deduct 4.00	

QTL200 Series | Grade 2 | Standard Duty Tubular Locks

OTHER PARTS & SCREW PACKS

Description	Service Part #	Service Part List Price
Tailpiece QTL200 & QRT300 Series	8Q00073	2.50
Cylinder Plug Holder QTL200 Series - Summit Style	8Q00067	2.00
Cylinder Plug Holder QTL200 Series - Sierra Style	8Q00068	2.00
Screw Pack for QTL200 Series (Specify Finish)	8Q00062	2.00
Screw Pack for T-Strike (Specify Finish)	8Q00058	2.00
Thick Door Pack for QTL200 Series (1 3⁄4″ - 2″) (Specify Finish)	8Q00063	2.00

QDB100 Series | Grade 1 | Heavy Duty Auxiliary Deadbolts

	··•••					BF	BEST "F" SFIC		
30	Single Cylinder			,		KW	Kwikset "KW"		
81	Single Cylinder S	FIC	605	Bright Brass		WE	Weiser "E"		
82	Double Cylinder		613	Oil Rubbed Bron	ze	SC	Schlage "C"		
83	Double Cylinder	SFIC	619	Satin Nickel		GA	Yale"GA"		
86	Classroom		625	Bright Chrome		LA	Sargent "LA"		
87	Classroom SFIC		626	Satin Chrome		LC	Less Cylinder		
									[]
		-		Base Part	Number				Additional
					· · · · · · · · · · · · · · · · · · ·				Options
	Series	Function	Finish	Deadbolt	Strike	Keyway	/ # of Pins	Keyin	g Hurricane compliant
	0001	02	626		DBS	BF	6	KD	
	QDB1	82	020	30	003		0		
	QDB1	82	020	36			0		
	QDB1		DEADBOLTT				0	KD	Keyed Different
	QDB1							······	J []
	QDR1	QDB1	DEADBOLT T	ABLE (New)				KD	Keyed Different Keyed Alike
	QDR1	QDB1 NOL	DEADBOLT T	ABLE (New) dius 2-3/4				KD KA	Keyed Different
	QDR1	QDB1 NOL NR4	DEADBOLT T No Latch Narrow Rac	ABLE (New) dius 2-3/4 dius 2-3/8				KD KA	Keyed Different Keyed Alike Special Keying -Construction Keyed
	<u> QDR1</u>	QDB1 NOL NR4 NR8	DEADBOLT T No Latch Narrow Rac	ABLE (New) dius 2-3/4 dius 2-3/8 uare 2-3/4				KD KA	Keyed Different Keyed Alike Special Keying -Construction Keyed -Construction Master Keye
	<u> </u>	QDB1 NOL NR4 NR8 NS4	DEADBOLT T No Latch Narrow Rac Narrow Rac Narrow Squ	ABLE (New) dius 2-3/4 dius 2-3/8 uare 2-3/4				KD KA	Keyed Different Keyed Alike Special Keying -Construction Keyed
	<u> <u></u><u></u><u></u><u></u><u></u><u></u><u></u><u></u><u></u><u></u><u></u><u></u><u></u><u></u><u></u><u></u><u></u><u></u><u></u></u>	QDB1 NOL NR4 NR8 NS4 NS8	DEADBOLT T No Latch Narrow Rac Narrow Rac Narrow Squ Narrow Squ	ABLE (New) dius 2-3/4 dius 2-3/8 Jare 2-3/4 Jare 2-3/8 Jare 2-3/8				KD KA	Keyed Different Keyed Alike Special Keying -Construction Keyed -Construction Master Keye -Maison Keyed
	<u> </u>	QDB1 NOL NR4 NR8 NS4 NS4 R4	DEADBOLT T No Latch Narrow Rac Narrow Rac Narrow Squ Narrow Squ Narrow Squ	ABLE (New) dius 2-3/4 dius 2-3/8 Jare 2-3/4 Jare 2-3/8 /4 /8				KD KA	Keyed Different Keyed Alike Special Keying -Construction Keyed -Construction Master Keye -Maison Keyed -Master Keyed

478S	ANSI 4 7%" x 1 1⁄4" Strike
DBS	Deadbolt Strike 1½" x 2¾" Square
FLS	Full Lip Square Corner Strike
FLR	Full Lip ¼" Radius Corner Strike
NOS	No Strike
	DBS FLS FLR

Example

If you ordered: QDB182 626 S8 DBS BF 6 KD H

You would get: Grade 1 Double Cylinder Auxiliary Deadbolt, Satin Chrome, 2 3/8" Deadbolt

Latch Square, Standard Deadbolt Strike, Standard "F" Keyway, Keyed Different, Hurricane Compliant.

QDB100 Series | Grade 1 | Heavy Duty Auxiliary Deadbolts



Model/Series	Eurotions	Case Qty	List Price		
wodel/Series	ries Functions		626	605, 613, 619, 625	
QDB180	Single Cylinder	12	147.00	152.00	
QDB181	Single Cylinder SFIC	12	210.00	215.00	
QDB182	Double Cylinder	12	174.00	179.00	
QDB183	Double Cylinder SFIC	12	300.00	305.00	
QDB186	Classroom	12	147.00	152.00	
QDB187	Classroom SFIC	12	210.00	215.00	

	Less Cylinder	List Price
	Less Cylinder	Deduct 28.00
LC	Less SFIC Cylinder	Deduct 63.00

Options		Add
Н	Hurricane Compliant	5.20

NOTES:

Consult factory for lead times on 605, 625 finishes.

QDB100 Series | Grade 1 | Heavy Duty Auxiliary Deadbolts

DEADBOLT OPTIONS (SPECIFY FINISH)

Order # With Lock		Description Service Part #		Price With Lock	Service Part List Price
1 -1⁄8″ X 2 -1⁄4″	FACE PLATE, DEA				
	S4	2 3⁄4″ deadbolt - square corner	8Q00170	NC	13.00
	R4	2 3⁄4″ deadbolt - radius corner	8Q00169	NC	13.00
0	58	2 3⁄8″ deadbolt - square corner	8Q00168	NC	13.00
	R8	2 3⁄8″ deadbolt - radius corner	8Q00167	NC	13.00
1" X 2 -1/4" FACI	E PLATE, DEADBO	OLT, UL (NARROW FACE)			
	NS4	2 3⁄4″ deadbolt - square corner 8Q00237		NC	13.00
0	NR4	2 3⁄4″ deadbolt - radius corner	8Q00236	NC	13.00
0	NS8	2 3⁄8″ deadbolt - square corner	8Q00235	NC	13.00
	NR8	2 3⁄8″ deadbolt - radius corner	8Q00234	NC	13.00
WIDE FACE LAT	CH FILLER				
		Wide face latch adaptor plate (converts 1" latch face plate to 1-1/8")	8Q00217	N/A	1.50
NO LATCH					
N	CL	No Latch		Deduct 12.00	

QDB100 Series | Grade 1 | Heavy Duty Auxiliary Deadbolts

STRIKE OPTIONS (SPECIFY FINISH)

Order # With Lock		Description	Service Part #	Price With Lock	Service Part List Price
0	DBS	23⁄4″ x 11⁄8″ Standard Deadbolt Strike and Reinforcer	8Q00164	NC	4.40
	DBR	23⁄4″ x 11⁄8″ Standard Radius Deadbolt Strike and Reinforcer	8Q00530	NC	4.40
0	4785	4 7⁄8″ x 1 1⁄4″ ANSI Strike	8Q00244	Add 2.80	7.60
	FLR	21/4″ Full Lip Round Corner Strike UL	8Q00316	NC	4.40
	FLS	2 1/4" Full Lip Square Corner Strike UL	8Q00317	NC	4.40
		Plastic Strike Box for QDB100 & QDB200 Series (DBS Strike only)	8Q00161	N/A	2.50
NO STRIKE					
N	OS	No Strike		Deduct 4.00	

QDB100 Series | Grade 1 | Heavy Duty Auxiliary Deadbolts

OTHER PARTS & SCREW PACKS

	Description	Service Part #	Service Part List Price
	Tailpiece for QDB100 & QDB200 Series Double Cylinder (Qty 2)	8Q00085	2.50
	Tailpiece and washer for Single Cylinder QDB100 & QDB200 Series	8Q00083	2.50
00	Spacer for Double Cylinder Deadbolt SFIC QDB100 & QDB200 Series (Specify finish)	8Q00082	2.50
e f	Thick Door Pack for QDB100 Series Single Cylinder (1 3⁄4″- 2 1⁄4″) (Specify finish)	8Q00077	2.50
JIM 3	Thick Door Pack for QDB100 & QDB200 Series Double Cylinder (1 3/4"- 2 1/4") (Specify finish)	8Q00079	2.50
O	Thick Door Kit - Tailpiece and washer for Single Cylinder QDB100 & QDB200 Series (1 3/4"- 2 1/4")	8Q00084	2.50
	Cylinder Screw QDB100 & QDB200 Series	8Q00086	2.50
	Screw Pack for T-Strike (Specify finish)	8Q00058	2.00
	Screw Pack for QDB100 Series Single Cylinder (Specify finish)	8Q00076	2.50
	Screw Pack for QDB100 & QDB200 Series Double Cylinder (Specify finish)	8Q00078	2.50

QDB200 Series | Grade 2 | Standard Duty Auxiliary Deadbolts

Single Cyl	linder SFIC				BF	BEST "F" SFIC		
Double C	ylinder				SMT	Re-Key*		
Double Cylinder SFIC					KW	Kwikset "KW"		
Inside Tur	mbolt	605	Bright Brass		WE	Weiser "E"		
Indicator		613	Oil Rubbed Bronz	ze	SC	Schlage "C"		
Classroom	n	619	Satin Nickel		GA	Yale "GA"		
Classroom	n SFIC	625	Bright Chrome		LA	Sargent "LA"		
Key Contr	rol†	626	Satin Chrome		LC	Less Cylinder		
								Additiona
			Base Part	Number				Options
Series	Functior	n Finish	Deadbolt	Strike	Keyway	y # of Pins	Keying	Hurricane Compliant
QDB2	82	626	S8	DBS	BF	6	KD	Н
	NOL	No Latch				SK		
	÷	••••					· · ·	it
	NOL	No Latch				SK		
	NR4	Narrow Radiu	s 2-3/4				-Construction	Keyed
	NR8							
	NS4	•••••••••••••••••••••••••••••••••••••••	······					1
	NS8	•••••••••••••••••••••••••••••••••••••••					•••••••••••••••••••••••••••••••••••••••	
			dius*				•••	
						70	•	Aaster Keyed
						ZB	Zero Bitted	
		•••••••••••••••••••••••••••••••••••••••	uare*					
				4785	ANSI 47%" x 11	4" Strike		
S8 Square 2-3/8			DBS			are		
				DBB	÷••••••			
					Deadbolt Str	ike 1½" x 2¾" Radi		
	Single Cy Single Cy Double C Inside Tur Indicator Classroor Key Cont	Inside Turnbolt Indicator Classroom SFIC Key Control ⁺ Series Function QDB2 82 QDB2 6A NOL NR4 NR8 NS4 NS8 RA R4 R4 R8 SA S4	Single CylinderSingle Cylinder SFICDouble Cylinder SFICInside TurnboltIndicatorClassroom SFICClassroom SFICKey Control*SeriesFunctionFinishQDB282625626SeriesFunctionFinishQDB2NOLNOLNOLNR4Narrow RadiuNS8Narrow SquarRAAdjustable RaR4R4Radius 2-3/4S4Square 2-3/4	Single Cylinder Single Cylinder SFIC Double Cylinder SFIC Inside Turnbolt 605 Bright Brass Indicator 613 Oil Rubbed Brom Classroom 619 Satin Nickel Classroom SFIC 625 Bright Chrome Key Control* 626 Satin Chrome Series Function Finish Deadbolt QDB2 82 626 S8 QDB2 NOL Neuser Neuser NOL NoL atch Neuser Neuser NS4 Narrow Radius 2-3/4 NS8 Narrow Square 2-3/4 NS8 Narrow Square 2-3/4 NS8 RAdjustable Radius* R4 Radius 2-3/4 R8 Radius 2-3/4 R8 Radius 2-3/4 Square 2-3/4	Single Cylinder Single Cylinder SFIC Double Cylinder SFIC 605 Bright Brass Indicator 605 Bright Brass Classroom SFIC 613 Oil Rubbed Bronze Classroom SFIC 619 Satin Nickel Classroom SFIC 626 Satin Chrome Key Control* 626 Satin Chrome Series Function Finish Deadbolt Strike QDB2 82 626 S8 DBS MQB2 82 626 S8 DBS NOL No Latch Nn Nn Nn Nn NS4 Narrow Square 2-3/8 RA	Single Cylinder BF Single Cylinder SFIC Bf Double Cylinder SFIC 605 Bright Brass Inside Turnbolt 605 Bright Brass SC Classroom 613 Oil Rubbed Bronze GA Classroom SFIC 626 Bright Chrome LA Key Control* 626 Satin Chrome LC Base Part Number Series Function Finish Deadbolt Strike Keyway QDB2 82 626 S8 DBS BF QDB2 NoL NoL NoL Keyway QDB2 82 626 S8 DBS BF QDB2 NoL NoL NoL NoL NoL NoL NOL No Latch NoL NS4 Narrow Square 2-3/8 NS4 NS4 <td< td=""><td>Single Cylinder Single Cylinder SFIC Double Cylinder SFIC Inside Turnbolt Indicator Classroom Classroom SFIC Rey Control* Series Function Function Finish Deadbolt Strike Key Control* Satin Chrome Classroom SFIC 625 Key Control* Satin Chrome Series Function Function Finish Deadbolt Strike Keyway # of Pins QDB2 82 626 Series Function Finish Deadbolt Strike Keyway Kob KA ODB2 DEADBOLT TABLE (New) 6A 6A -Way Adjustable NOL No Latch NR8 Narrow Radius 2-3/8 NS8 Narrow Square 2-3/8 RA Adjustable Radius* RA Adjustable Square* SA Square 2-3/8</td><td>Single Cylinder BF BEST"F" SFIC Double Cylinder SFIC 605 Bright Brass SMT Re-Key* Indicator 613 Oil Rubbed Bronze GA Yale "GA" Classroom SFIC 625 Bright Brass GA Yale "GA" Classroom SFIC 626 Satin Nickel GA Yale "GA" Classroom SFIC 626 Satin Chrome LA Sargent "LA" Key Control 626 Satin Chrome LC Less Cylinder Series Function Finish Deadbolt Strike Keyway # of Pins Keying QDB2 82 626 S8 DB5 BF 6 KD QDB2 626 S8 DB5 BF 6 KD QDB2 626 S8 DB5 BF 6 KD MBR NoL NoLatch SK Special Keying -Construction NR8 Narrow Radius 2-3/4 RA Adjustable Radius* -Garand Matter NS8 Narrow Square 2-3/8 Adjustable Radius* -Garand Matt</td></td<>	Single Cylinder Single Cylinder SFIC Double Cylinder SFIC Inside Turnbolt Indicator Classroom Classroom SFIC Rey Control* Series Function Function Finish Deadbolt Strike Key Control* Satin Chrome Classroom SFIC 625 Key Control* Satin Chrome Series Function Function Finish Deadbolt Strike Keyway # of Pins QDB2 82 626 Series Function Finish Deadbolt Strike Keyway Kob KA ODB2 DEADBOLT TABLE (New) 6A 6A -Way Adjustable NOL No Latch NR8 Narrow Radius 2-3/8 NS8 Narrow Square 2-3/8 RA Adjustable Radius* RA Adjustable Square* SA Square 2-3/8	Single Cylinder BF BEST"F" SFIC Double Cylinder SFIC 605 Bright Brass SMT Re-Key* Indicator 613 Oil Rubbed Bronze GA Yale "GA" Classroom SFIC 625 Bright Brass GA Yale "GA" Classroom SFIC 626 Satin Nickel GA Yale "GA" Classroom SFIC 626 Satin Chrome LA Sargent "LA" Key Control 626 Satin Chrome LC Less Cylinder Series Function Finish Deadbolt Strike Keyway # of Pins Keying QDB2 82 626 S8 DB5 BF 6 KD QDB2 626 S8 DB5 BF 6 KD QDB2 626 S8 DB5 BF 6 KD MBR NoL NoLatch SK Special Keying -Construction NR8 Narrow Radius 2-3/4 RA Adjustable Radius* -Garand Matter NS8 Narrow Square 2-3/8 Adjustable Radius* -Garand Matt

NOTES:

† Key control deadbolt only available with Re-Key cylinders.

* Re-Key available on QDB280. QDB288 is only available to order with Re-Key and

either SA or RA latches. SA and RA latches are not available on other deadbolts.

Example

If you ordered: QDB282 626 S8 DBS BF6 KD H


You would get: Grade 2 Double Cylinder Auxiliary Deadbolt, Satin Chrome, 2 ³/₈" Deadbolt Latch Square, Standard Deadbolt Strike, Standard "F" Keyway, Keyed Different, Hurricane Compliant.

.....

NOS

No Strike

QDB200 Series | Grade 2 | Standard Duty Auxiliary Deadbolts







619, 625, 626*

QDB285 Indicator

Available in: 605, 613,



QDB288 Key Control

List Price **Model/Series Functions** Case Qty 605, 613, 619, 625 626 QDB280 Single Cylinder 12 90.00 95.00 QDB281 Single Cylinder SFIC 12 152.00 158.00 QDB282 Double Cylinder 12 117.00 122.00 QDB283 **Double Cylinder SFIC** 12 179.00 185.00 **QDB284** Inside Turnbolt 20 43.00 48.00 QDB285 Indicator 12 71.00 76.00 QDB286 Classroom 12 94.00 99.00 Classroom SFIC 12 **QDB287** 156.00 162.00 QDB288† **Key Control** 12 100.00 106.00

	Options	Add
Н	Hurricane Compliant	5.20

NOTES:

[†] Key Control Deadbolt available with Re-key Cylinders only. Consult factory for lead times on 605, 625 finishes.

QDB200 Series | Grade 2 | Standard Duty Auxiliary Deadbolts

DEADBOLT OPTIONS (SPECIFY FINISH)

Order # With Lock		Description	Service Part #	Price With Lock	Service Part List Price
1 1⁄8″ X 2 1⁄4″ FA	CE PLATE, D				
	S4	2 3⁄4″ deadbolt - square corner	8Q00170	NC	13.00
000	R4	2 3⁄4″ deadbolt - radius corner	8Q00169	NC	13.00
9	S8	2 3⁄8″ deadbolt - square corner	8Q00168	NC	13.00
	R8	2 3⁄8″ deadbolt - radius corner	8Q00167	NC	13.00
1" X 2 1/4" FACE	PLATE, DEAI	DBOLT, UL (NARROW FACE)			
	NS4	2 3⁄4″ deadbolt - square corner	8Q00237	NC	13.00
0000	NR4	2 3⁄4″ deadbolt - radius corner	8Q00236	NC	13.00
0	NS8	2 3⁄8″ deadbolt - square corner	8Q00235	NC	13.00
	NR8	2 3⁄8″ deadbolt - radius corner	8Q00234	NC	13.00
6 WAY ADJUSTA	BLE LATCHE	S, DEADBOLT, UL (NARROW)			
	6A	1" square corner, 1" round corner and drive- in	8Q00482	Add 2.20	17.00
QDB288 KEY CO	NTROL LATO	CHES, 1" X 21⁄4" FACE PLATE, ADJUSTABLE	BACKSET, UL		
ST 1000	SA	Square corner adjustable deadbolt	8Q00451	NC	13.00
	RA	Round corner adjustable deadbolt	8Q00450	NC	13.00
WIDE FACE LATC	H FILLER				
		Wide face latch adaptor plate (converts 1″ latch face plate to 11⁄8″)	8Q00217	N/A	1.50
NO LATCH					
NOL		No Latch		Deduct 12.00	

QDB200 Series | Grade 2 | Standard Duty Auxiliary Deadbolts

STRIKE OPTIONS (SPECIFY FINISH)

Order With Lo		Description	Service Part #	Price With Lock	Service Part List Price
0	DBS	2 3⁄4″ x 11⁄8″ Standard Deadbolt Strike and Reinforcer	8Q00164	NC	4.40
	DBR	2 3⁄4″ x 11⁄8″ Standard Radius Deadbolt Strike and Reinforcer	8Q00530	NC	4.40
	478S	4 7/8″ x 11/4″ ANSI Strike	8Q00244	Add 2.80	7.60
	FLR	2 1⁄4″ Full Lip Round Corner Strike UL	8Q00316	NC	4.40
	FLS	2 1/4" Full Lip Square Corner Strike UL	8Q00317	NC	4.40
		Plastic Strike Box for QDB100 & QDB200 Series (DBS Strike only)	8Q00161	N/A	2.50
NO STRIKE		·			
NOS		No Strike		Deduct 4.00	

QDB200 Series | Grade 2 | Standard Duty Auxiliary Deadbolts

CYLINDER OPTIONS (SPECIFY FINISH)

Order # With Lock	Description	Service Part #	Price With Lock	Service Part List Price
RE-KEY CYL	INDERS			
	Re-Key Cylinder - QDB280	9Q0009-096	NC	22.00
SMT	Re-Key Cylinder - QDB288 Tenant Cylinder (Bottom)	9Q0009-117	NC	22.00
	Re-Key Cylinder - QDB288 Control Cylinder (Top)	9Q0009-098	NC	22.00
LESS CYLIN	LESS CYLINDER			
LC	Less Cylinder		Deduct 28.00	
	Less SFIC Cylinder		Deduct 63.00	

QDB200 Series | Grade 2 | Standard Duty Auxiliary Deadbolts

OTHER PARTS & SCREW PACKS

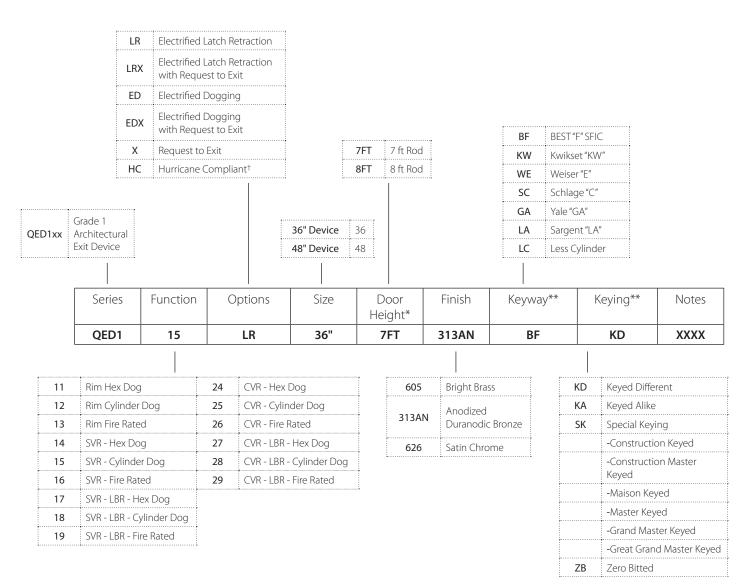
	Description	Service Part #	Service Part List Price
	Tailpiece for QDB100 & QDB200 Series Double Cylinder (Qty 2)	8Q00085	2.50
	Tailpiece and washer for Single Cylinder QDB100 & QDB200 Series	8Q00083	2.50
00	Spacer for Double Cylinder Deadbolt SFIC QDB100 & QDB200 Series (Specify finish)	8Q00082	2.50
oj j	Thick Door Pack for QDB200 Series Single Cylinder (1 3⁄4″- 2 1⁄4″) (Specify finish)	8Q00081	2.50
Jim 3	Thick Door Pack for QDB100 & QDB200 Series Double Cylinder (1 3/4"- 2 1/4") (Specify finish)	8Q00079	2.50
6	Thick Door Kit - Tailpiece and washer for Single Cylinder (1 3/4"- 21/4")	8Q00084	3.70
	Cylinder Screw QDB100 & QDB200 Series	8Q00086	2.50
	Screw Pack for T-Strike (Specifyfinish)	8Q00058	2.00
	Screw Pack for QDB200 Series Single Cylinder (Specifyfinish)	8Q00080	2.50
	Screw Pack for QDB100 & QDB200 Series Double Cylinder (Specify finish)	8Q00078	2.50
NO IMAGE	Indicator Emergency Key	8Q00531	2.80
	Re-Key Learn Tool	8Q00555	6.20

QDB200 Series | Grade 2 | Standard Duty Auxiliary Deadbolts

OTHER PARTS & SCREW PACKS

	Description	Service Part #	Service Part List Price
\bigcirc	Cylinder Cover for QDB288 Key Control	8Q00453	3.90
	Mounting screws for QDB288 Key Control	8Q00477	2.50
	Torque blade for QDB288 Key Control	8Q00476	2.50
	Gear assembly for QDB288 Key Control	8Q00474	7.40
	Screws for gear assembly for QDB288 Key Control	8Q00475	2.00
	Reset Cradle for Re-Key cylinders	8Q00484	44.00

QED100 Series | Grade 1 | Heavy Duty Exit Devices



* Applies to Vertical Rods only.

** Applies to Cylinder Dogged only.

+ HC is only available for QED111-QED116.

Example

.....

If you ordered: QED115 36" 7FT 313AN BF KD

You would get: Grade 1 Heavy Duty Architectural Surface Vertical Rod Exit Device with Cylinder

Dogging for a 7 Foot Door, in Anodized Duronodic Bronze finish. SFIC "F" Keyway, Keyed Different.

NOTE:

When ordering BF "F" SFIC Keyway also purchase cylinder 1E74C4RP3626 seperately (applies to all Exit/Trims products).

QED100 Series | Grade 1 | Heavy Duty Exit Devices



Model/Series	Functions	Style	Case Qty	List Price	
Model/Series	Functions	Style	Case Qty	626	605, 313AN
QED111	Rim - Hex Dog		1	978.00	1012.00
QED112	Rim - Cylinder Dog		1	978.00	1012.00
QED113	Rim - Fire Rated		1	1048.00	1082.00
QED114	SVR - Hex Dog	7FT	1	1278.00	1312.00
QED115	SVR - Cylinder Dog	7FT	1	1278.00	1312.00
QED116	SVR - Fire Rated	7FT	1	1359.00	1393.00
QED117	SVR Less Bottom Rod - Hex Dog	7FT	1	1254.00	1288.00
QED118	SVR Less Bottom Rod - Cylinder Dog	7FT	1	1254.00	1288.00
QED119	SVR Less Bottom Rod - Fire Rated	7FT	1	1325.00	1359.00
QED124	CVR - Hex Dog	7FT	1	1359.00	1393.00
QED125	CVR - Cylinder Dog	7FT	1	1359.00	1393.00
QED126	CVR - Fire Rated	7FT	1	1440.00	1474.00
QED127	CVR - LBR - Hex Dog	7FT	1	1325.00	1359.00
QED128	CVR - LBR - Cylinder Dog	7FT	1	1325.00	1359.00
QED129	CVR - LBR - Fire Rated	7FT	1	1411.00	1445.00

	Less Cylinder	List Price	
LC	Less Cylinder	Deduct 63.00	

	Options	Add
8FT	Vertical rod kit for 8FT door application	34.00
48″	48" Device (Consult factory for lead-time)	39.00
	Hurricane Compliant Rim	98.00
HC	Hurricane Compliant SVR	20.00

NOTES:

All LBR fire rated devices include a bottom fire bolt. Consult factory for lead times on 605 finish.

QED100 Series | Grade 1 | Heavy Duty Exit Devices

ELECTRIFIED OPTIONS (CONSULT FACTORY FOR LEAD TIMES)



Model #	Description	List Price Adder
QEDLR	Electrified Latch Retraction (LR) allows for the remote unlatching of exit devices. Continuous duty solenoids retract latches momentarily or for extended periods of time. Requires the use of power supply 8Q00312 or 8Q00313.	1001.00
QEDED	Electrified Dogging (ED) allows continuous latch retraction and dogging simultaneously. ED requires first time mechanical activation after which the push bar will continuously hold the push bar and latch retracted. When power is removed or interrupted from the device, the latch bolt will extend and push bar will release. Uses power supply 8Q00314 (on page 50)	845.00
QEDX	Request to Exit (X) is an SPDT (Single Pole Double Throw) switch which monitors the push bar of the exit device. The X switch can be used to activate a door alarm, control a magnetic locking device, shunt a door alarm or signal a control console when the push bar is depressed.	309.00
QEDLRX	Electrified Latch Retraction (LR) device with a Request to Exit (X) switch. Requires the use of power supply 8Q00312 or 8Q00313.	1278.00
QEDEDX	Electrified Dogging (ED) device with a Request to Exit (X) switch. Uses power supply 8Q00314 (on page 50)	1121.00

POWER SUPPLY OPTIONS (CONSULT FACTORY FOR LEAD TIMES)

Model #	Description	List Price Adder
8Q00312	312 Power supply for Electronic Latch Retraction Devices (LR/LRX)	
8Q00313		

Electrified Product Specifications

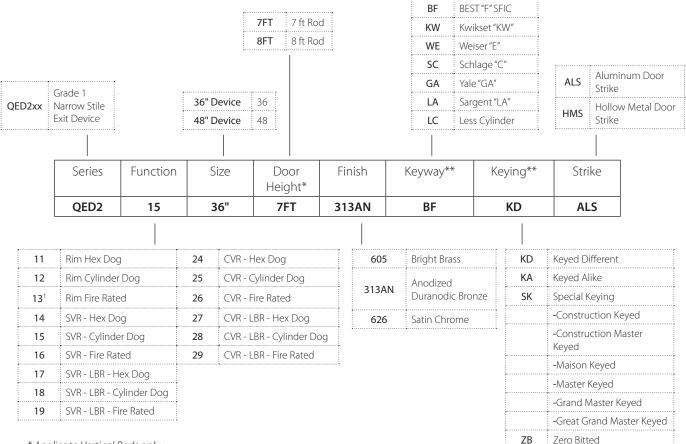
- Consult Factory for lead times
- Electrification prices should be added to price of device
- Continuous duty solenoids
- Lifetime warranty on exit device; 1 year warranty on electronic components
- LR or LRX requires power supply 8Q00312 or 8Q00313
- Minimum door width 36"
- LR and ED requires the removal of mechanical dogging mechanism
- Options can be used in any Hex Dog or Fire Rated QED 100 Series Device (How to order example: QED111LR 36"626)

Power Supply Specifications (10" x 10" x 4.25")

8Q00312

- Provides power for up to two LR or LRX devices
- Supplied with wiring diagram in detailed instructions
 - Automatic door operator interface
 - Independent control of single exit devices (one or two single doors) or sequential operation of two devices (pair of doors) field adjustable latch retraction time delay
 - 24VDC or 12 VDC auxiliary power, unfiltered & unregulated 8Q00313
 - Same as 8Q00312 with the addition of a day/night mode
 - Provides separate input for retracting one exit device or two exit devices sequentially without activating the auto door operator. While the latches are held retracted auto operator can be activated independently from a different output.

QED200 Series | Grade 1 | Heavy Duty Narrow Stile Exit Devices



* Applies to Vertical Rods only.

** Applies to Cylinder Dogged only.

† QED213 available with HMS strike only.

NOTES:

Rim devices with ALS Strike and SVR devices require minimum stile width of 2". Rim devices with HMS and CVR devices require minimum stile wide of 3.5". When ordering BF "F" SFIC Keyway also purchase cylinder 1E74C4RP3626 seperately (applies to all Exit/Trims products).

Example

If you ordered: QED215 36" 7FT 626 BF KD

You would get: Grade 1 Heavy Duty Narrow Stile Surface Vertical Rod Exit Device with Cylinder Dogging for a 7 Foot Door, in Brushed Chrome finish, SFIC "F" Keyway, Keyed Different.

QED200 Series | Grade 1 | Heavy Duty Narrow Stile Exit Devices



Model/Series	Functions	Style	Casa Otv	List Price	
wodel/series	Functions	Style	Case Qty	626	605, 313AN
QED211	Rim - Hex Dog		1	1019.00	1298.00
QED212	Rim - Cylinder Dog		1	1314.00	1360.00
QED213	Rim - Fire Rated		1	1324.00	1370.00
QED214	SVR - Hex Dog	7FT	1	1693.00	1738.00
QED215	SVR - Cylinder Dog	7FT	1	1753.00	1799.00
QED216	SVR - Fire Rated	7FT	1	1764.00	1809.00
QED217	SVR Less Bottom Rod - Hex Dog	7FT	1	1647.00	1693.00
QED218	SVR Less Bottom Rod - Cylinder Dog	7FT	1	1708.00	1753.00
QED219	SVR Less Bottom Rod - Fire Rated	7FT	1	1719.00	1764.00
QED224	CVR - Hex Dog	7FT	1	1755.00	1800.00
QED225	CVR - Cylinder Dog	7FT	1	1812.00	1861.00
QED226	CVR - Fire Rated	7FT	1	1826.00	1871.00
QED227	CVR - LBR - Hex Dog	7FT	1	1715.00	1761.00
QED228	CVR - LBR - Cylinder Dog	7FT	1	1777.00	1823.00
QED229	CVR - LBR - Fire Rated	7FT	1	1800.00	1832.00

	Less Cylinder	List Price
LC	Less Cylinder	Deduct 63.00

Options		Add
8FT	Vertical rod kit for 8FT door application	44.00
48″	48" Device (Consult factory for lead-time)	51.00

* QED213 available with HMS strike only.

NOTES:

All LBR fire rated devices include a bottom fire bolt.

Consult factory for lead times on 605 finish.

Rim devices with ALS Strike and SVR devices require minimum stile width of 2".

Rim devices with HMS and CVR devices require minimum stile wide of 3.5".

QED100/200 Series | Grade 1 | Heavy Duty Exit Devices

LATCH & ROD PARTS (SPECIFY FINISH)

	Description	Service Part #	List Price	
	Top Rod Latch for SVR & LBR - QED100/200 (requires screw pack 8Q00268 - see QED100/200 Other Parts & Screw Packs)	8Q00256	142.00	
	Top Rod Latch for CVR - QED100 (requires screw pack 8Q00278 - see QED100/200 Other Parts & Screw Packs)	8Q00271	142.00	
	Top Rod Latch for CVR - QED200 (requires screw pack 8Q00278 - see QED100/200 Other Parts & Screw Packs)	8Q00584	142.00	
	Bottom Rod Latch for SVR - QED100/200 (requires screw pack 8Q00268 - see QED100/200 Other Parts & Screw Packs)	8Q00257	142.00	
	Bottom Rod Latch for CVR - QED100 (requires screw pack 8Q00278 - see QED100/200 Other Parts & Screw Packs)	8Q00272	142.00	
	Bottom Rod Latch for CVR - QED200 (requires screw pack 8Q00278 - see QED100/200 Other Parts & Screw Packs)	8Q00585	142.00	
	Fire Latch for QED100/200 LBR Fire Rated * Can only be used with fire rated LBR devices.	8Q00279	76.00	
NO IMAGE	Bottom Rod for SVR - QED100/200 (requires screw pack 8Q00268 - see QED100/200 Other Parts & Screw Packs)	8Q00258	32.00	
NO IMAGE	Bottom Rod for CVR - QED100/200	8Q00280	32.00	
NO IMAGE	7'Top Rod for SVR & LBR - QED100/200	8Q00259	32.00	
NO IMAGE	7'Top Rod for CVR - QED100/200	8Q00281	32.00	
NO IMAGE	8'Top Rod for SVR & LBR - QED100/200	8Q00260	38.00	
NO IMAGE	8'Top Rod for CVR - QED100/200	8Q00282	38.00	
NO IMAGE	QED100/200 Series SVR & LBR, 7'Top Rod Cover Set (includes top rod and base plate) (requires screw pack 8Q00261 - see QED100/200 Other Parts & Screw Packs)	8Q00249	71.00	
NO IMAGE	QED100/200 Series SVR & LBR, 8'Top Rod Cover Set (includes cover and base plate) (requires screw pack 8Q00261 - see QED100/200 Other Parts & Screw Packs)	8Q00250	76.00	
NO IMAGE	QED100/200 Series SVR, Bottom Rod Cover Set (includes cover and base plate) (requires screw pack 8Q00261- see QED100/200 Other Parts & Screw Packs)	8Q00251	63.00	

QED100/200 Series | Grade 1 | Heavy Duty Exit Devices

STRIKE PARTS

	Description	Service Part #	List Price	
	Strike Kit for Rim Panic - QED100/200 (includes mounting hardware)	8Q00254	32.00	
	Strike Kit for Rim Fire Rated - QED100/200 (includes mounting hardware)	8Q00255	37.00	
	Double Door Strike Kit for Rim - QED111 & QED112 (includes mounting hardware)	8Q00269 8Q00247 8Q00273 8Q00248	63.00	
E.	Strike Kit for Top Latch for SVR Panic - QED100/200 (includes mounting hardware)		8Q00247	47.00
	Strike Kit for Top Latch for CVR Panic - QED100/200		47.00	
	Strike Kit for Top Latch for SVR Fire - QED100/200 (includes mounting hardware)		52.00	
	Strike Kit for Top Latch for CVR Fire - QED100/200	8Q00274	52.00	
	Strike Kit for Bottom Latch for SVR/CVR Panic - QED100/200 (includes mounting hardware)	8Q00265	47.00	
	Strike Kit for Bottom Latch for SVR/CVR Fire - QED100/200 (includes mounting hardware)	8Q00266	47.00	
0000	Strike Shim Kit for QED100/200 Series Rim Devices - 1 Piece	8Q00285	8.80	
	Blade Stop Strike For Aluminum Door Application - QED200	S988	116.00	

QED100/200 Series | Grade 1 | Heavy Duty Exit Devices

OTHER PARTS & SCREW PACKS

	Description	Service Part #	Qty	List Price
	QED100/200 Series End Cap (Specify finish)	8Q00264	1	35.00
	QED100/200 Series End Cap Bracket and Screw Pack	8Q00246	1	15.00
	QED100/200 Series SVR & LBR, Top & Bottom Latch Screw Pack (Specify finish)	8Q00268	1	21.00
HINN N N N N N N N N N N N N N N N N N N	QED100/200 Series SVR & LBR, Rod Cover Screw Pack	8Q00261	1	18.00
	QED100/200 Series SVR & LBR, Latch Cover Screw Pack (Specify finish)	8Q00262	1	7.60
	QED100/200 Series SVR, Rod Connector Kit (connects top & bottom rod to exit device))	8Q00263	1	21.00
	QED100/200 Series Sex Bolts (Qty 4) (Specify finish)	8Q00267	1	23.00
	QED100/200 Series LBR, Head Cap Plug (black)	8Q00270	1	7.60
000	QED100/200 Series Cylinder Mounting Kit for Cylinder Dog Devices (Specify finish)	8Q00252	1	35.00
	QED100/200 Series Hex Wrench for Hex Dog Devices	8Q00253	1	6.60
	Standard Cam for Mortise Cylinder	8Q00119	1	5.50
(Funning)	Cam Mounting Screws for Mortise Cylinders (Qty 2)	8Q00118	1	2.00
	QED100/200 Series CVR Rod Connector	8Q00275	1	21.00
	QED100/200 Series CVR-LBR Rod Connector	8Q00276	1	21.00
T	QED100/200 Series CVR Installation Jig	8Q00277	1	8.80
	QED100/200 Series CVR Latch Screw Pack	8Q00278	1	21.00

QED100/200 Series | Grade 1 | Heavy Duty Exit Devices

THICK DOOR KITS (TDK's)

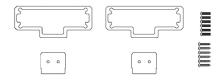
Thick door kits (TDK's) are used to extend the length of the exit trim spindle for non-standard $(1\frac{3}{4}^{u})$ thick doors. These kits include appropriate length exit trim spindles and fasteners.

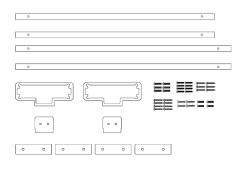


Trim	Door Thickness				
Irim	2″	2 1 /4″	2 1/2″	2 3⁄4″	List Price
QET130					
QET160	8Q00427	8Q00428	8Q00429	8Q00430	22.00
QET180					23.00
QET165	8Q00431	8Q00432	8Q00433	8Q00434	

GLASS BEAD KITS (GBK's) (SPECIFY FINISH)

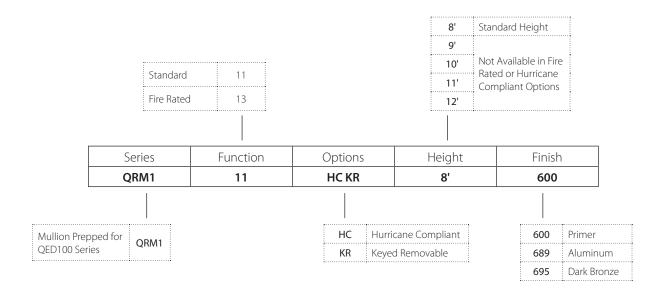
- Glass bead kits (GBK's) are used to shim exit devices off the face of a door with raised glass beads. Each kit contains (2) 1/8" shims
- (total clearance of $\,{}^{1}\!\!/_{4}$ ") and fasteners.
- Requires the use of a thick door kit (TDK) if using an exit device trim.
- Available finishes: 605, 313, 626





Part #	Part # Model Finishes		List Price
8Q00414	QED100 Rim and CVR Devices	605, 313AN, 626	75.00
8Q00415	8Q00415 QED100 SVR 7FT Device 605, 3		190.00
8Q00416	QED100 SVR 8FT Device	605, 313AN, 626	197.00
8Q00586	QED200 Rim and CVR Device	605	
8Q00546	QED200 Rim and CVR Device	313AN	106.00
8Q00547	QED200 Rim and CVR Device	626	
8Q00548	QED200 SVR 7FT Device	605	
8Q00549	QED200 SVR 7FT Device	313AN	241.00
8Q00550	QED200 SVR 7FT Device	626	
8Q00551	QED200 SVR 8FT Device	605	
8Q00552	QED200 SVR 8FT Device	313AN	241.00
8Q00553	QED200 SVR 8FT Device	626	

QRM100 Series | Grade 1 | Mullions



Example If you ordered: QRM111 HC KR 8' 600 You would get: Keyed Removable, Hurricane Compliant mullion, 8' height, with Primer finish. Prepped for QED100 Series strike.

QRM100 Series | Grade 1 | Mullions

Applications

Use with Rim Exit Devices on pairs of doors.

Product Specifications

- 2"x 3" (51 mm x 76 mm) steel mullion tube. ¹/₈" wall thickness.
- 2 x 3 (51 min x / 6 min) steer mailor tube. /8 wai theory
- Hurricane: 2" x 3" steel mullion tube. 5/16" wall thickness.
- Size: Standard for openings 8'0" high, field sizeable for openings less than 8'0". 9', 10', 11' & 12' also available and are field sizeable.
- Mullion is pre-prepped for QED100 Series Exit Devices
- Fire and Hurricane Rating 8' 0" high max.
- Available Finishes: Primer (600), Aluminum (689) and Dark Bronze (695)





QRM111 HC KR OR QRM113 HC KR

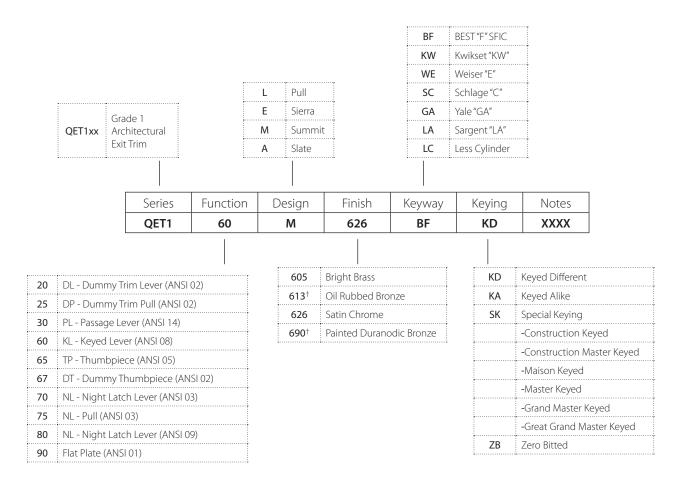
KEYED REMOVEABLE MULLIONS (CONSULT FACTORY FOR LEAD TIMES)

Order #	Order # Description -		t Price	
Order #			689, 695	
	Aullions include: Mullion Tube, Cap, Base, Fasteners. Cylinder not included. Keyed Removable Aullions utilize Standard Rim Cylinders. Reference Cylinders, Keys & Keying section for more details.			
QRM111 KR*	Hurricane Compliant Keyed Removable Mullion		1208.00	
QRM111 HC KR			1478.00	
QRM113 KR			1386.00	
QRM113 HC KR	Fire Rated, Hurricane Compliant, Keyed Removable Mullion	1511.00	1565.00	
	*NOTE: For heights greater than 8', add \$20 for each additional 12".			

REMOVEABLE MULLIONS (CONSULT FACTORY FOR LEAD TIMES)

Order #	Order # Description		rice	
Order #	Description	600	689, 695	
	Mullions include: Mullion Tube, Cap, Base, Fasteners			
QRM111 *	Removable Mullion	629.00	715.00	
QRM111 HC	Hurricane Compliant, Removable Mullion	895.00	983.00	
QRM113	Fire Rated, Removable Mullion	806.00	895.00	
QRM113 HC	Fire Rated, Hurricane Compliant, Removable Mullion	1076.00	1161.00	
	*NOTE: For heights greater than 8', add \$20 for each additional 12".			

QET100 Series | Grade 1 | Heavy Duty Exit Trims



⁺ 613 Finish available for lever escutcheon trims; 690 finish available for escutcheon pull trims



NOTE:

When ordering BF "F" SFIC Keyway also purchase cylinder 1E74C4RP3626 seperately (applies to all Exit/Trims products).

QET100 Series | Grade 1 | Heavy Duty Exit Trims

Escutcheon Trims Sierra (E) Available in: 605, 613**, 626

 Escutcheon Trims Summit (M)

 Available in: 605, 613**, 626

Model/Series	ies Functions Style Cylinder Type	Stula Culindar Tuna	Stula Culinder Tuna Otu	List Price	
model/Series	Functions	Style	Cylinder Type	Qty	605, 613, 626
QET120	Dummy Escutcheon Lever - ANSI 02	E/M/A	-	6	453.00
QET130	Passage Escutcheon Lever - ANSI 14	E/M/A	-	6	453.00
QET160	Keyed Escutcheon Lever (Classroom) - ANSI 08	E/M/A	Mortise	6	453.00
QET170*	Night Escutcheon Latch (Storeroom) - ANSI 03	E/M/A	Rim	6	453.00
QET180	Night Latch Escutcheon Latch (Storeroom) - ANSI 09	E/M/A	Mortise	6	453.00

	Less Cylinder	List Price
LC	Less Cylinder	Deduct 63.00

Escutcheon Trims Pull & Flat Plates



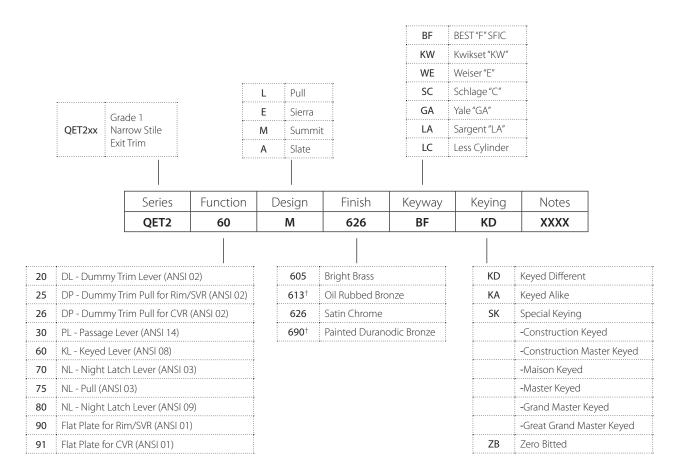
	Escutcheon Trims Pull & Flat Plates				
Model/Series	Functions	Style	Cylinder Type	Qty	605, 626, 690
QET125	Dummy Escutcheon Pull - ANSI 02	L	-	6	145.00
QET165*	Thumbpiece Escutcheon Pull - ANSI 05	L	Mortise	6	281.00
QET167	Dummy Thumbpiece Escutcheon Pull - ANSI 02	L	-	6	145.00
QET175*	Night Latch Escutcheon Pull - ANSI 03	L	Rim	6	145.00
QET190	Flat Escutcheon Plate - ANSI 01	L	-	6	85.00

NOTES:

* Not recommended for use on exit devices with vertical rods. ** 613 Finish trims match 313 finish exit devices. Consult factory for lead times on 605 finish.

62 Exit Devices & Trims

QET200 Series | Grade 1 | Heavy Duty Narrow Stile Exit Trims



⁺ 613 Finish available for lever escutcheon trims; 690 finish available for escutcheon pull trims

Example

If you ordered: QET260 M 626 BF KD

You would get: Grade 1 Escutcheon Trim Lever, Summit design, Satin Chrome Finish SFIC "F"

Keyway, Keyed Different. This Trim Matches to the QED200 Series Exit Devices

NOTE:

When ordering BF "F" SFIC Keyway also purchase cylinder 1E74C4RP3626 seperately (applies to all Exit/Trims products).

QET200 Series | Grade 1 | Heavy Duty Narrow Stile Exit Trims

C



Escutcheon Trims Sierra (E) Available in: 605, 613**, 626

Escutcheon Trims Summit (M) Available in: 605, 613**, 626



	Functions	Chula	Culinder True		List Price
Model/Series	Functions	Style	Cylinder Type	Qty	605, 613, 626
QET220	Dummy Escutcheon Lever - ANSI 02	E/M/A	-	6	471.00
QET230	Passage Escutcheon Lever - ANSI 14	E/M/A	-	6	471.00
QET260	Keyed Escutcheon Lever (Classroom) - ANSI 08	E/M/A	Mortise	6	532.00
QET270*	Night Escutcheon Latch (Storeroom) - ANSI 03	E/M/A	Rim	6	532.00
QET280	Night Latch Escutcheon Latch (Storeroom) - ANSI 09	E/M/A	Mortise	6	532.00

	Less Cylinder	List Price
LC	Less Cylinder	Deduct 63.00

Escutcheon Trims Pull & Flat Plates



QET225



Available in: 605, 626, 690



QET290

Escutcheon Trims Pull & Flat Plates					List Price	
Model/Series	Model/Series Functions Style Cylinder Type Qty					
QET225	Dummy Escutcheon Pull for Rim/SVR - ANSI 02	L	-	6	151.00	
QET226	Dummy Escutcheon Pull for CVR - ANSI 02	L	-	6	151.00	
QET275*	Night Latch Escutcheon Pull - ANSI 03	L	Rim	6	213.00	
QET290	Flat Escutcheon Plate for Rim/SVR - ANSI 01	L	-	6	90.00	
QET291	Flat Escutcheon Plate for CVR - ANSI 01	L	-	6	90.00	

QET275

NOTES:

* Not recommended for use on exit devices with vertical rods.

** 613 Finish trims match 313 finish exit devices.


Consult factory for lead times on 605 finish.

QET100/200 Series | Grade 1 | Heavy Duty Exit Trims

OTHER PARTS & SCREW PACKS

	Description	Service Part #	Qty	List Price
	QET100/200 Series Screw Pack and Square Pin for Escutcheon Trims	8Q00132	1	5.50
	QET100/200 Series Screw Pack for Pull Plates	8Q00134	1	1.40
000	QET100/200 Series Cylinder Mounting Kit (Specify finish)	8Q00135	1	27.00
	QET100/200 Series Cylinder Lock and Screw Packfor Thumb Piece Pulls - (Specify finish)	8Q00136	1	6.60
	QET100/200 Series Sex Nuts for Flat Plate - (Qty 2) (Specify finish)	or Flat Plate - (Qty 2) 8Q00139		6.60
	Rim Cylinder Tailpiece	8Q00140		2.50
	Rim Cylinder Tailpiece– Thick Door (Measures 2-3/8")	8Q00480		2.50
(0)	Standard Cam for Mortise Cylinder	ard Cam for Mortise Cylinder 8Q00119		5.50
()	Cam Mounting Screws for Mortise Cylinders (Qty 2) 8Q00118		1	2.00
NOIMAGE	Rim Cylinder Retaining Cup	8Q00529	1	5.50

QED300 Series | Grade 1 | Standard Duty Exit Devices



Example

If you ordered: QED315 36" 7FT 689 BF KD

You would get: Grade 1 Standard Duty Surface Vertical Rod Exit Device 36", with Cylinder Dogging

for a 7 Foot Door, in Painted Aluminum finish. SFIC "F" Keyway, Keyed Different.

NOTE:

When ordering BF "F" SFIC Keyway also purchase cylinder 1E74C4RP3626 seperately (applies to all Exit/Trims products).

QED300 Series | Grade 1 | Standard Duty Exit Devices

Standard Duty Exit Device

Available in: 689 & 690



Model/Series	Series Functions	Stulo	Core Otre	List Price
Model/Series	Functions	Style	Case Qty	689, 690
QED311	Rim - Hex Dog		4	291.00
QED312	Rim - Cylinder Dog		4	291.00
QED313	Rim - Fire Rated		4	393.00
QED314	Surface Vertical Rod - Hex Dog	7FT	4	473.00
QED315	Surface Vertical Rod - Cylinder Dog	7FT	4	473.00
QED316	Surface Vertical Rod - Fire Rated	7FT	4	609.00
QED317	Surface Vertical Rod Less Bottom Rod - Hex Dog	7FT	4	460.00
QED318	Surface Vertical Rod Less Bottom Rod - Cylinder Dog	7FT	4	460.00
QED319*	Surface Vertical Rod Less Bottom Rod - Fired Rated	7FT	4	609.00

	Less Cylinder	
LC	Less Cylinder	Deduct 49.00

	Trim Options	
8FT	8FT Vertical rod kit for 8FT door application	
48″	48" Device	Add 20.00

NOTES:

*QED319 Includes Bottom Fire Latch.

QED300 Series | Grade 1 | Standard Duty Exit Devices

LATCH & ROD PARTS (SPECIFY FINISH)

	Description	Service Part #	List Price
•	Top Rod Latch for SVR & LBR - QED314-QED319 (requires screw pack 8Q00130 - see QED300 Other Parts & Screw Packs)	8Q00111	104.00
	Bottom Rod Latch for SVR - QED314 & QED315 (requires screw pack 8Q00130 - see QED300 Other Parts & Screw Packs)	8Q00112	104.00
	Bottom Rod Latch for SVR Fire Rated - QED316 (requires screw pack 8Q00130 - see QED300 Other Parts & Screw Packs)	8Q00113	104.00
	Fire Latch for QED319 SVR-LBR-Fire Rated *Can only be used with Fire Rated LBR devices.	8Q00279	76.00
	Top Rod for SVR & LBR - QED314 - QED319 (7 Foot)	8Q00114	35.00
	Top Rod for SVR & LBR - QED314 - QED319 (8 Foot)	8Q00115	41.00
	Bottom Rod for SVR - QED314, QED315, QED316	8Q00116	35.00

QED300 Series | Grade 1 | Standard Duty Exit Devices

STRIKE PARTS

	Description	Service Part #	List Price
	Strike for Rim Panic - QED311 & QED312 (includes mounting hardware)	8Q00120	24.00
	Strike for Rim Fire Rated - QED313 (includes mounting hardware)	8Q00121	24.00
	Double Door Strike for Rim Panic - QED311 & QED312 (includes mounting hardware)	8Q00208	62.00
	Strike for Top Latch for SVR & LBR - QED314 - QED319 (includes mounting hardware)	8Q00128	24.00
	Strike for Bottom Latch for SVR - QED314, QED315 & QED316 (includes mounting hardware)	8Q00127	24.00
000	Strike Shim Kit for Rim Devices - 1 piece (2 3⁄8 " Backset for QED300 series)	8Q00285	8.80
	Strike Shim Kit for Rim Devices - 4 piece (2 3⁄4″ Backset for QED300 series)	8Q00286	24.00

QED300 Series | Grade 1 | Standard Duty Exit Devices

OTHER PARTS & SCREW PACKS

	Description	Service Part #	Qty	List Price
	QED300 Series Rim, Head Cap (Specify finish)	8Q00109	1	48.00
	QED300 Series SVR, Head Cap (Specify finish)	8Q00110	1	48.00
(0)	Standard Cam for Mortise Cylinder	8Q00119	1	5.50
	Cam Mounting Screws for Mortise Cylinders (Qty 2)	8Q00118	1	2.00
	QED300 Series Cylinder Mounting Kit for Cylinder Dog Device - QED312, QED315 & QED318 (Specify finish)	8Q00122	1	24.00
	QED300 Series LBR, Head Cap Plug (black)	8Q00117	1	2.00
	QED300 Series Hex Wrench for Hex Dog Devices - QED311, QED314 & QED317	8Q00124	1	2.00
().).).).).).).).).).	QED300 Series Device Mounting Screw Pack	8Q00125	1	5.50
	QED300 Series SVR & LBR, Rod Holder Brackets and Screw Pac- QED314 - QED319 (Specify finish)	8Q00126	1	5.50
Januar - Jan	QED300 Series SVR & LBR, Top & Bottom Latch Screw Pac (Specify finish)	8Q00130	1	5.50
	QED300 Series Sex Bolts (Qty 4) (Specify finish)	8Q00131	1	6.60
90 90	QED300 Series End Cap (Specify finish)	8Q00123	1	24.00

QED300 Series | Grade 1 | Standard Duty Exit Devices

THICK DOOR KITS (TDK's)

Thick door kits (TDK's) are used to extend the length of the exit trim spindle for non-standard (1³/₄") thick doors. These kits include appropriate length exit trim spindles and fasteners.





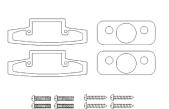
Trim		Door Th	ickness		List Price
Inim	2″	2 1/4″	2 1/2″	2 3/4″	List Price
QET330					
QET360	8Q00419	8Q00420	8Q00421	8Q00422	21.00
QET370					21.00
QET365	8Q00423	8Q00424	8Q00425	8Q00426	

GLASS BEAD KITS (GBK's) (SPECIFY FINISH)

- Glass bead kits (GBK's) are used to shim exit devices off the face of a door with raised glass beads. Each kit contains (2) ¹/₈" shims (total clearance of ¹/₄") and fasteners.

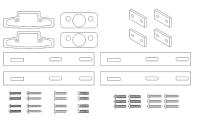
- Requires the use of a thick door kit (TDK) if using an exit device trim.

- Available finishes: 689, 690



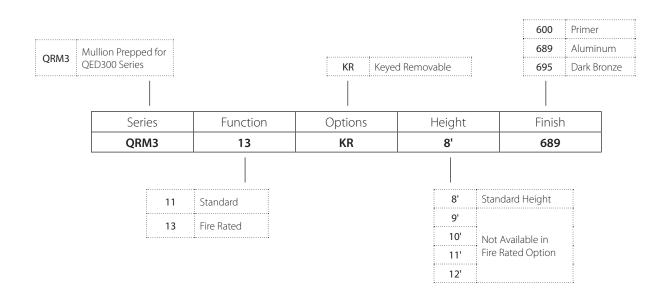
(Januara) (Januara)

......



Part #	Device Type	Model	Finishes	List Price
8Q00411	RIM	QED311, QED312, QED313	C00 8 C00	45.00
8Q00412	SVR	QED314, QED315, QED316	689 & 690	62.00

QRM300 Series | Grade 1 | Mullions



Example

•

If you ordered: QRM313 KR 8' 689

You would get: Keyed Removable, Fire Rated mullion, 8' height, with Aluminum finish. Prepped for QED300 Series strike.

QRM300 Series | Grade 1 | Mullions

Applications

Use with Rim Exit Devices on pairs of doors.

Product Specifications

• 2"x 3" (51 mm x 76 mm) steel mullion tube. ½" wall thickness.

- Size: Standard for openings 8'0" high, field sizeable for openings less than 8'0".
- 9', 10', 11' & 12' also available and are field sizeable.
- Mullion is pre-prepped for QED300 Series Exit Devices.

• Fire Rating 8' 0" high max.

• Available Finishes: Primer (600), Aluminum (689) and Dark Bronze (695)



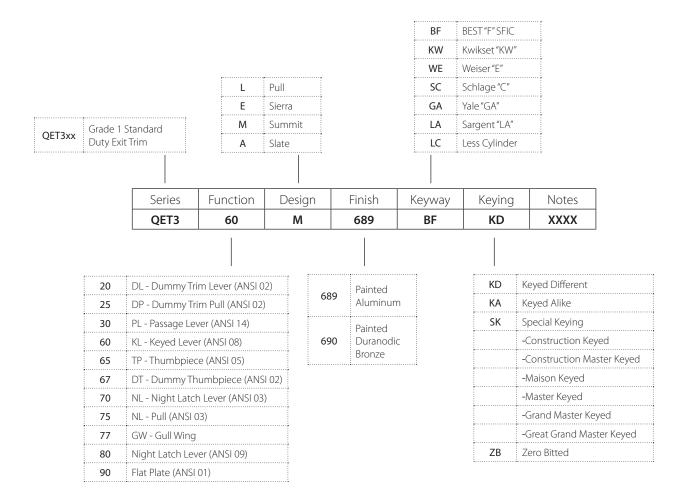
KEYED REMOVABLE MULLIONS (CONSULT FACTORY FOR LEAD TIMES)

Order #	Description	List Price		
Order #	Description	600	689,695	
	Mullions include: Mullion Tube, Cap, Base, Fasteners. Cylinder not included. Keyed Removable Mullions utilize Standard Rim Cylinders. Reference Cylinders, Keys & Keying section for more details.			
QRM311 KR*	Keyed Removable Mullion	1076.00	1208.00	
QRM313 KR	Fire Rated, Keyed Removable Mullion	1295.00	1386.00	
*NOTE: For heights greater than 8', add \$17 for each additional 12".				

REMOVABLE MULLIONS (CONSULT FACTORY FOR LEAD TIMES)

Order #	Description	List Price		
Order #	Description	600	689,695	
	Mullions include: Mullion Tube, Cap, Base, Fasteners.			
QRM311 *	Removable Mullion	629.00	715.00	
QRM313	Fire Rated, Removable Mullion	806.00	895.00	
*NOTE: For heights greater than 8', add \$17 for each additional 12".				

QET300 Series | Grade 1 | Standard Duty Exit Trims



Example

......

If you ordered: QET360 M 689 BF KD

You would get: Grade 1 Escutcheon Trim Lever, Summit design, Aluminum Finish SFIC "F" Keyway, Keyed Different. This Trim Matches to the QED300 Series Exit Devices

NOTE:

When ordering BF "F" SFIC Keyway also purchase cylinder 1E74C4RP3626 seperately (applies to all Exit/Trims products).

QET300 Series | Grade 1 | Standard Duty Exit Trims

Escutcheon Trims Sierra (E) Available in: 689, 690



Escutcheon Trims Summit (M)

Available in: 689, 690

Model/Series	Functions	Style	Cylinder Type	Qty	List Price
Model/Series	Functions	Style	Cylinder Type	Qty	689, 690
QET320	Dummy Escutcheon Lever - ANSI 02	E/M/A	-	12	205.00
QET330	Passage Escutcheon Lever - ANSI 14	E/M/A	-	12	205.00
QET360	Keyed Escutcheon Lever (Classroom) - ANSI 08	E/M/A	Mortise	12	205.00
QET370*	Night Latch Escutcheon Latch (Storeroom) - ANSI 03	E/M/A	Mortise	12	205.00
QET380	Night Latch Escutcheon Latch (Storeroom) - ANSI 09	E/M/A	Mortise	12	269.00

NOTES:

* Not recommended for use on exit devices with vertical rods.

	Less Cylinder		
LC	Less Cylinder	Deduct 63.00	







Dummy Pull QET325



Dummy Thumb Piece QET367

Night Latch Pull QET375

Gull Wing Pull QET377

Flat Plate QET390

Available in: 689, 690

Model/Series	Functions Style Cylinder Type		Cylinder Type	Qty	List Price 689, 690
QET325	Dummy Escutcheon Pull - ANSI 02	L		12	95.00
QET365*	Thumb Piece Escutcheon Pull - ANSI	L	Mortise	12	228.00
QET367	Dummy Thumb Piece Escutcheon Pull - ANSI 02	L		12	95.00
QET375*	Night Latch Escutcheon Pull - ANSI 03	L	Rim	12	95.00
QET377	Gull Wing Escutcheon Pull	L	Rim	12	39.00
QET390	Flat Escutcheon Plate - ANSI 01	L		12	51.00

NOTES:

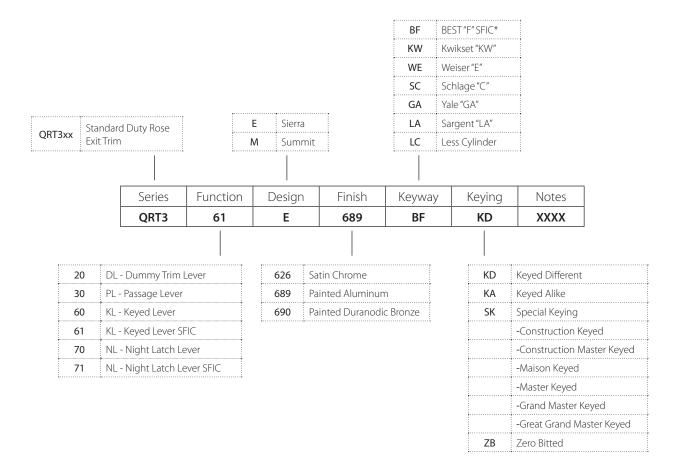
* Not recommended for use on exit devices with vertical rods.

QET300 Series | Grade 1 | Standard Duty Exit Trims

OTHER PARTS & SCREW PACKS

	Description	Service Part #	Qty	List Price
at at	QET300 Series Screw Pack for Pull Plates - QET325 & QET375	8Q00134	1	1.40
$\bigcirc \cdots \\$	QET300 Series Cylinder Lock and Screw Pack for Thumb Piece Pulls - QET365	8Q00136	1	6.10
	QET300 Series Screw Pack, Cylinder Mounting Hardware & Square Pin for Escutcheon Trims - QET360, QET370, QET380	8Q00137	1	9.80
	QET300 Series Screw Pack & Square Pin for Escutcheon Trims - QET320 & QET330	8Q00206	1	5.50
09	QET300 Series Cylinder Collar (Specify finish)	8Q00138	1	26.00
	QET300 Series Sex Nuts for Flat Plate - QET390 (Qty 2) (Specify finish)	8Q00139	1	6.60
	Rim Cylinder Tailpiece	8Q00140	1	2.50
	Rim Cylinder Tailpiece– Thick Door (Measures 2-3/8")	8Q00480	1	2.50
	Standard Cam for Mortise Cylinder	8Q00119	1	5.50
	Cam Mounting Screws for Mortise Cylinders (Qty 2)	8Q00118	1	2.00
NO IMAGE	Rim Cylinder Retaining Cup	8Q00529	1	5.50

QRT300 Series | Grade 1 | Standard Duty Round Rose Exit Trims



* BEST "F" SFIC only on QRT 361 and QRT 371.

Example

If you ordered: QRT361 E 689 BF KD

You would get: Standard Duty Keyed Lever Round Rose Trim, Sierra Lever, Painted Aluminum Finish, SFIC "F" Keyway, Keyed Different. This Trim Matches to the QED300 Series Exit Devices

QRT300 Series | Grade 1 | Standard Duty Round Rose Exit Trims

Round Rose Trims Summit (M)

. .

Available in: 689, 690





Model / Series	Functions	Stulo	Casa Oty	List Price	List Price
Model / Series		Style	Case Qty	626	689, 690
QRT320	Dummy Lever	E/M	12	174.00	131.00
QRT330	Passage Lever	E/M	12	174.00	131.00
QRT360	Keyed Lever (Classroom)	E/M	12	221.00	177.00
QRT361	Keyed Lever SFIC (Classroom)	E/M	12	283.00	240.00
QRT370	Night Latch Lever (Storeroom)	E/M	12	221.00	177.00
QRT371	Night Latch Lever SFIC (Storeroom)	E/M	12	283.00	240.00

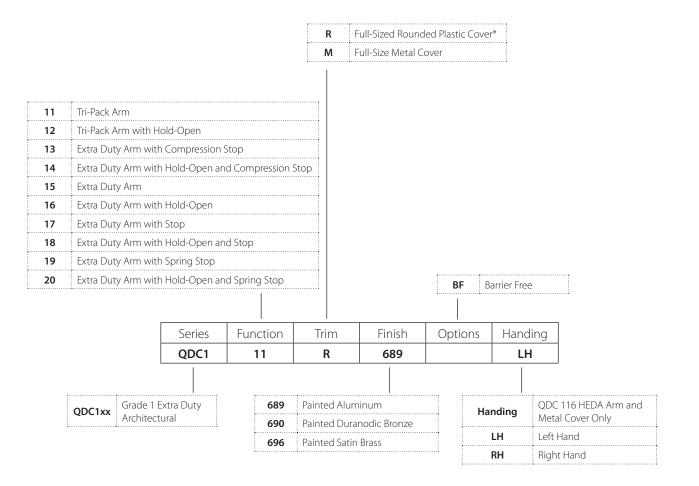
QRT300 Series | Grade 1 | Standard Duty Round Rose Exit Trims

OTHER PARTS & SCREW PACKS

	Description	Service Part #	Qty	List Price
	Tailpiece QRT300 Series	8Q00073	1	2.50
	Screw pack for QRT300 series trims (Specify finish)	8Q00219	1	2.50
000	Strike shim kit for rim devices- 1 piece (2 3⁄8″ Backset for QED300 series)	8Q00285	1	8.80
(a)	Strike shim kit for rim devices - 4 piece (2 3⁄4″ Backset for QED300 series)	8Q00286	1	24.00

	Less Cylinder	List Price
	Less Cylinder	Deduct 22.00
LC	Less SFIC Cylinder	Deduct 63.00

QDC100 Series | Grade 1 | Extra Duty Door Closers



* R - Ships standard

NOTES:

Sex nuts and self tapping screws come standard with QDC100 series door closers.

Example

If you ordered: QDC111 R 689

You would get: Grade 1 Extra Duty Closer - Full Adjustable (Sized 1-6),

- Tri-pack Arm with Both Delayed Action & Back Check
- Standard, Round Plastic Cover, Sex Nuts, Self Tapping Screws, Painted Aluminum finish

QDC100 Series | Grade 1 | Extra Duty Door Closers



Tri-Pack Arm

Available in: 689, 690 & 696

Madel/Certies	Functions	Otre	List Price
Model/Series	Functions	Qty	689, 690 & 696
QDC111	Tri-Pack Arm	3	336.00
QDC112	Tri-Pack Arm with Hold-Open	1	382.00
QDC113	Extra Duty Arm with Compression Stop	1	393.00
QDC114	Extra Duty Arm with Hold-Open and Compression Stop	1	421.00
QDC115	Extra Duty Arm	1	393.00
QDC116	Extra Duty Arm with Hold-Open	1	421.00
QDC117	Extra Duty Arm with Stop	1	455.00
QDC118	Extra Duty Arm with Hold-Open and Stop	1	480.00
QDC119	Extra Duty Arm with Spring Stop	1	559.00
QDC120	Extra Duty Arm with Hold Open and Spring Stop	1	585.00

	Order With Closer	Description	With Closer	Service Part #	List Price
	SN	Sex Nuts (Qty 4) (Specify finish)	NC	8Q00097	6.60
	S/TAP	Self Tapping Screws (Specify Finish)	NC	8Q00436	19.00
	М	QDC100 Series Metal Cover - RH	Add 74.00	8Q01140	74.00
	М	QDC100 Series Metal Cover - LH	Add 74.00	8Q01141	74.00
		Rounded Plastic Cover 689		8Q00540	
NO IMAGE	R	Rounded Plastic Cover 690	NC	8Q00541	36.40
		Rounded Plastic Cover 696		8Q00542	

NOTES:

Consult factory for lead times on Barrier Free (BF) closers and on 696 finish.

QDC100 Series | Grade 1 | Extra Duty Door Closers

OTHER PARTS & SCREW PACKS (SPECIFY FINISH)

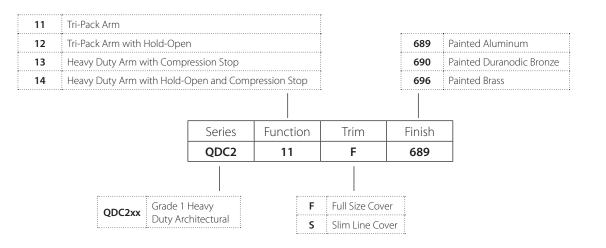
	Description	Service Part #	Qty	List Price
CI CO	Tri-Pack Arm (requires screw pack 8Q00457)	8Q00462	1	63.00
	Tri-Pack Arm with Hold-Open (requires screw pack 8Q00458)8Q0046.		1	121.00
	Extra Duty Arm with Compression Stop (requires screw pack 8Q00459)	8Q00464	1	135.00
	Extra Duty Arm with Hold-Open and Compression Stop (requires screw pack 8Q00459)	8Q00465	1	150.00
	Extra Duty Arm (requires screw pack 8Q00460)	8Q00466	1	135.00
	Extra Duty Arm with Hold-Open - Right Hand (requires screw pack 8Q00460)	8Q00467	1	150.00
	Extra Duty Arm with Hold-Open - Left Hand (requires screw pack 8Q00460)	8Q00468	1	150.00
	Extra Duty Arm with Stop (requires screw pack 8Q00459)	8Q01142	1	172.00
	Extra Duty Arm with Hold-Open and Stop (requires screw pack 8Q00459)	8Q01143	1	191.00
	QDC100 Series Plastic Cover	8Q00461	1	31.00
	Mounting Screw Pack for QDC100 Series	8Q00456	1	19.00
	Screw Pack for QDC111 Tri-Pack Arm	8Q00587	1	19.00
	Screw Pack for QDC112 Tri-Pack Arm with Hold-Open	8Q00458	1	9.80
	Screw Pack for QDC113 Extra Duty Arm with Hold-Open & QDC114 Extra Duty Arm with Hold-Open and Compression Stop	8Q00459	1	9.80
	Screw Pack for QDC115 Extra Duty Arm & QDC116 Extra Duty Arm with Hold-Open	8Q00460	1	9.80
(; ; ; ; ; ; ; ; ; ; ; ; ; ; ; ; ; ; ;	QDC100 Drop Plate Kit - Pull Side, Regular Arm (requires screw pack 8Q00473)	8Q00469	1	45.00
	QDC100 Drop Plate Kit - Push Side, Top Jamb (requires screw pack 8Q00473)	8Q00470	1	45.00
· · · · · · · · · · · · · · · · · · ·	QDC100 Drop Plate Kit - Push Side, Parallel Arm (requires screw pack 8Q00473)	8Q00471	1	45.00
\$0. ; ;	QDC100 Drop Plate Kit - Push Side, Top Jamb (requires screw pack 8Q00473)	8Q00472	1	45.00
	Screw Pack for QDC100 Drop Plates	8Q00473	1	2.50

QDC100 Series | Grade 1 | Extra Duty Door Closers

OTHER PARTS & SCREW PACKS (SPECIFY FINISH)

	Description	Service Part #	Qty	List Price
NO IMAGE	Spring Stop Only for Retrofit on QDC113, 114, 117, 118 in Finish 689	8Q00584	1	124.00
NO IMAGE	Spring Stop Only for Retrofit on QDC113, 114, 117, 118 in Finish 690	8Q00585	1	124.00
NO IMAGE	Spring Stop Only for Retrofit on QDC113, 114, 117, 118 in Finish 696	8Q00586	1	124.00
NO IMAGE	Extra Duty Arm with Spring Stop in Finish 689	8Q00534	1	254.00
NO IMAGE	Extra Duty Arm with Spring Stop in Finish 690	8Q00535	1	254.00
NO IMAGE	Extra Duty Arm with Spring Stop in Finish 696	8Q00536	1	254.00
NO IMAGE	Extra Duty Arm with Hold-Open and Spring Stop in Finish 689	8Q00537	1	269.00
NO IMAGE	Extra Duty Arm with Hold-Open and Spring Stop in Finish 690	8Q00538	1	269.00
NO IMAGE	Extra Duty Arm with Hold-Open and Spring Stop in Finish 696	8Q00539	1	269.00

QDC200 Series | Grade 1 | Heavy Duty Door Closers



NOTES: Sex nuts and self tapping screws come standard with QDC200 series door closers.

Example

If you ordered: QDC211 F 689

You would get: Grade 1 Heavy Duty Slim line Non-Hold Open Door Closer - Full Adjustable (Sized 1-6), Tri-packed Arms with Both Delayed Action & Back Check Standard, Full Sized cover, Painted Aluminum finish, Sex Nuts and Self Tapping Screws

.....

QDC200 Series | Grade 1 | Heavy Duty Door Closers



Model / Series	Functions	0.5%	List Price
Model / Series	Functions	Qty	689, 690 & 696
QDC211	Tri-Pack Arm	б	258.00
QDC212	Tri-Pack Arm with Hold-Open	6	303.00
QDC213	Heavy Duty Arm with Compression Stop	3	370.00
QDC214	Heavy Duty Arm with Hold-Open and Compression Stop	3	398.00

Order with	Description	With Closer	Comico Dout #	List Price
Closer	Description	689, 690 & 696	Service Part #	689, 690 & 696
F	Full Size Cover (Specify Finish)	NC	8Q00094	23.00
S	Slim Cover (Specify Finish)	NC	8Q00096	54.10
SN	Sex Nuts (Qty 4) (Specify Finish)	NC	8Q00097	6.60
S/TAP	Self Tapping Screws (Qty 8) (Specify Finish)	NC	8Q00436	19.00

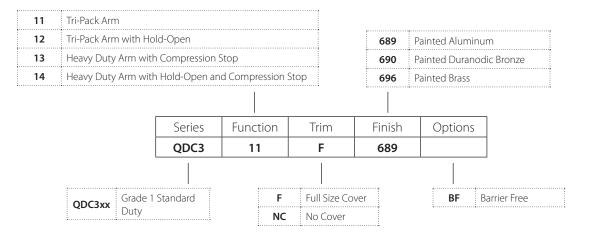
NOTES: Consult factory for lead times on 696 finish.

QDC200 Series | Grade 1 | Heavy Duty Door Closers

OTHER PARTS & SCREW PACKS (SPECIFY FINISH)

	Description	Service Part #	Qty	List Price
The second second	QDC200 Series Plastic Installation Template	8Q00454	1	39.00
	Tri-Pack Arm (requires screw pack 8Q00100)	8Q00087	1	48.00
	Tri-Pack Arm with Hold-Open (requires screw pack 8Q00099)	8Q00088	1	94.00
	Heavy Duty Arm with Compression Stop (requires screw pack 8Q00098)	8Q00089	1	107.00
	Heavy Duty Arm with Hold-Open and Compression Stop (requires screw pack 8Q00098)	8Q00090	1	120.00
	Pinion Cap - QDC200 Series	8Q00092	1	6.60
e e	Parallel Arm Bracket (requires screw pack 8Q00102)	8Q00093	1	8.80
11/1/21	Screw Pack for QDC213 Heavy Duty Arm with Compression Stop & QDC214 Heavy Duty Arm with Hold-Open and Compression Stop	8Q00098	1	5.50
	Screw Pack for QDC212 Tri-Pack Arm with Hold Open	8Q00099	1	5.50
nn en nreenn	Mounting Screw Pack for QDC200 Series	8Q00100	1	5.50
	Screw Pack for Parallel Arm Bracket	8Q00102	1	5.50
	Self Tapping Screw Pack (Qty 8)	8Q00436	1	19.00
	Small Drop Plate Kit for QDC200 Series, Pull & Push (2.44" x 12.97") Top Jamb & Regular Arm	8Q00105	1	40.00
	Large Drop Plate Kit for QDC200 Series, Pull & Push (3.47" x 12.97") Top Jamb & Regular Arm	8Q00106	1	40.00
	Small Drop Plate Kit for QDC200 Series, Push (2.94" x 12.97") Parallel Arm	8Q00107	1	40.00
	Large Drop Plate Kit for QDC200 Series, Push Parallel Arm	8Q00108	1	40.00

QDC300 Series | Grade 1 | Standard Duty Door Closers



NOTES: Sex nuts and self tapping screws come standard with QDC300 series door closers.

Example If you ordered: QDC311 F 689 You would get: Grade 1 Standard Duty Non-Hold Open Door Closer - Full Adjustable (Sized 1-6), Tri-packed Arms with Both Delayed Action & Back Check Standard, Full Sized cover, Painted Aluminum finish, Sex Nuts and Self Tapping Screws

QDC300 Series | Grade 1 | Standard Duty Door Closers



Model / Series	Functions	Otv	List Price
Model / Series	Functions	Qty	689, 690 & 696
QDC311	Tri-Pack Arm	6	213.00
QDC312	Tri-Pack Arm with Hold-Open	6	258.00
QDC313	Heavy Duty Arm with Compression Stop	3	330.00
QDC314	Heavy Duty Arm with Hold-Open and Compression Stop	3	353.00

Order Wi	th Closer	Description	With Closer	Service Part #	List Price
	F	Full Size Cover (Specify finish)	Add 23.00	8Q00095	23.00
	SN	Sex Nuts (Qty 4) (Specify finish)	NC	8Q00097	6.60
	S/TAP	Self Tapping Screws (Qty 8)	NC	8Q00436	19.00

NOTES:

Consult factory for lead times on Barrier Free (BF) closers and on 696 finish.

QDC300 Series | Grade 1 | Standard Duty Door Closers

OTHER PARTS & SCREW PACKS (SPECIFY FINISH)

	Description	Service Part #	Qty	List Price
and the second second	QDC300 Series Plastic Installation Template	8Q00455	1	39.00
OT THE REAL PROPERTY OF	Tri-Pack Arm (requires screw pack 8Q00100)	8Q00087	1	48.00
	Tri-Pack Arm with Hold-Open (requires screw pack 8Q00099)	8Q00088	1	94.00
	Heavy Duty Arm with Compression Stop (requires screw pack 8Q00098)	8Q00089	1	107.00
	Heavy Duty Arm with Hold-Open and Compression Stop (requires screw pack 8Q00098)	8Q00090	1	120.00
	Pinion Cap - QDC300 Series	8Q00092	1	6.60
	Parallel Arm Bracket (requires screw pack 8Q00102)	8Q00093	1	8.80
11//////////	Screw Pack for QDC313 Dead Stop (Cush) Arm & QDC314 Dead Stop (Cush) Arm Hold-Open	8Q00098	1	5.50
	Screw Pack for QDC312 Hold-Open Arm	8Q00099	1	5.50
	Mounting Screw Pack for QDC300 Series	8Q00100	1	5.50
	Screw Pack for Parallel Arm Bracket	8Q00102	1	5.50
	Self tapping screw pack (Qty 8)	8Q00436	1	19.00
	Small Drop Plate Kit for QDC300 Series, (2.38" x 9.76")	8Q00103	1	40.00
	Large Drop Plate Kit for QDC300 Series, (3.27" x 9.76")	8Q00104	1	40.00

- in angli in	& Measurements				Case Bo	DX	Unit Box			
Product	Function	Unit Weight	Case Qty	Pallet Qty	Length	Width	Height	Length	Width	Height
QCL100 SERIES - G	SRADE 1 CYLINDRICAL LOCKS									
QCL120	Dummy	1.55	12	432	14	11.75	7.5	6.75	3.75	3.25
QCL130	Passage	4.7	6	192	15.5	12.5	10.25	7.5	9.75	4
QCL135	Communicating	4.8	6	192	15.5	12.5	10.25	7.5	9.75	4
QCL140	Privacy	4.8	6	192	15.5	12.5	10.25	7.5	9.75	4
QCL150	Entry	5	6	192	15.5	12.5	10.25	7.5	9.75	4
QCL151	Entry SFIC	5	6	192	15.5	12.5	10.25	7.5	9.75	4
QCL160	Classroom	5	6	192	15.5	12.5	10.25	7.5	9.75	4
QCL161	Classroom SFIC	5	6	192	15.5	12.5	10.25	7.5	9.75	4
QCL170	Storeroom	5	6	192	15.5	12.5	10.25	7.5	9.75	4
QCL171	Storeroom SFIC	5	6	192	15.5	12.5	10.25	7.5	9.75	4
	GRADE 2 CYLINDRICAL LOCKS						1	1		
QCL220	Dummy	1.2	12	432	14	11.75	7.5	6.75	3.75	3.25
QCL230	Passage	4	6	192	15.5	12.5	10.25	7.5	9.75	4
QCL235	Communicating	4	6	192	15.5	12.5	10.25	7.5	9.75	4
QCL240	Privacy	4.75	6	192	15.5	12.5	10.25	7.5	9.75	4
QCL250	Entry	4.5	6	192	15.5	12.5	10.25	7.5	9.75	4
QCL251	Entry SFIC	4.5	6	192	15.5	12.5	10.25	7.5	9.75	4
QCL260	Classroom	4.5	6	192	15.5	12.5	10.25	7.5	9.75	4
QCL261	Classroom SFIC	4.5	6	192	15.5	12.5	10.25	7.5	9.75	4
QCL270	Storeroom	4.5	6	192	15.5	12.5	10.25	7.5	9.75	4
QCL271	Storeroom SFIC	4.5	6	192	15.5	12.5	10.25	7.5	9.75	4
	RADE 2 INTERCONNECT LOCKS			100		10.05	10.10			
QCI230	Single Locking	5.5	6	192	15.5	12.25	10.63	9.63	7.5	4
QCI231	Single Locking SFIC	5.5	6	192	15.5	12.25	10.63	9.63	7.5	4
QCI250	Double Locking	5.5	6	192	15.5	12.25	10.63	9.63	7.5	4
QCI251	Double Locking SFIC	5.5	6	192	15.5	12.25	10.63	9.63	7.5	4
	GRADE 2 TUBULAR LOCKS	12	12	433	12 75	12.5	7	6	2.75	2.25
QTL220	Dummy	1.2	12	432	13.75	12.5	7	6	3.75	3.25
QTL230	Passage	2.3	10	320	17	13.25	8.75	8	6	3.25
QTL235	Communicating	2.5 2.8	10 10	320 320	17 17	13.25 13.25	8.75 8.75	8	6	3.25 3.25
QTL240 QTL250	Privacy Entry	2.8	10	320	17	13.25	8.75	8	6	3.25
QTL250	Entry SFIC	2.8	10	320	17	13.25	8.75	8	6	3.25
QTL260	Classroom	2.8	10	320	17	13.25	8.75	8	6	3.25
QTL260	Classroom SFIC	2.8	10	320	17	13.25	8.75	8	6	3.25
QTL201	Storeroom	2.8	10	320	17	13.25	8.75	8	6	3.25
QTL270	Storeroom SFIC	2.8	10	320	17	13.25	8.75	8	6	3.25
	GRADE 1 DEADBOLTS	2.0	10	520	17	15.25	0.75	0	0	5.25
QDB100 SERIES - V	Single Cylinder	2.5	12	384	15.75	13.5	6.5	3	4	5
QDB180	Single Cylinder SFIC	2.5	12	384	15.75	13.5	6.5	3	4	5
QDB181	Double Cylinder	2.3	12	384	15.75	13.5	6.5	3	4	5
QDB182	Double Cylinder SFIC	2.8	12	384	15.75	13.5	6.5	3	4	5
QDB185	Classroom	2.5	12	384	15.75	13.5	6.5	3	4	5
QDB180	Classroom SFIC	2.5	12	384	15.75	13.5	6.5	3	4	5
200101		2.5	14	JU-1	1.1.1	1.5.5	0.5		г – I	,

5	asurements					Case Box			Unit Box	
Product	Function	Unit Weight	Case Qty	Pallet Qty	Length	Width	Height	Length	Width	Height
QDB200 SERIES - G	RADE 2 DEADBOLTS									
QDB280	Single Cylinder	2.3	12	384	15.75	13.5	6.5	3	4	5
QDB281	Single Cylinder SFIC	2.3	12	384	15.75	13.5	6.5	3	4	5
QDB282	Double Cylinder	2.7	12	384	15.75	13.5	6.5	3	4	5
QDB283	Double Cylinder SFIC	2.7	12	384	15.75	13.5	6.5	3	4	5
QDB284	Inside Turnbolt	2	12	384	15.75	13.5	6.5	3	4	5
QDB285	Indicator	1.27	12	384	15.75	13.5	6.5	3	4	5
QDB286	Classroom	2.3	12	384	15.75	13.5	6.5	3	4	5
QDB287	Classroom SFIC	2.3	12	384	15.75	13.5	6.5	3	4	5
QDB288	Key Control	2.25	12	384	15.75	13.5	6.5	3	4	5
QED100 SERIES - G	RADE 1 HEAVY DUTY EXIT DEVICES & TRIMS									
QED111 36"	Rim Hex Dogging	11.7	1	40	36	10.25	5	36	10.25	5
QED112 36"	Rim Cylinder Dogging	11.7	1	40	36	10.25	5	36	10.25	5
QED113 36"	Rim Fire Rated	11.5	1	40	36	10.25	5	36	10.25	5
QED114 36"7'	Surface Vertical Rod - Hex Dogging	14.7	1	40	36	10.25	5	36	10.25	5
QED114 36" 8'	Surface Vertical Rod - Hex Dogging	14.9	1	40	48	10.25	5	48	10.25	5
QED115 36"7'	Surface Vertical Rod - Cylinder Dogging	14.7	1	40	36	10.25	5	36	10.25	5
QED115 36" 8'	Surface Vertical Rod - Cylinder Dogging	14.9	1	40	48	10.25	5	48	10.25	5
QED116 36"7'	Surface Vertical Rod - Fire Rated	14.5	1	40	36	10.25	5	36	10.25	5
QED116 36" 8'	Surface Vertical Rod - Fire Rated	14.7	1	40	48	10.25	5	48	10.25	5
QED117 36"7'	SVR - Less Bottom Rod - Hex Dogging	14.2	1	40	36	10.25	5	36	10.25	5
QED117 36" 8'	SVR - Less Bottom Rod - Hex Dogging	14.4	1	40	48	10.25	5	48	10.25	5
QED118 36"7'	SVR - Less Bottom Rod - Cylinder Dogging	14.2	1	40	36	10.25	5	36	10.25	5
QED118 36" 8'	SVR - Less Bottom Rod - Cylinder Dogging	14.4	1	40	48	10.25	5	48	10.25	5
QED119 36"7'	SVR - Less Bottom Rod - Fire Rated	14.7	1	40	36	10.25	5	36	10.25	5
QED119 36" 8'	SVR - Less Bottom Rod - Fire Rated	14.9	1	40	48	10.25	5	48	10.25	5
QED124 36"7'	Concealed Vertical Rod - Hex Dogging	14.7	1	40	36	10.25	5	36	10.25	5
QED124 36" 8'	Concealed Vertical Rod - Hex Dogging	14.9	1	40	48	10.25	5	48	10.25	5
QED125 36"7'	Concealed Vertical Rod - Cylinder Dogging	14.7	1	40	36	10.25	5	36	10.25	5
QED125 36" 8'	Concealed Vertical Rod - Cylinder Dogging	14.9	1	40	48	10.25	5	48	10.25	5
QED126 36"7'	Concealed Vertical Rod - Fire Rated	14.5	1	40	36	10.25	5	36	10.25	5
QED126 36" 8'	Concealed Vertical Rod - Fire Rated	14.7	1	40	48	10.25	5	48	10.25	5
QED127 36"7'	CVR - Less Bottom Rod - Hex Dogging	14.2	1	40	36	10.25	5	36	10.25	5
QED127 36"8'	CVR - Less Bottom Rod - Hex Dogging	14.4	1	40	48	10.25	5	48	10.25	5
QED128 36"7'	CVR - Less Bottom Rod - Cylinder Dogging	14.2	1	40	36	10.25	5	36	10.25	5
QED128 36" 8'	CVR - Less Bottom Rod - Cylinder Dogging	14.4	1	40	48	10.25	5	48	10.25	5
QED129 36"7'	CVR - Less Bottom Rod - Fire Rated	14.7	1	40	36	10.25	5	36	10.25	5
QED129 36" 8'	CVR - Less Bottom Rod - Fire Rated	14.9	1	40	48	10.25	5	48	10.25	5
QED111 48"	Rim Hex Dogging	11.9	1	40	48	10.25	5	48	10.25	5
QED112 48"	Rim Cylinder Dogging	11.9	1	40	48	10.25	5	48	10.25	5
QED113 48"	Rim Fire Rated	11.7	1	40	48	10.25	5	48	10.25	5
QED114 48"7'	Surface Vertical Rod - Hex Dogging	14.9	1	40	48	10.25	5	48	10.25	5
QED114 48" 8'	Surface Vertical Rod - Hex Dogging	15.1	1	40	48	10.25	5	48	10.25	5
QED115 48"7'	Surface Vertical Rod - Cylinder Dogging	14.9	1	40	48	10.25	5	48	10.25	5
QED115 48" 8'	Surface Vertical Rod - Cylinder Dogging	15.1	1	40	48	10.25	5	48	10.25	5

	a measurements				Case Box	(Unit Box	(
Product	Function	Unit Weight	Case Qty	Pallet Qty	Length	Width	Height	Length	Width	Height
QED116 48"7'	Surface Vertical Rod - Fire Rated	14.7	1	40	48	10.25	5	48	10.25	5
QED116 48" 8'	Surface Vertical Rod - Fire Rated	14.9	1	40	48	10.25	5	48	10.25	5
QED117 48"7'	SVR - Less Bottom Rod - Hex Dogging	14.4	1	40	48	10.25	5	48	10.25	5
QED117 48"8'	SVR - Less Bottom Rod - Hex Dogging	14.6	1	40	48	10.25	5	48	10.25	5
QED118 48"7'	SVR - Less Bottom Rod - Cylinder Dogging	14.4	1	40	48	10.25	5	48	10.25	5
QED118 48" 8'	SVR - Less Bottom Rod - Cylinder Dogging	14.6	1	40	48	10.25	5	48	10.25	5
QED119 48"7'	SVR - Less Bottom Rod - Fire Rated	14.9	1	40	48	10.25	5	48	10.25	5
QED119 48" 8'	SVR - Less Bottom Rod - Fire Rated	15.1	1	40	48	10.25	5	48	10.25	5
QED124 48"7'	Concealed Vertical Rod - Hex Dogging	14.9	1	40	48	10.25	5	48	10.25	5
QED124 48" 8'	Concealed Vertical Rod - Hex Dogging	15.1	1	40	48	10.25	5	48	10.25	5
QED125 48"7'	Concealed Vertical Rod - Cylinder Dogging	14.9	1	40	48	10.25	5	48	10.25	5
QED125 48" 8'	Concealed Vertical Rod - Cylinder Dogging	15.1	1	40	48	10.25	5	48	10.25	5
QED126 48"7'	Concealed Vertical Rod - Fire Rated	14.7	1	40	48	10.25	5	48	10.25	5
QED126 48" 8'	Concealed Vertical Rod - Fire Rated	14.9	1	40	48	10.25	5	48	10.25	5
QED127 48"7'	CVR - Less Bottom Rod - Hex Dogging	14.4	1	40	48	10.25	5	48	10.25	5
QED127 48"8'	CVR - Less Bottom Rod - Hex Dogging	14.6	1	40	48	10.25	5	48	10.25	5
QED128 48"7'	CVR - Less Bottom Rod - Cylinder Dogging	14.4	1	40	48	10.25	5	48	10.25	5
QED128 48" 8'	CVR - Less Bottom Rod - Cylinder Dogging	14.4	1	40	48	10.25	5	48	10.25	5
QED129 48"7'	CVR - Less Bottom Rod - Fire Rated	14.9	1	40	48	10.25	5	48	10.25	5
QED129 48" 8'	CVR - Less Bottom Rod - Fire Rated	15.1	1	40	48	10.25	5	48	10.25	5
QET100 Series - He	eavy Duty Escutcheon Exit Trim						1			
QET120	Dummy Escutcheon Lever	2.2	6	288	16.81	14.25	9.13	8.27	5.34	3.34
QET125	Dummy Escutcheon Pull	1.9	6	162	14.9	10.35	8.7	14.37	3.15	3.86
QET130	Passage Escutcheon Lever	2.2	6	288	16.81	14.25	9.13	8.27	5.34	3.34
QET160	Keyed Escutcheon Lever (Classroom)	2.9	6	288	16.81	14.25	9.13	8.27	5.34	3.34
QET165	Thumbpiece Escutcheon Pull	3.1	6	162	14.9	10.35	8.7	14.37	3.15	3.86
QET167	Thumbpiece Dummy Escutcheon Pull	1.9	6	162	14.9	10.35	8.7	14.37	3.15	3.86
QET170	Night Latch Escutcheon Lever (Storeroom)	2.8	6	288	16.81	14.25	9.13	8.27	5.34	3.34
QET175	Night Latch Pull (Storeroom)	1.9	6	162	14.9	10.35	8.7	14.37	3.15	3.86
QET190	Flat/Blank Escutcheon Plate	1.4	6	162	14.9	10.35	8.7	14.37	3.15	3.86
	RADE 1 STANDARD DUTY EXIT DEVICES & TRIMS	1	r	1	r	r	I	T	ſ	
QED311 36"	Rim Hex Dogging	6.2	4	48	36.5	16	8.2	36.5	7.25	3.75
QED312 36"	Rim Cylinder Dogging	6.2	4	48	36.5	16	8.2	36.5	7.25	3.75
QED313 36"	Rim Fire Rated	6	4	48	36.5	16	8.2	36.5	7.25	3.75
QED314 36"7'	Surface Vertical Rod - Hex Dogging	8.2	4	48	36.5	16	8.2	36.5	7.25	3.75
QED314 36" 8'	Surface Vertical Rod - Hex Dogging	8.4	4	48	36.5	16	8.2	36.5	7.25	3.75
QED315 36"7'	Surface Vertical Rod - Cylinder Dogging	8.2	4	48	36.5	16	8.2	36.5	7.25	3.75
QED315 36" 8'	Surface Vertical Rod - Cylinder Dogging	8.4	4	48	36.5	16	8.2	36.5	7.25	3.75
QED316 36" 7'	Surface Vertical Rod - Fire Rated	8	4	48	36.5	16	8.2	36.5	7.25	3.75
QED316 36" 8'	Surface Vertical Rod - Fire Rated	8.2	4	48	36.5	16	8.2	36.5	7.25	3.75
QED317 36"7'	SVR - Less Bottom Rod - Hex Dogging	8	4	48	36.5	16	8.2	36.5	7.25	3.75
QED317 36"8'	SVR - Less Bottom Rod - Hex Dogging	8.2	4	48	36.5	16	8.2	36.5	7.25	3.75
QED318 36"7'	SVR - Less Bottom Rod - Cylinder Dogging	8	4	48	36.5	16	8.2	36.5	7.25	3.75
QED318 36" 8'	SVR - Less Bottom Rod - Cylinder Dogging	8.2	4	48	36.5	16	8.2	36.5	7.25	3.75
QED319 36"7'	SVR - Less Bottom Rod - Fire Rated	8.2	4	48	36.5	16	8.2	36.5	7.25	3.75

						Case Box			Unit Box	
Product	Function	Unit Weight	Case Qty	Pallet Qty	Length	Width	Height	Length	Width	Height
QED319 36" 8'	SVR - Less Bottom Rod - Fire Rated	8.4	4	48	36.5	16	8.2	36.5	7.25	3.75
QED311 48"	Rim Hex Dogging	6.4	4	48	48.5	16	8.2	48.5	7.25	3.75
QED312 48"	Rim Cylinder Dogging	6.4	4	48	48.5	16	8.2	48.5	7.25	3.75
QED313 48"	Rim Fire Rated	6.2	4	48	48.5	16	8.2	48.5	7.25	3.75
QED314 48"7'	Surface Vertical Rod - Hex Dogging	8.4	4	48	48.5	16	8.2	48.5	7.25	3.75
QED314 48" 8'	Surface Vertical Rod - Hex Dogging	8.6	4	48	48.5	16	8.2	48.5	7.25	3.75
QED315 48"7'	Surface Vertical Rod - Cylinder Dogging	8.4	4	48	48.5	16	8.2	48.5	7.25	3.75
QED315 48"8'	Surface Vertical Rod - Cylinder Dogging	8.6	4	48	48.5	16	8.2	48.5	7.25	3.75
QED316 48"7'	Surface Vertical Rod - Fire Rated	8.2	4	48	48.5	16	8.2	48.5	7.25	3.75
QED316 48" 8'	Surface Vertical Rod - Fire Rated	8.4	4	48	48.5	16	8.2	48.5	7.25	3.75
QED317 48"7'	SVR - Less Bottom Rod - Hex Dogging	8.2	4	48	48.5	16	8.2	48.5	7.25	3.75
QED317 48" 8'	SVR - Less Bottom Rod - Hex Dogging	8.4	4	48	48.5	16	8.2	48.5	7.25	3.75
QED318 48"7'	SVR - Less Bottom Rod - Cylinder Dogging	8.2	4	48	48.5	16	8.2	48.5	7.25	3.75
QED318 48" 8'	SVR - Less Bottom Rod - Cylinder Dogging	8.4	4	48	48.5	16	8.2	48.5	7.25	3.75
QED319 48" 7'	SVR - Less Bottom Rod - Fire Rated	8.4	4	48	48.5	16	8.2	48.5	7.25	3.75
QED319 48" 8'	SVR - Less Bottom Rod - Fire Rated	8.6	4	48	48.5	16	8.2	48.5	7.25	3.75
QET300 Series - St	tandard Duty Escutcheon Exit Trim									
QET320	Dummy Escutcheon Lever	2.25	12	324	16.81	14.25	9.13	8.27	5.34	3.34
QET325	Dummy Escutcheon Pull	1.9	6	162	14.9	10.35	8.7	14.37	3.15	3.86
QET330	Passage Escutcheon Lever	2.8	12	324	16.81	14.25	9.13	8.27	5.34	3.34
QET360	Keyed Escutcheon Lever (Classroom)	2.8	12	324	16.81	14.25	9.13	8.27	5.34	3.34
QET365	Thumbpiece Escutcheon Pull	3.1	6	162	14.9	10.35	8.7	14.37	3.15	3.86
QET367	Thumbpiece Dummy Escutcheon Pull	1.9	6	162	14.9	10.35	8.7	14.37	3.15	3.86
QET370	Night Latch Escutcheon Lever (Storeroom)	2.8	12	324	16.81	14.25	9.13	8.27	5.34	3.34
QET375	Night Latch Pull (Storeroom)	1.9	6	162	14.9	10.35	8.7	14.37	3.15	3.86
QET377	Gull Wing Trim (Storeroom)	1.7	12	324	16.81	14.25	9.13	8.27	5.34	3.34
QET390	Flat/Blank Escutcheon Plate	1.4	6	162	14.9	10.35	8.7	14.37	3.15	3.86
	tandard Duty Round Rose Trim			1		1		1	1	
QRT320	Dummy Round Rose	2.07	12	432	14	11.75	7.5	7.5	6.75	3.75
QRT330	Passage Round Rose	2.07	12	432	14	11.75	7.5	7.5	6.75	3.75
QRT360	Entry Round Rose (Classroom)	2.8	12	432	14	11.75	7.5	7.5	6.75	3.75
QRT361	Entry Round Rose SFIC (Classroom)	2.8	12	432	14	11.75	7.5	7.5	6.75	3.75
QRT370	Night Latch Round Rose (Storeroom)	2.8	12	432	14	11.75	7.5	7.5	6.75	3.75
QRT371	Night Latch Round Rose SFIC (Storeroom)	2.8	12	432	14	11.75	7.5	7.5	6.75	3.75
DOOR CLOSERS										
			Extra D	utv						
QDC111	Tri-pack	12.3	3	126	14.25	16.5	6	14.25	5.5	6
QDC112	Tri-pack with Hold Open	13.3	1	138	14.25	5.5	7	14.25	5.5	7
QDC113	Extra Duty Arm with Compression Stop	14	1	138	14.25	5.5	7	14.25	5.5	7
QDC114	Extra Duty Arm with Hold Open and Compression Stop	14	1	115	14.25	5.5	8	14.25	5.5	8
QDC115	Extra Duty Arm	13.6	1	138	14.25	5.5	7	14.25	5.5	7
QDC115 QDC116	Extra Duty Arm with Hold Open	13.8	1	138	14.25	5.5	7	14.25	5.5	7
202110		15.0	Heavy D		11.23		,	11.23		. ,
QDC211	Tri-pack	6.6	6	180	14.25	15.75	7.5	13.5	4.875	3.25
QDC211	Tri-pack with Hold Open	8	6	180	14.25	15.75	7.5	13.5	4.875	3.25
	i .	8.5	3							
QDC213	Heavy Duty Arm with Compression Stop	ŏ.5	3	216	14.25	15.75	7.5	13.375	7.875	3.25
QDC214	Heavy Duty Arm with Hold Open and Compression Stop	8.7	3	216	14.25	15.75	7.5	13.375	7.875	3.25
	1	1	Standard	1	((1		
QDC311	Tri-pack	6.3	6	180	14.25	15.75	7.5	13.5	4.875	3.25
QDC312	Tri-pack with Hold Open	7.7	6	180	14.25	15.75	7.5	13.5	4.875	3.25
QDC313	Heavy Duty Arm with Compression Stop	8.2	3	216	14.25	15.75	7.5	13.375	7.875	3.25
000014	Heavy Duty Arm with Hold Open and	8.4	3	216	14.25	15.75	7.5	13.375	7.875	3.25
QDC314	Compression Stop									

Quoting & Ordering

QUOTING: Price quotations are based on one (1) shipment to one (1) location, and are valid as identified in the quote but in no case longer than one year from the date of the quote. All exceptions will be evaluated on an individual basis.

All quotation requests will be provided by the dormakaba Canada Inc. ("dormakaba Canada") Representative where the project is located.

QUOTING PROCESS AND PROCEDURES: The following information is necessary to secure a price quotation from dormakaba Canada.

- Distributor Name
- Bid DateArchitects Name, Phone Number,
- Distributor Location
- Distributor Contact Name
 & Phone Number
- Distributor e-mail contact
- Project Name Project Location
- Number and Location • Competitive Influence / Specification

• Specification Writer Name, Phone

List of materials to be quoted

and Architects Location

Every attempt will be made by dormakaba Canada to provide the price quotation in a timely manner. Upon completion, you will receive a copy of the quotation which will also include a valid quotation number. Once the project is secured, a copy of the quotation must accompany your purchase order and be forwarded to dormakaba Canada Customer Service Department in Indianapolis for processing.

NON-STANDARD PRODUCT REQUEST: Please contact your dormakaba Canada Representative to complete a Non-Standard Product Request Form. All requests should be submitted to the following email address:

Email: BAS-Canadaorders.ca@dormakaba.com

Upon receipt of a special order request, dormakaba Canada will review the configuration and determine if dormakaba Canada is capable of making the special order product and will provide a response to the customer. If dormakaba Canada is able to make the special order product, dormakaba Canada will provide a specific sku/configuration to the customer for the special order product. This sku/configuration must be identified on all Purchase Orders. In addition, the Purchase Order must be marked as a "Special Order".

ORDERING: The following information is required for dormakaba Canada to successfully process any order:

- Itemized Purchase Order (PO)
- dormakaba Canada Approved Quote

Please send all orders to BAS-Canadaorders.ca@dormakaba.com or by fax to 888-267-5141

NOTE: for detailed information on how to place an order for dormakaba Canada products as well as BEST masterkey services please see the detailed section regarding "Best Ordering".

ADD ON ORDERS FOR QUOTED PROJECTS: To place an add-on order from a quoted project the Distributor must include the original quote, PO number and/or dormakaba Canada's original order number. Add-On orders will be accepted for a period one (1) year from the original order date. Add-On orders received that are outside of the aforementioned period will be forwarded to the dormakaba Canada Representative for re-quote.

STOCKING ORDERS: All orders for stock replenishment should be marked as "Stock" and indicate a "Ship To" address that coincides with the stocking Distributor warehouse location.

INCOMPLETE ORDER PROCESS: All orders are screened upon receipt for complete information. If an order is received incomplete, dormakaba Canada Customer Service will make one (1) attempt to contact a Distributor directly for the missing requirements. If the information is not made available to dormakaba Canada at that time the order will be referred to the local dormakaba Canada Representative for resolution. All incomplete orders will be cancelled if not resolved after fourteen (14) calendar days.

PRICE DISCREPANCY PROCESS: All entered orders are reviewed by dormakaba Canada Customer Service for accuracy and pricing consistency between the Distributor and dormakaba Canada. Any order determined by dormakaba Canada, in its sole and absolute discretion, to have a value greater than the Total Price shown on the Distributor purchase order will be held by dormakaba Canada for a Price Discrepancy. dormakaba Canada quotes are also reviewed to ensure that they are complete, approved, and match the PO. Due to pricing sensitivity, all price discrepancies must be resolved exclusively by your dormakaba Canada Representative.

ORDER CANCELLATION/CHANGES: All requests for Order Cancellations and Changes (Quantity, Shipping, Finish, Function, etc) should be sent directly to dormakaba Canada Customer Service. Requests via phone will be accepted, but must be accompanied by a written request. Factory Order Number, PO Number, Account Info, and Detailed Changes must be clearly indicated. Change requests can be submitted via the following methods:

Email: BAS-Canadaorders.ca@dormakaba.com Fax: 1-888-267-5141

All order cancellations or changes will be subject to a cancellation fee as defined in dormakaba Canada's Terms and Conditions of Sale.

PRODUCTION SCHEDULING AND "DO NOT SHIP BEFORE"

REQUESTS: All orders are scheduled for production and shipping based on current production lead times and availability. Scheduling is completed only when an order is released from both credit and pricing review.

Exceptions to this policy are made only when the PO is clearly marked: "Do Not Ship Before" followed by the date. (Required Date, Expected Date, etc. do not apply) These orders will be scheduled to ship on or after the date listed.

Changes to "Do Not Ship Before" dates are required in writing and should be sent to: BAS-Canadaorders.ca@dormakaba.com.

Be advised orders not clearly marked with a "Do Not Ship Before" designation will be payable within normal terms from the actual shipment date.

EXPEDITE REQUESTS:

• Expedite requests will be reviewed and accommodated by Stanley based on production lead times and availability.

See the then current dormakaba Canada Quick Ship Program for details.

WHOLESALE PURCHASE:

Distributors are also free to utilize dormakaba Canada's Authorized Wholesalers to purchase product. dormakaba Canada does not make any guarantee of availability or pricing for purchases from an Authorized Wholesaler and the discounts afforded to Distributor by dormakaba Canada shall not apply to purchases from an Authorized Wholesaler. The terms and conditions and price of product shall be as mutually agreed between Distributor and Wholesaler.

RETURNED AUTHORIZATION (RA)

RA REQUESTS: A Return Authorization Form ("RA") must be utilized to return defective products still under warranty or products deemed repairable by dormakaba Canada Inc. ("dormakaba Canada"). All products returned to dormakaba Canada must have a correct Return Authorization (RA) number applied to the outside of the shipping carton. All products must be returned within sixty (60) calendar days of RA issue date. This process can take up to seven (7) days after product is received at dormakaba Canada's factory. If a defective product presents a security risk, an advance replacement may be requested.

RA PROCESS: Requests for warranty related returns can be initiated by submitting an email to

BAS-Canadaorders.ca@dormakaba.com.

The RA Request Form must be completed entirely to process an RA. The following information will be needed:

- End User Name
 Sales Order Number
 - Juies order Null
- Account Number
- Item NumberItem Quantity
- Contact NamePhone Number
- Description of the Problem
- Purchaser Order Number
- 1. Upon review and approval of the submitted RA request, a claim number is logged and provided back to the requestor by a dormakaba Canada Team member.
- 2. Once a claim number is issued, this number should be noted on all references and communications regarding the applicable situation to ensure a claim is easily identified.
- 3. Defective product should be returned to the address below. The shipment must be marked with the approved RA claim number to ensure prompt processing and attention. All shipping charges prepaid by customer.

dormakaba Canada Inc. Attn: Returns Department 65 Struck Court Cambridge, Ontario N1R 8L2

- When material is received at dormakaba Canada's factory, dormakaba Canada will assess and determine the nature of the defect.
- 5. Defective goods are replaced upon dormakaba Canada's determination.
- 6. Credit for material and freight is issued only if deemed appropriate by dormakaba Canada. If approved, credit is initiated and a credit memo is mailed to the Distributor within fifteen (15) business days.

PURCHASE ORDERS:

A Purchase Order (PO) will be required if the Product is:

- 1. Defective and not under warranty, or
- 2. An advance replacement is required without verification of whether the product is defective and under warranty.

Please send Purchase Orders to the following:

- Preferred Method Email:
 - BAS-Canadaorders.ca@dormakaba.com
- Fax: 1-888-267-5141

RETURNED AUTHORIZATION (RA) NON-WARRANTY

RA POLICY: A Return Authorization Form ("RA") must be utilized to return products that are not defective and otherwise in a resalable condition. Only goods with an invoice date of less than one (1) year will be considered for a non-warranty related return. All materials returned to dormakaba Canada Inc. ("dormakaba Canada") for any reason (other than warranty), must have a correct RA number applied to the outside of the shipping carton. A thirty percent (30%) re-stocking charge (of the purchase price) will be applied to the Distributor's account for orders returned, including orders that were placed by customer in error. Transportation charges of returned goods must be prepaid by the Distributor. All goods must be returned within sixty (60) calendar days of RA issue date. All goods must be returned in original packaging and be in resalable condition. Product not returned in saleable condition is subject to disposal by dormakaba Canada with no credit issued. Commercial Hardware items that are special made to order items will not be returned under any circumstances.

RA PROCESS: Requests for non-warranty related returns can be initiated by submitting an email to **BAS-Canadaorders.ca@dormakaba.com**.

The RA Request Form must be completed entirely to process an RA. The following information will be needed:

- Company Name
 Account Number
- Sales Order NumberItem Number

• Description of the Problem

Item Quantity

- Contact Name
- Phone Number
- Purchaser Order Number
- 1. Upon review and approval of the submitted RA request, a claim number is logged and provided back to the requestor by a dormakaba Canada Team member.
- 2. Once a claim number is issued, this number should be noted on all references and communications concerning said RA.
- 3. Product should be returned to the address below. The shipment must be marked with the approved RA claim number to ensure prompt processing and attention. All shipping charges prepaid by customer.

dormakaba Canada Inc. Attn: Returns Department 65 Struck Court Cambridge, Ontario N1R 8L2

- 4. The RA will be processed once material is received at dormakaba Canada's factory provided it is received in its original packaging and is in saleable condition.
- 5. Credit is issued to the Distributor account and a credit memo is mailed to the Distributor.

FULFILLMENT ISSUES

Any quality issues (missing parts, wrong parts, handing, finish, etc) should be submitted electronically to: BAS-Canadaorders.ca@dormakaba.com or your Local Stanley Representative.

Please reference your original Purchase Order (PO) Number, Factory Order Number, Distributor Account, Contact Information (E-mail/Fax), and include a detailed description of the issue.

1) ITEMS MISSING FROM A SHIPMENT: If you have signed your shipment short, Stanley Customer Service will promptly issue a No Charge replacement order for the missing products.

If the shipment was not signed short but after review, Stanley Customer Service determines (based on shipping weights, packing lists, etc) that the order was indeed shipped short, a No Charge replacement will be issued.

If Stanley Customer Service cannot verify a shipping error, an advance replacement order will be entered, charged, and expedited to the Distributor. The quality issue will be forwarded to the Return Authorization Credit Group for resolution.

If it is determined that the item was omitted from the order due to a Stanley order entry error, a change order will be entered and expedited for the missing products.

Please see Stanley's price book for further detail.

2) WRONG ITEMS RECEIVED (parts, handing, function, finish, etc):

Advanced replacements will be issued for any wrong items received. Such orders will becharged based on pricing/ discounts from the original order. The issue will be forwarded to Stanley's Return Authorization Credit Group for resolution.

Any quality issue that is determined to be either a Stanley order entry and/or manufacturing error will have an advanced replacement order entered and will be expedited. An RA will be issued to return the incorrect products. No re-stock fee will apply for Stanley order entry and/or manufacturing errors.

Stanley Security Solutions Canada Corp. • www.stanleysecuritysolutions.com

STASTIAENLEY

Notes	

Notes	

Notes	



1.877.780.2378 stanleyhardwarefordoors.com

CANADA PL68CH • 1/21 © 2021 dormakaba Holding. All rights reserved. © 2021 Stanley Black & Decker, Inc. STANLEY® and the STANLEY® Notched Rectangle logo are registered trademarks of Stanley Black & Decker Inc. or one of its affiliates, and are used under license



dormakaba.com