

STANLEY

Simply Innovative. Simply STANLEY.

than 170 years. level of craftsmanship and dependability for more teahgid adt diw suomynonys amen YALLEY adt innovative, high-quality products that have made of today's buildings. STANLEY continues to deliver worldwide name for hardware on the openings business practice, STANLEY has become a trusted global marketplace well before it was an accepted to growth and an emphasis on branding in the With a long-standing history, a fearless commitment

YEANATS Afiw yebot gnorts sbriefs. around the world. That vision choice among professionals that would become the first innovation and integrity—one customer service, product company with unsurpassed was to create a hardware Frederick T. Stanley's vision An Enduring Legacy **STANLEY:**

YAJNATS

trust STANLEY than any other brand. wonder that more customers and professionals on si fi , ¿səmif beəl fead s'yrsubni ənf fo əno bns With superior design, uncompromised materials

like EasyPass™ and stylized rose options door hardware equipped with unique features • Grade 2 Tubular Locksets: Mixed-use facility and a variety of finishes to fit your application Cores and Keys: Available in many keyways maintenance-free operation and high-quality materials for long-lasting, Hinges: Constructed with durable bearings your door hardware solution features and finishes that complement • Grade 1 Exit Devices: Available with in a variety of architectural finishes surface and concealed closers available Grade 1 Closers: Full line of non-handed interconnected and mortise **Grade 1 Locks:** Cylindrical, tubular, deadbolt,

PRODUCTS FOR EVERY TYPE OF OPENING

is certain to give you what you need—right when products from a single location, the STANLEY brand industry-best lead times and the ability to ship you need at a price you can afford. Plus, with devices, hinges and door closers deliver quality keys and cores, standard and narrow stile exit complete security solution. Our mechanical locks, of products designed to work together as part of a innovation, STANLEY offers an all-inclusive portfolio Backed by a rich heritage of expertise and A COMPLETE DOOR OPENING SOLUTION



commercial buildings, such as offices, retail outlets and assisted living facilities. from mixed-use developments with retail shops and multifamily housing, to other STANLEY products are designed to fit a variety of commercial applications,



STANLEY



Trusted Experts. Proven Reliability.

© 2016 Stanley Security Solutions, Inc.

All rights reserved.

Phone 855-365-2407

AZU 0254 NI , ZIJO9ANAIDNI

CORPORATE HEADQUARTERS
6161 EAST 75TH STREET

STANLEY

stanleyhardwarefordoors.com

ST-0288 Rev 12/05/2016

Customers trust STANLEY's history of proven performance and expertise. We never compromise on materials or craftsmanship, so we stand by the reliability and long-term durability of STANLEY Commercial Hardware products with limited lifetime mechanical warranties, as well as finish and electrical warranties you won't find on comparable products.

INNOVATION AT YOUR FINGERTIPS STANLEY Commercial Hardware drives innovation to make leading-edge security more accessible, easier to install and simpler to maintain. We've engineered breakthroughs that make our products easy to configure and install with non-handed, field-reversible and fieldsizeable options, easy-to-follow instructions and unique packaging designed to reduce installation time.

INDUSTRY-LEADING AVAILABILITY STANLEY Commercial Hardware offers one of

the industry's best lead times, with most products available to ship same day or next day. You can rely on STANLEY Commercial Hardware for in-stock,

STANLEY Commercial Hardware proudly represents the high standards of the name your customers know and trust.

Commercial Hardware Locks

Our locks are engineered for long-lasting performance. STANLEY Commercial Hardware Grade 1 and Grade 2 locks—cylindrical, tubular, deadbolt, interconnect, and mortise—easily exceed industry standards for strength, durability, and tamper-resistance. Available in a variety of styles and finishes, our mechanical locks—with interchangeable cores and options for electrified functions—are easy to customize and configure in the field

QCL100 Series QTL200 Series



LOCK SERIES TYPES

OCI200 Series

- QCL100 and QCL200 Series: Heavy-duty and standard-duty cylindrical locks built to have an
- exceptionally reliable performance life QTL200 Series: Standard-duty tubular locks that make installation and retrofitting simpler
- QDB100 and QDB200 Series: Heavy-duty and standard-duty deadbolts with solid forged
- housing for added strength and performance life QCI200 Series: Standard-duty interconnect locks with single motion egress for easy emergency exit
- QMS/QME100 Series: Heavy-duty mortise locks with standard security features at a better value

QMS/QME100 Series

Door Closers

Commercial Hardware

Designed for maximum flexibility and optimal operational performance, STANLEY Commercial Hardware door closers significantly exceed ANSI Grade 1 standards, are fully field-adjustable and can be used in a wide range of applications and climate conditions.

We designed and engineered the STANLEY Commercial Hardware QDC100 Series with ultimate durability and versatility in mind. Built to provide the strength and versatility institutional and industrial markets demand, the QDC100 delivers lasting security for even the most rigorous applications.

- ANSI/BHMA Grade 1 certified
- Cast iron construction
- Customization with retrofit-compatible features and an array of options



Commercial Hardware Exit Devices

With uncompromised materials and craftsmanship, our exit devices offer premium aesthetics and functionality. Performing well above ANSI Grade 1 certification requirements, STANLEY Commercial Hardware exit devices provide security you can rely on.

NARROW STILE EXIT DEVICES Our narrow stile exit devices combine premium

building codes and security plans require. • ANSI/BHMA 156.3 Grade 1 and ADA certified • Rim, surface vertical rod and concealed vertical

design features with the durability and reliability

- rod with fire-rated options
- Superior engineering for smooth and reliable
- Customizable and field-sizeable for quick and simple installation

QED200 Series



Grade 1 Heavy-Duty Narrow Stile Exit Device



STANLEY premium door closers offer a wide range of door control solutions that exceed today's growing demand of architectural opening requirements.

- Special R-14 silicon aluminum alloy construction Non-handed surface and concealed closers for every
- type of opening • Available in a variety of architectural finishes
- Full hydraulic checking and adjustable spring power Forged arms and high-impact cover
- The STANLEY D-4550 Series is our best performing heavy-duty closer
 - Non-handed cylinder body

for institutional applications.

- R-14 silicon aluminum alloy construction for
- Available in a variety of standard and heavy-duty arm configurations to accommodate a broader range of application requirements



D-3550 Series

The D-3550 Series is STANLEY'S most versatile door closer.

provides dependable performance

• Reduced body profile provides ease of installation Automotive grade R-14 silicon alloy construction

D-1610 Series

The D-1610 Series is a slim line closer for standard aluminum storefront applications.

- Forged steel-constructed pinion and piston for reliable performance
- Non-handed cylinder body with cast aluminum construction

STANLEY.

Cores and Keys:

Strong Performance



Grade 1 Closer Features

There are several arm and secure cover types designed to fit a variety of applications. Additionally, with an automotive grade aluminum construction and a wide range of spring power adjustments, STANLEY closers are durable and reliable for every type of application.

- **Arm Types:** Regular, top jamb, parallel, track and heavy-duty
- **Cover Options:** Metal—brass or stainless (D-4550 only) and plastic



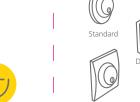
STANLEY.

STANLEY's new Grade 2 mechanical levers—with unique innovations like EasyPass™ and stylized rose options—are perfect for virtually every type of light commercial or mixed-use interior opening, including offices, student housing,

hotels, healthcare facilities, military

barracks and more. • **Security:** Durable, Grade 2 mechanical locks

- **Style:** Available with stylized rose options
- and popular finishes for all locksets and deadbolts
- **Ease:** EasyPass[™] lever rotation for easy operation is not only more convenient, but has greater durability

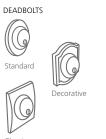


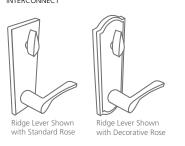






Suite with other STANLEY products for a consistent look.







A door's safe and reliable operation depends on the smooth performance of the hinge system, particularly in high-traffic areas. All STANLEY hinges conform to ANSI/BHMA standards to get the job done in any application.

Hinges:

- Full-mortise, half-mortise, half-surface and full-surface options
- Wide range of sizes and finishes for any door or frame application
- Package comes with fasteners and cardboard shims for quick installation • Constructed with durable bearings and high-quality

materials for long-lasting, maintenance-free operation



These hinges support the vertical load of the door, as the pin bearing on the inside of the hinge knuckles supports the lateral load of the door. These ball bearing hinges meet ANSI standards and are approved for use on fire-rated doors.

CB SERIES These concealed bearing hinges are ideal for medium to heavy weight doors in high-usage applications. They are constructed with the patented LifeSpan® bearing

and exceed ANSI/BHMA Grade 1 performance standards.

These non-handed, plain bearing hinges are used on internal or external doors without door closers. They are available in full mortise, half mortise and half surface.

Security, value and flexibility. We designed STANLEY Commercial

Hardware keying systems for compatibility with products from a variety of manufacturers.

• More keyways: Up to 26 different keyways available More standard finishes: Satin Brass, Oil-rubbed Bronze, Satin Chrome



find keys and cores that fit your application. And with a variety of standard finishes and quality materials that make our products long-lasting and more

secure, you'll not only enjoy a great value—but also

more peace of mind. With more options, short lead times, simple installation and reliable performance, STANLEY Commercial Hardware cores and keys deliver the durable security you expect from the name more Americans trust for security products.

Core and Key Options

SMALL FORMAT INTERCHANGEABLE CORES 7CS

- Brass body with zinc face in 3 finishes • 6- and 7-pin configurations
- Uncombinated only; blank core face
- 26 available keyways
 - Brass body with zinc face in 3 finishes • 6- and 7-pin configurations
- Available combinated; multiple master key levels BF-BEST "F" keyway

6EQ

- Brass body with zinc face in 3 finishes
- 5- and 6-pin configurations; 4 core types Available combinated or zero bitted;
- construction keying available 6 available keyways

KEYS 7AS

Solid brass

6AQ

- Uncut; stamped "Duplication Prohibited" on front
- 6- and 7-pin configurations • 26 available keyways

- 7 available keyways
- Key serialization or do not duplicate (DND) • 6- and 7-pin configurations 6 key types

With 26 keyways available for

Complete line of 26 keyways

All brass keys

new construction or retrofit, plus the

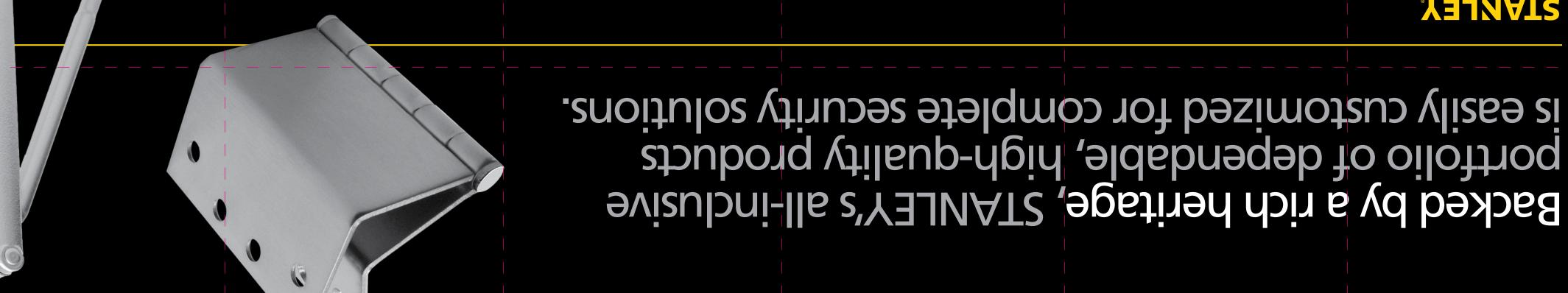
• Keys stamped "duplication prohibited"

craftsmanship you expect from the STANLEY name,

our keyways offer greater security for your facility.



Backed by a rich heritage, STANLEY's all-inclusive



QDB100 Series

Double Cylinder (SFIC shown)

Single Cylinder


YAJNATS

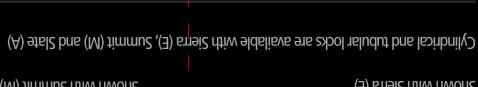


(M) timmus Atiw nwods

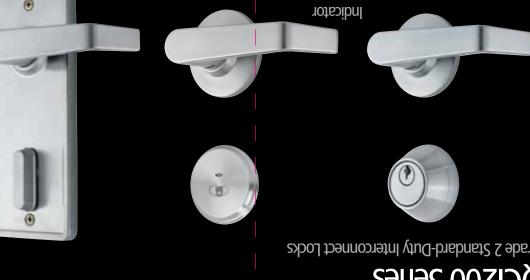
erade 2 Standard-Duty Cylindrical Locks


QCL200 Series












(A) stal2 htiw nwod2

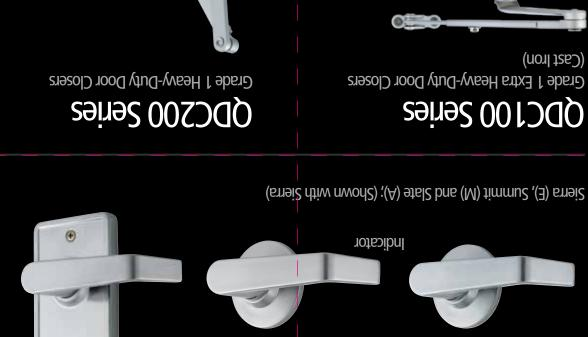
Carade 2 Standard-Duty Inbular Locks

QTL200 Series

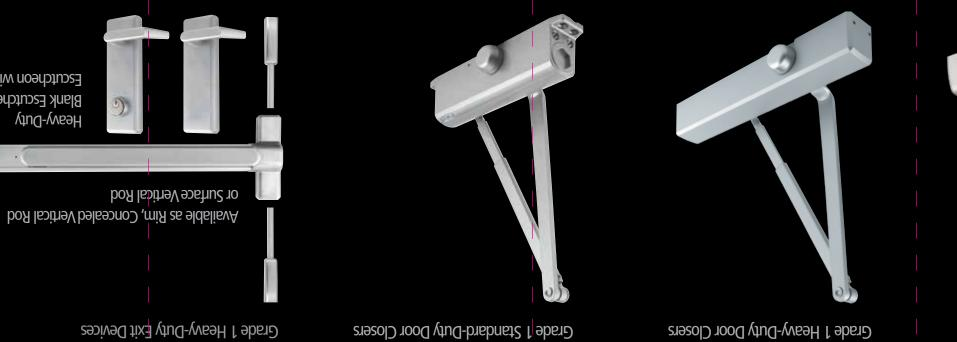














Grade 1 Standard-Duty Exit Device

GED300 Series

SZZ

YAS (KEY)

eeg





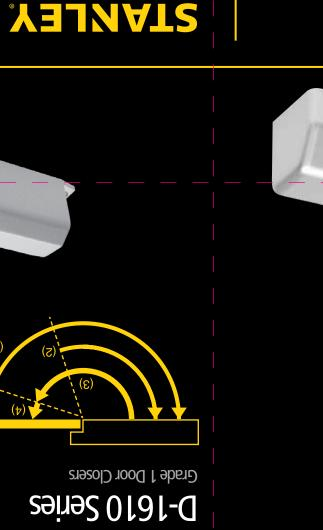




Escutcheon with Cylinder

Blank Escutcheon

Heavy-Duty



QED100 Series







Standard or Heavy Weight



for any purpose, without the express written permission of the authors.

© 2016 Stanley Security Solutions, Inc. All rights reserved.

Decorative Rose

Echo Lever with

No part of this document may be reproduced or transmitted in any form or by any means, electronic or mechanical,

(Slingle Locking (SFIC also available)

Standard Rose Echo Lever with



Grade 2 Standard-Duty

QGD200 Series

Plate (Available with or without cylinder)

zetely tely & eminT

Escutcheon

Escutcheon with Cylinder

PAQ (KEY)

JIRS bns brabnets

Keys & Cores

Blank Escutcheon

Heavy-Duty

or Surface Vertical Rod

QED200 Series

Double Cylinder (S_FIC also available)


ODB200 Series


Available as Rim, Concealed Vertical Rod

Grade 1 Heavy-Duty Narrow Stile Exit Devices



QGT200 Series







Standard or Heavy Weight

Grade 1 Door Closers

(Cast Iron)

D-4550 Series

YAJNATS

Available with Ridge (R), Echo (C) and Tempo (T) levers. Choose Standard (customary), Decorative (DC) or Classic (CL) roses. Certain lever/rose combinations are not available.